

ELEVATION: 840.27'(NAVD88)

#### TREE TABLE

TAG #	SPECIES	SIZE	ON-SITE/OFF-SITE	CONDITION
355 *	MAPLE	30"	OFF	GOOD
356 *	MAPLE	26"	OFF	GOOD
357 *	BOX ELDER	20"	ON	POOR
358	BASSWOOD	10" (2 TRUNKS)	ON	GOOD
359 *	SUGAR MAPLE	22"	OFF	GOOD
360	AILANTHUS	14"	ON	GOOD
361	AILANTHUS	20"	ON	GOOD
362	COTTONWOOD	10"	ON	GOOD
363	AILANTHUS	14" (3 TRUNKS)	ON	GOOD
364	BOX ELDER	9"	ON	GOOD
365	AILANTHUS	10"	ON	GOOD
366	WHITE MULBERRY	8" (2 TRUNKS)	ON	GOOD
367	WHITE MULBERRY	8"	ON	GOOD
368	AILANTHUS	8"	ON	GOOD
369	AILANTHUS	11"	ON	GOOD
370	WHITE MULBERRY	14"	ON	GOOD
371	AILANTHUS	14" (2 TRUNKS)	ON	GOOD
372	WHITE MULBERRY	12"	ON	GOOD
373	NORWAY MAPLE	20"	ON	GOOD
374	WHITE MULBERRY	18"	ON	GOOD
375	MAPLE	9"	ON	GOOD
376	NORWAY MAPLE	24"	ON	<b>BELOW AVERAGE</b>
377	WHITE MULBERRY	14" (2 TRUNKS)	ON	GOOD
378 *	SUGAR MAPLE	24"	ON	GOOD
379	ELM	9"	ON	GOOD
380	MAPLE	9"	ON	GOOD
381	MAPLE	10" (2 TRUNKS)	ON	GOOD
382 *	ELM	30"	OFF	GOOD
383	COTTONWOOD	8"	ON	GOOD
384	WHITE MULBERRY	18"	ON	GOOD
385	WHITE MULBERRY	16"	ON	GOOD
386	WHITE MULBERRY	12" (2 TRUNKS)	ON	GOOD
387	MAPLE	10"	ON	GOOD
388	ΟΑΚ	12"	OFF	GOOD
389 *	MAPLE	24"	OFF	GOOD
390	NORWAY MAPLE	20"	OFF	GOOD

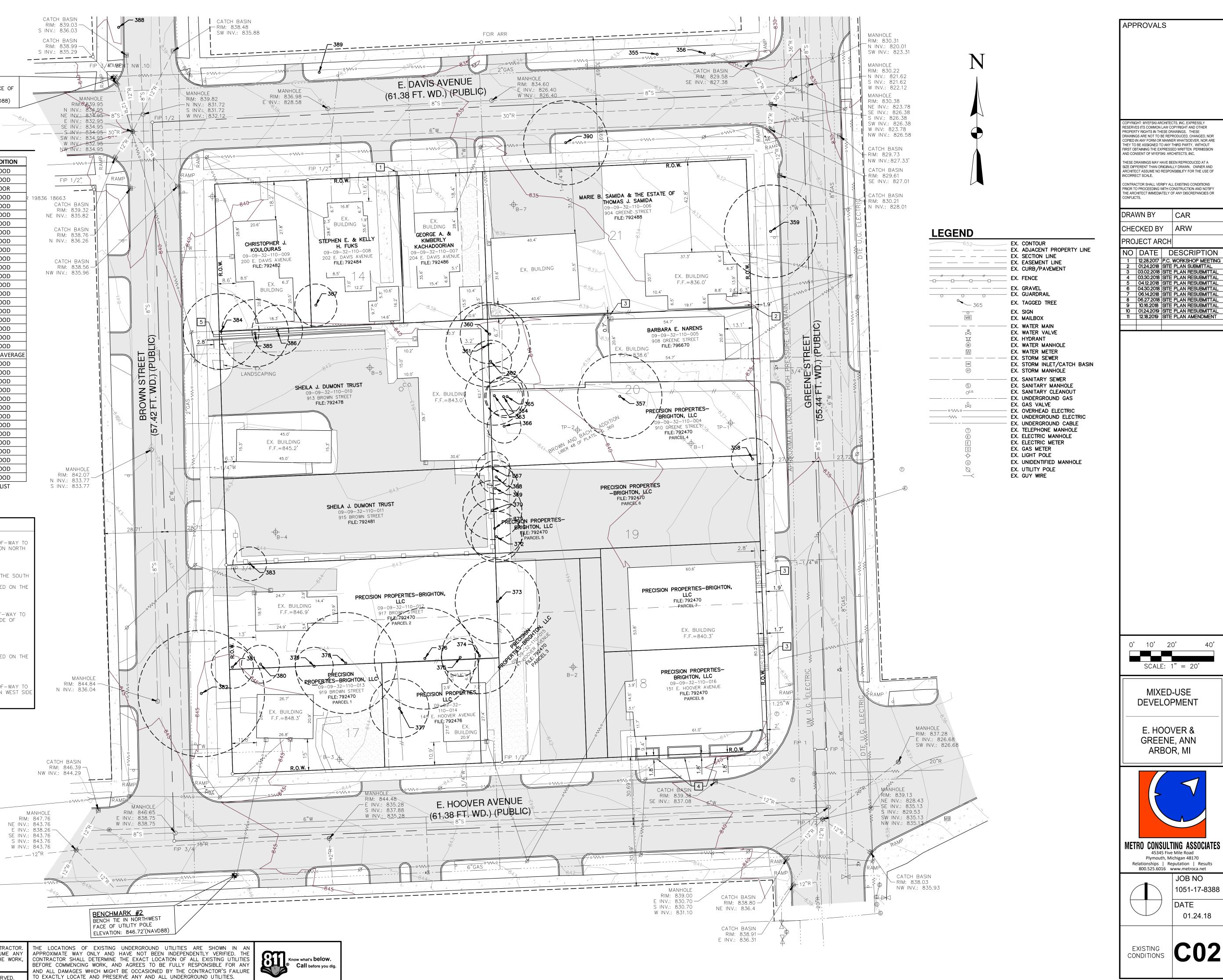
\* INDICATES LANDMARK TREE PER CITY OF ANN ARBOR LANDMARK TREE LIST DATED MARCH 15, 2004.

#### ENCROACHMENTS:

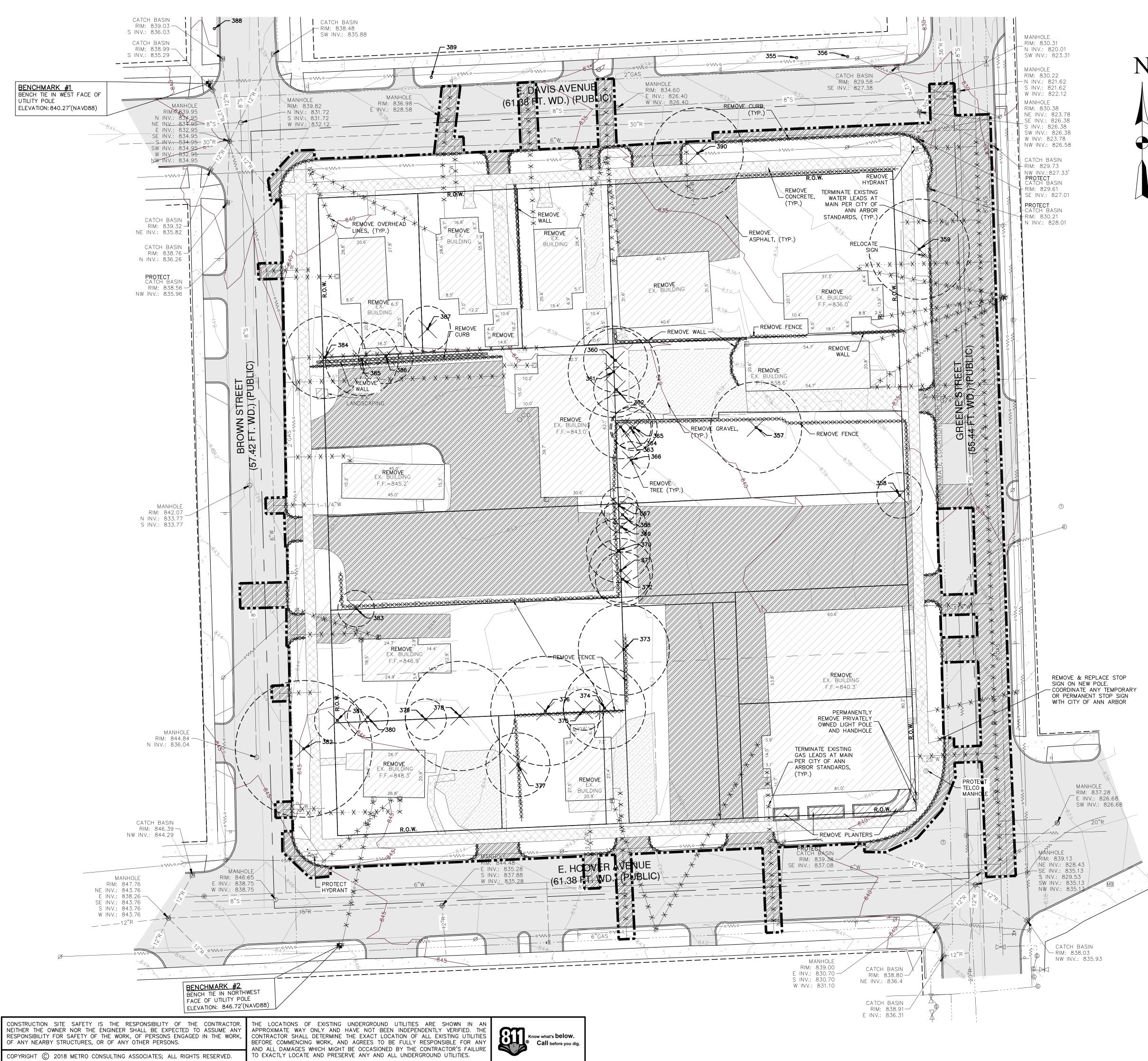
- CONCRETE CURB WALL ENCROACHES ONTO THE ROAD RIGHT-OF-WAY TO THE NORTH TO THE MAXIMUM EXTENT OF 1.8 FEET, LOCATED ON NORTH SIDE OF SUBJECT PROPERTY
- CONCRETE WALL ENCROACHES ONTO THE ADJOINING LAND TO THE SOUTH TO THE MAXIMUM EXTENT OF 0.4 FEET AND ONTO THE ROAD 2 RIGHT-OF-WAY TO THE MAXIMUM EXTENT OF 1.9 FEET, LOCATED ON THE EAST SIDE OF THE SUBJECT PROPERTY
- COVERED ENTRY STAIRS ENCROACH ONTO THE ROAD RIGHT-OF-WAY TO 3 THE MAXIMUM EXTENT OF 1.9 FEET, LOCATED ON THE EAST SIDE OF SUBJECT PROPERTY.
- 4 CONCRETE LANDSCAPE PLANTERS ENCROACH ONTO THE ROAD RIGHT-OF-WAY TO THE MAXIMUM EXTENT OF 1.8 FEET, LOCATED ON THE SOUTH SIDE OF SUBJECT PROPERTY.
- CONCRETE CURB WALL ENCROACHES ONTO THE ROAD RIGHT-OF-WAY TO 5 THE WEST TO THE MAXIMUM EXTENT OF 2.8 FEET, LOCATED ON WEST SID OF SUBJECT PROPERTY

### BENCHMARKS

BM #1: BENCH TIE IN WEST FACE OF UTILITY POLE ELEVATION: 840.27' (NAVD88) BM #2: BENCH TIE IN NORTHWEST FACE OF UTILÏTY POLE ELEVATION: 846.72' (NAVD88)



40'



#### APPROVALS LEGEND EX. CONTOUR EX. ADJACENT PROPERTY LINE - EX. SECTION LINE - EX. EASEMENT LINE \_\_\_\_\_ EX. CURB/PAVEMENT EX. FENCE EX. GRAVEL \_\_\_\_\_ EX. GUARDRAIL EX. TAGGED TREE 365 EX. SIGN EX. MAILBOX RIGHT: MYEFSKI ARCHITECTS, INC. EXPRESSI EX. WATER MAIN RESERVES ITS COMMON LAW COPYRIGHT AND OTHER PROPERTY RIGHTS IN THESE DRAWINGS. THESE DRAWINGS ARE NOT TO BE REPRODUCED, CHANGED, NOR EX. WATER VALVE EX. HYDRANT OPIED IN ANY FORM OR MANNER WHATSOEVER, NOR ARE EX. WATER MANHOLE THEY TO BE ASSIGNED TO ANY THIRD PARTY. WITHOUT FIRST OBTAINING THE EXPRESSED WRITTEN PERMISSION EX. WATER METER AND CONSENT OF MYEFSKI ARCHITECTS, INC. EX. STORM SEWER THESE DRAWINGS MAY HAVE BEEN REPRODUCED AT A EX. STORM INLET/CATCH BASIN SIZE DIFFERENT THAN ORIGINALLY DRAWN. OWNER AND ARCHITECT ASSUME NO RESPONSIBILITY FOR THE USE OF EX. STORM MANHOLE NCORRECT SCALE. EX. SANITARY SEWER EX. SANITARY MANHOLE CONTRACTOR SHALL VERIFY ALL EXISTING CONDITIONS PRIOR TO PROCEEDING WITH CONSTRUCTION AND NOTIFY EX. SANITARY CLEANOUT THE ARCHITECT IMMEDIATELY OF ANY DISCREPANCIES OR EX. UNDERGROUND GAS CONFLICTS. EX. GAS VALVE EX. OVERHEAD ELECTRIC DRAWN BY CAR EX. UNDERGROUND ELECTRIC EX. UNDERGROUND CABLE EX. TELEPHONE MANHOLE CHECKED BY ARW EX. ELECTRIC MANHOLE EX. ELECTRIC METER PROJECT ARCH EX. GAS METER NO | DATE | DESCRIPTION EX. LIGHT POLE 12.28.2017 P.C. WORKSHOP MEETING EX. UNIDENTIFIED MANHOLE 1 12.20.201/ 1 ... WORKSTOT MEETIN 2 01.24.2018 SITE PLAN SUBMITTAL 3 03.02.2018 SITE PLAN RESUBMITTAL 4 03.30.2018 SITE PLAN RESUBMITTAL EX. UTILITY POLE EX. GUY WIRE -XXXXXXXXXXXX DEMO CURB/FENCE/WALL 04.12.2018 SITE PLAN RESUBMITTA 04.30.2018 SITE PLAN RESUBMITTA · DEMO UTILITY X X X X X X 6 04.30.2016 SITE PLAN RESUBMITTA 7 06.14.2018 SITE PLAN RESUBMITTA 8 06.27.2018 SITE PLAN RESUBMITTA 9 10.16.2018 SITE PLAN RESUBMITTA DEMO ASPHALT DEMO CONCRETE 10 01.24.2019 SITE PLAN RESUBMITTAL 11 12.18.2019 SITE PLAN AMENDMENT DEMO GRAVEL DEMO LANDSCAPING DEMO BUILDING DEMO EXISTING TREE - 357 CRITICAL ROOT ZONE **DEMOLITION NOTES:** 1. THE CONTRACTOR SHALL BE RESPONSIBLE TO DEMOLISH OR RELOCATE ANY SITE FEATURES AS ACCORDING TO PLAN AND AS APPROPRIATE TO FACILITATE THE CONSTRUCTION OF THE PROPOSED IMPROVEMENTS. 2. PRIOR TO DEMOLITION CONTRACTOR SHALL COORDINATE WITH THE RESPECTIVE UTILITY OWNER. 3. CONTRACTOR SHALL CONTACT MISS DIG MINIMUM OF 3 WORKING DAYS PRIOR TO THE START OF WORK. 4. SOIL EROSION AND SEDIMENTATION CONTROL MEASURES SHALL BE IN PLACE PRIOR TO THE START OF DEMOLITION. 5. ALL DEMOLITION MATERIALS SHALL BE PROPERLY REMOVED FROM THE SITE AND DISPOSED OF IN A LEGALLY DESIGNATED DISPOSAL AREA. PERMITS AND FEES FOR DISPOSAL OF DEMOLITION MATERIAL SHALL BE OBTAINED AND PAID FOR BY THE CONTRACTOR.

- 6. SANITARY SEWER LEADS TO BE LOCATED BY THE CONTRACTOR AND CUT/CAPPED/REMOVED AS PER CITY OF ANN ARBOR STANDARDS.
- 7. REMOVAL AND REPLACEMENT OF REGULATORY SIGNS SHALL BE COORDINATED WITH THE CITY'S PUBLIC WORKS DEPARTMENT AT THE DEVELOPER'S EXPENSE.

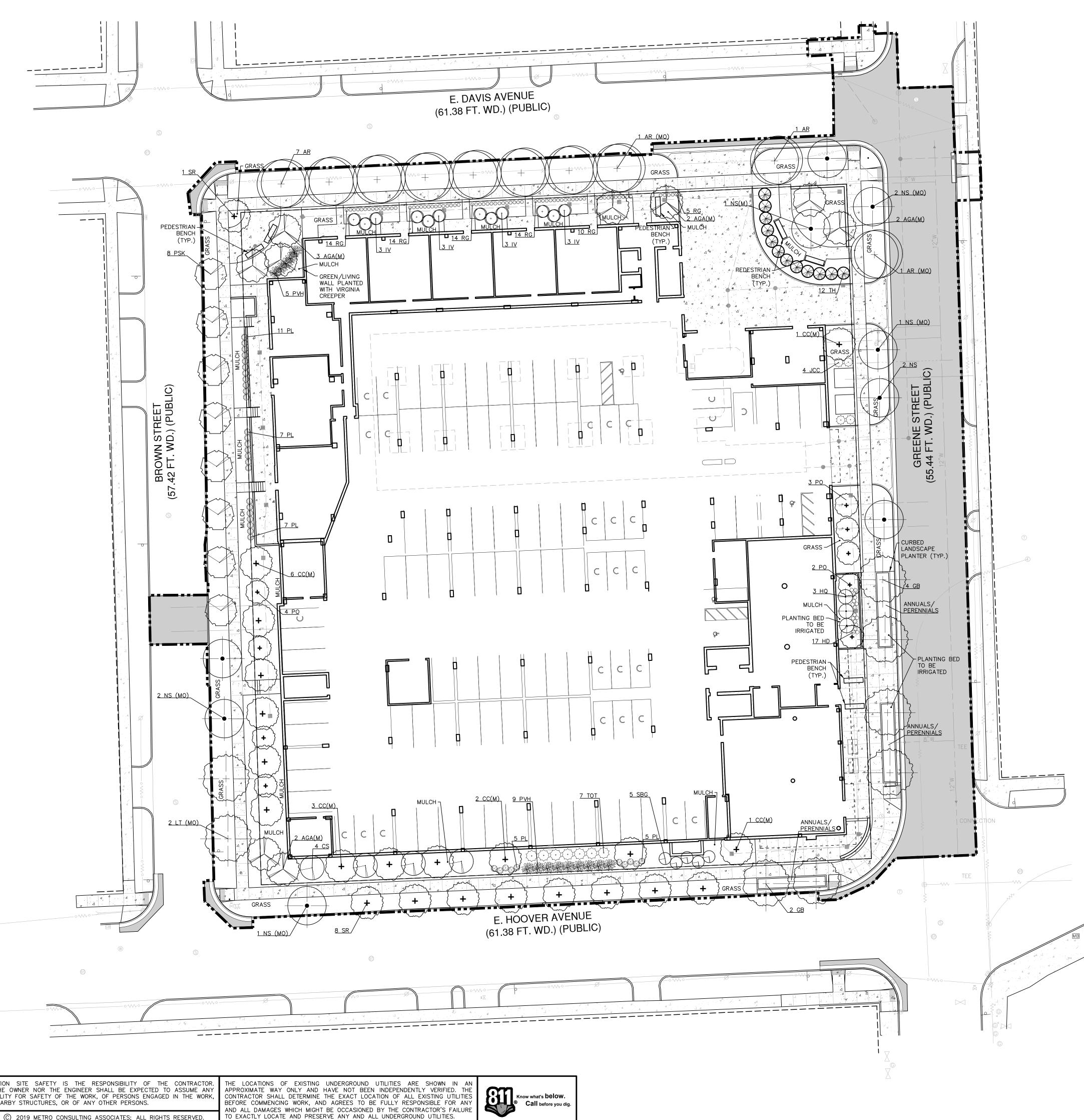
# **EXISTING TREE LIST**

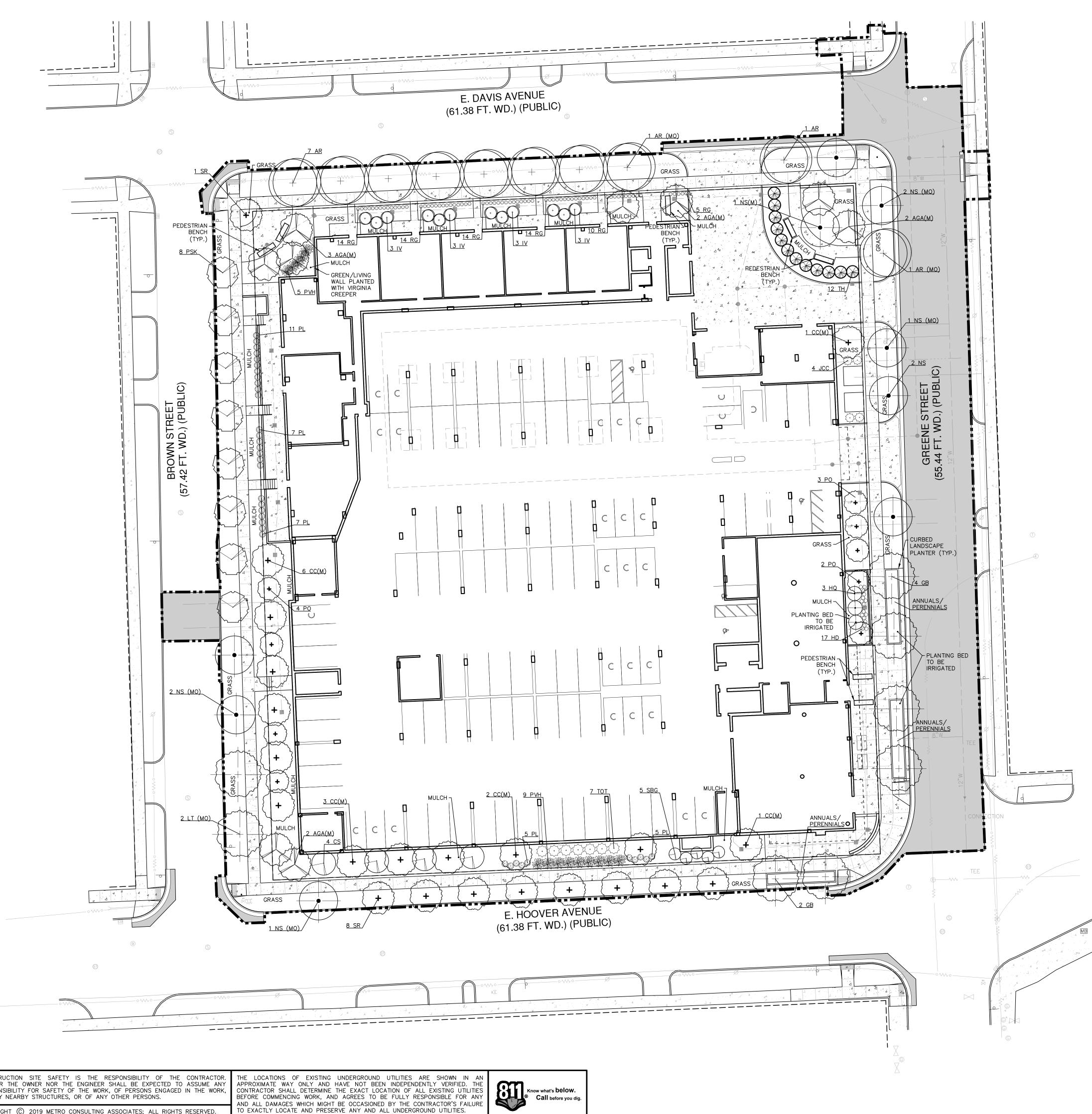
377         WHITE MULBERRY         14" (2 TRUNKS)         ON         GOOD           378 *         SUGAR MAPLE         24"         ON         GOOD							
356*         MAPLE         26"         OFF         GOOD           357*         BOX ELDER         20"         ON         POOR           358         BASSWOOD         10" (2 TRUNKS)         ON         GOOD           359*         SUGAR MAPLE         22"         OFF         GOOD           360         AILANTHUS         14"         ON         GOOD           361         AILANTHUS         14"         ON         GOOD           362         COTTONWOOD         10"         ON         GOOD           363         AILANTHUS         14" (3 TRUNKS)         ON         GOOD           364         BOX ELDER         9"         ON         GOOD           365         AILANTHUS         10"         ON         GOOD           366         WHITE MULBERRY         8" (2 TRUNKS)         ON         GOOD           367         WHITE MULBERRY         8"         ON         GOOD           368         AILANTHUS         11"         ON         GOOD           369         AILANTHUS         11"         ON         GOOD           370         WHITE MULBERRY         14" (2 TRUNKS)         ON         GOOD           371	TAG #	SPECIES	SIZE	ON-SITE/OFF-SITE	CONDITION		
357*         BOX ELDER         20"         ON         POOR           358         BASSWOOD         10" (2 TRUNKS)         ON         GOOD           359*         SUGAR MAPLE         22"         OFF         GOOD           360         AILANTHUS         14"         ON         GOOD           361         AILANTHUS         14"         ON         GOOD           362         COTTONWOOD         10"         ON         GOOD           363         AILANTHUS         14" (3 TRUNKS)         ON         GOOD           364         BOX ELDER         9"         ON         GOOD           365         AILANTHUS         10"         ON         GOOD           364         BOX ELDER         9"         ON         GOOD           365         AILANTHUS         10"         ON         GOOD           366         WHITE MULBERRY         8" (2 TRUNKS)         ON         GOOD           367         WHITE MULBERRY         8"         ON         GOOD           368         AILANTHUS         11"         ON         GOOD           369         AILANTHUS         11"         ON         GOOD           370         WHITE MU	355 *	MAPLE	30"	OFF	GOOD		
358         BASSWOOD         10" (2 TRUNKS)         ON         GOOD           359 *         SUGAR MAPLE         22"         OFF         GOOD           360         AILANTHUS         14"         ON         GOOD           361         AILANTHUS         20"         ON         GOOD           362         COTTONWOOD         10"         ON         GOOD           363         AILANTHUS         14" (3 TRUNKS)         ON         GOOD           364         BOX ELDER         9"         ON         GOOD           365         AILANTHUS         10"         ON         GOOD           366         WHITE MULBERRY         8" (2 TRUNKS)         ON         GOOD           366         WHITE MULBERRY         8"         ON         GOOD           367         WHITE MULBERRY         8"         ON         GOOD           368         AILANTHUS         11"         ON         GOOD           369         AILANTHUS         11"         ON         GOOD           370         WHITE MULBERRY         14" (2 TRUNKS)         ON         GOOD           371         AILANTHUS         14" (2 TRUNKS)         ON         GOOD           <	356 *	MAPLE	26"	OFF	GOOD		
359*         SUGAR MAPLE         22"         OFF         GOOD           360         AILANTHUS         14"         ON         GOOD           361         AILANTHUS         20"         ON         GOOD           362         COTTONWOOD         10"         ON         GOOD           363         AILANTHUS         14" (3 TRUNKS)         ON         GOOD           364         BOX ELDER         9"         ON         GOOD           365         AILANTHUS         14" (2 TRUNKS)         ON         GOOD           366         WHITE MULBERRY         8" (2 TRUNKS)         ON         GOOD           366         WHITE MULBERRY         8"         ON         GOOD           367         WHITE MULBERRY         8"         ON         GOOD           368         AILANTHUS         11"         ON         GOOD           369         AILANTHUS         11"         ON         GOOD           370         WHITE MULBERRY         14" (2 TRUNKS)         ON         GOOD           371         AILANTHUS         14" (2 TRUNKS)         ON         GOOD           371         AILANTHUS         14" (2 TRUNKS)         ON         GOOD <tr< td=""><td><del>357 *</del></td><td>BOX ELDER</td><td>20"</td><td>ON</td><td>POOR</td></tr<>	<del>357 *</del>	BOX ELDER	20"	ON	POOR		
360         AILANTHUS         14"         ON         GOOD           361         AILANTHUS         20"         ON         GOOD           362         COTTONWOOD         10"         ON         GOOD           363         AILANTHUS         14" (3 TRUNKS)         ON         GOOD           364         BOX ELDER         9"         ON         GOOD           365         AILANTHUS         14" (2 TRUNKS)         ON         GOOD           366         WHITE MULBERRY         8" (2 TRUNKS)         ON         GOOD           366         WHITE MULBERRY         8" (2 TRUNKS)         ON         GOOD           367         WHITE MULBERRY         8"         ON         GOOD           368         AILANTHUS         8"         ON         GOOD           369         AILANTHUS         11"         ON         GOOD           370         WHITE MULBERRY         14" (2 TRUNKS)         ON         GOOD           371         AILANTHUS         14" (2 TRUNKS)         ON         GOOD           372         WHITE MULBERRY         12"         ON         GOOD           373         NORWAY MAPLE         20"         ON         GOOD		BASSWOOD	10" (2 TRUNKS)	ON	GOOD		
361         AILANTHUS         20"         ON         GOOD           362         COTTONWOOD         10"         ON         GOOD           363         AILANTHUS         14" (3 TRUNKS)         ON         GOOD           364         BOX ELDER         9"         ON         GOOD           365         AILANTHUS         14" (3 TRUNKS)         ON         GOOD           364         BOX ELDER         9"         ON         GOOD           365         AILANTHUS         10"         ON         GOOD           366         WHITE MULBERRY         8" (2 TRUNKS)         ON         GOOD           367         WHITE MULBERRY         8"         ON         GOOD           368         AILANTHUS         8"         ON         GOOD           369         AILANTHUS         11"         ON         GOOD           370         WHITE MULBERRY         14" (2 TRUNKS)         ON         GOOD           371         AILANTHUS         14" (2 TRUNKS)         ON         GOOD           372         WHITE MULBERRY         12"         ON         GOOD           373         NORWAY MAPLE         20"         ON         GOOD <td< td=""><td><del>359 *</del></td><td>SUGAR MAPLE</td><td>22"</td><td>OFF</td><td>GOOD</td></td<>	<del>359 *</del>	SUGAR MAPLE	22"	OFF	GOOD		
362         COTTONWOOD         10"         ON         GOOD           363         AILANTHUS         14" (3 TRUNKS)         ON         GOOD           364         BOX ELDER         9"         ON         GOOD           365         AILANTHUS         10"         ON         GOOD           366         WHITE MULBERRY         8" (2 TRUNKS)         ON         GOOD           366         WHITE MULBERRY         8" (2 TRUNKS)         ON         GOOD           367         WHITE MULBERRY         8"         ON         GOOD           368         AILANTHUS         8"         ON         GOOD           369         AILANTHUS         11"         ON         GOOD           369         AILANTHUS         11"         ON         GOOD           370         WHITE MULBERRY         14"         ON         GOOD           371         AILANTHUS         14" (2 TRUNKS)         ON         GOOD           372         WHITE MULBERRY         12"         ON         GOOD           373         NORWAY MAPLE         20"         ON         GOOD           374         WHITE MULBERRY         18"         ON         GOOD		AILANTHUS	14"	ON	GOOD		
363         AILANTHUS         14" (3 TRUNKS)         ON         GOOD           364         BOX ELDER         9"         ON         GOOD           365         AILANTHUS         10"         ON         GOOD           366         WHITE MULBERRY         8" (2 TRUNKS)         ON         GOOD           367         WHITE MULBERRY         8"         ON         GOOD           368         AILANTHUS         8"         ON         GOOD           369         AILANTHUS         11"         ON         GOOD           370         WHITE MULBERRY         14" (2 TRUNKS)         ON         GOOD           371         AILANTHUS         11"         ON         GOOD           371         AILANTHUS         14" (2 TRUNKS)         ON         GOOD           371         AILANTHUS         14" (2 TRUNKS)         ON         GOOD           371         AILANTHUS         14" (2 TRUNKS)         ON         GOOD           373         NORWAY MAPLE         20"         ON         GOOD           374         WHITE MULBERRY         18"         ON         GOOD           375         MAPLE         9"         ON         GOOD		AILANTHUS	20"	ON	GOOD		
364         BOX ELDER         9"         ON         GOOD           365         AILANTHUS         10"         ON         GOOD           366         WHITE MULBERRY         8" (2 TRUNKS)         ON         GOOD           367         WHITE MULBERRY         8" (2 TRUNKS)         ON         GOOD           368         AILANTHUS         8"         ON         GOOD           369         AILANTHUS         8"         ON         GOOD           369         AILANTHUS         11"         ON         GOOD           370         WHITE MULBERRY         14"         ON         GOOD           371         AILANTHUS         14" (2 TRUNKS)         ON         GOOD           372         WHITE MULBERRY         14" (2 TRUNKS)         ON         GOOD           373         NORWAY MAPLE         20"         ON         GOOD           374         WHITE MULBERRY         18"         ON         GOOD           375         MAPLE         9"         ON         GOOD           376         NORWAY MAPLE         24"         ON         BELOW AVERAGE           377         WHITE MULBERRY         14" (2 TRUNKS)         ON         GOOD	<del>- 362</del>	COTTONWOOD	10"	ON	GOOD		
365         AILANTHUS         10"         ON         GOOD           366         WHITE MULBERRY         8" (2 TRUNKS)         ON         GOOD           367         WHITE MULBERRY         8" (2 TRUNKS)         ON         GOOD           368         AILANTHUS         8"         ON         GOOD           369         AILANTHUS         11"         ON         GOOD           370         WHITE MULBERRY         14"         ON         GOOD           371         AILANTHUS         11"         ON         GOOD           371         AILANTHUS         14" (2 TRUNKS)         ON         GOOD           371         AILANTHUS         14" (2 TRUNKS)         ON         GOOD           372         WHITE MULBERRY         12"         ON         GOOD           373         NORWAY MAPLE         20"         ON         GOOD           374         WHITE MULBERRY         18"         ON         GOOD           375         MAPLE         9"         ON         GOOD           376         NORWAY MAPLE         24"         ON         BELOW AVERAGE           377         WHITE MULBERRY         14" (2 TRUNKS)         ON         GOOD	<del>- 363</del> -	AILANTHUS	14" (3 TRUNKS)	ON	GOOD		
366         WHITE MULBERRY         8" (2 TRUNKS)         ON         GOOD           367         WHITE MULBERRY         8"         ON         GOOD           368         AILANTHUS         8"         ON         GOOD           369         AILANTHUS         11"         ON         GOOD           370         WHITE MULBERRY         14"         ON         GOOD           371         AILANTHUS         14"         ON         GOOD           371         AILANTHUS         14" (2 TRUNKS)         ON         GOOD           371         AILANTHUS         14" (2 TRUNKS)         ON         GOOD           371         AILANTHUS         14" (2 TRUNKS)         ON         GOOD           372         WHITE MULBERRY         12"         ON         GOOD           373         NORWAY MAPLE         20"         ON         GOOD           374         WHITE MULBERRY         18"         ON         GOOD           375         MAPLE         9"         ON         GOOD           376         NORWAY MAPLE         24"         ON         BELOW AVERAGE           377         WHITE MULBERRY         14" (2 TRUNKS)         ON         GOOD		BOX ELDER	9"	ON	GOOD		
367         WHITE MULBERRY         8"         ON         GOOD           368         AILANTHUS         8"         ON         GOOD           369         AILANTHUS         11"         ON         GOOD           370         WHITE MULBERRY         14"         ON         GOOD           371         AILANTHUS         14" (2 TRUNKS)         ON         GOOD           371         AILANTHUS         14" (2 TRUNKS)         ON         GOOD           371         AILANTHUS         14" (2 TRUNKS)         ON         GOOD           372         WHITE MULBERRY         12"         ON         GOOD           373         NORWAY MAPLE         20"         ON         GOOD           374         WHITE MULBERRY         18"         ON         GOOD           375         MAPLE         9"         ON         GOOD           376         NORWAY MAPLE         24"         ON         BELOW AVERAGE           377         WHITE MULBERRY         14" (2 TRUNKS)         ON         GOOD           378 *         SUGAR MAPLE         24"         ON         GOOD		AILANTHUS	10"	ON	GOOD		
368AILANTHUS8"ONGOOD369AILANTHUS11"ONGOOD370WHITE MULBERRY14"ONGOOD371AILANTHUS14" (2 TRUNKS)ONGOOD372WHITE MULBERRY12"ONGOOD373NORWAY MAPLE20"ONGOOD374WHITE MULBERRY18"ONGOOD375MAPLE9"ONGOOD376NORWAY MAPLE24"ONBELOW AVERAGE377WHITE MULBERRY14" (2 TRUNKS)ONGOOD378 *SUGAR MAPLE24"ONGOOD		WHITE MULBERRY	8" (2 TRUNKS)	ON	GOOD		
369AILANTHUS11"ONGOOD370WHITE MULBERRY14"ONGOOD371AILANTHUS14" (2 TRUNKS)ONGOOD372WHITE MULBERRY12"ONGOOD373NORWAY MAPLE20"ONGOOD374WHITE MULBERRY18"ONGOOD375MAPLE9"ONGOOD376NORWAY MAPLE24"ONBELOW AVERAGE377WHITE MULBERRY14" (2 TRUNKS)ONGOOD378*SUGAR MAPLE24"ONGOOD		WHITE MULBERRY	8"	ON	GOOD		
370WHITE MULBERRY14"ONGOOD371AILANTHUS14" (2 TRUNKS)ONGOOD372WHITE MULBERRY12"ONGOOD373NORWAY MAPLE20"ONGOOD374WHITE MULBERRY18"ONGOOD375MAPLE9"ONGOOD376NORWAY MAPLE24"ONBELOW AVERAGE377WHITE MULBERRY14" (2 TRUNKS)ONGOOD378 *SUGAR MAPLE24"ONGOOD		AILANTHUS	8"	ON	GOOD		
371         AILANTHUS         14" (2 TRUNKS)         ON         GOOD           372         WHITE MULBERRY         12"         ON         GOOD           373         NORWAY MAPLE         20"         ON         GOOD           374         WHITE MULBERRY         18"         ON         GOOD           375         MAPLE         9"         ON         GOOD           376         NORWAY MAPLE         24"         ON         BELOW AVERAGE           377         WHITE MULBERRY         14" (2 TRUNKS)         ON         GOOD           378 *         SUGAR MAPLE         24"         ON         GOOD	<del>- 369</del>	AILANTHUS		ON	GOOD		
372WHITE MULBERRY12"ONGOOD373NORWAY MAPLE20"ONGOOD374WHITE MULBERRY18"ONGOOD375MAPLE9"ONGOOD376NORWAY MAPLE24"ONBELOW AVERAGE377WHITE MULBERRY14" (2 TRUNKS)ONGOOD378*SUGAR MAPLE24"ONGOOD	<del>370</del>	WHITE MULBERRY	14"	ON	GOOD		
373NORWAY MAPLE20"ONGOOD374WHITE MULBERRY18"ONGOOD375MAPLE9"ONGOOD376NORWAY MAPLE24"ONBELOW AVERAGE377WHITE MULBERRY14" (2 TRUNKS)ONGOOD378*SUGAR MAPLE24"ONGOOD		AILANTHUS	14" (2 TRUNKS)	ON	GOOD		
374WHITE MULBERRY18"ONGOOD375MAPLE9"ONGOOD376NORWAY MAPLE24"ONBELOW AVERAGE377WHITE MULBERRY14" (2 TRUNKS)ONGOOD378 *SUGAR MAPLE24"ONGOOD	<del>372</del>	WHITE MULBERRY	12"	ON	GOOD		
375         MAPLE         9"         ON         GOOD           376         NORWAY MAPLE         24"         ON         BELOW AVERAGE           377         WHITE MULBERRY         14" (2 TRUNKS)         ON         GOOD           378*         SUGAR MAPLE         24"         ON         GOOD	<del>373</del>	NORWAY MAPLE	20"	ON	GOOD		
376NORWAY MAPLE24"ONBELOW AVERAGE377WHITE MULBERRY14" (2 TRUNKS)ONGOOD378 *SUGAR MAPLE24"ONGOOD		WHITE MULBERRY	18"	ON	GOOD		
377     WHITE MULBERRY     14" (2 TRUNKS)     ON     GOOD       378 *     SUGAR MAPLE     24"     ON     GOOD	<del>375</del>	MAPLE	9"	ON	GOOD		
-378 * SUGAR MAPLE 24" ON GOOD	<del>376 376 376 376 376 376 376 376 376 376 </del>	NORWAY MAPLE	24"	ON	BELOW AVERAGE		
		WHITE MULBERRY	14" (2 TRUNKS)	ON	GOOD		
	<del>378 *</del>	SUGAR MAPLE	24"	ON	GOOD		
	<del>379</del>	ELM	9"	ON	GOOD		
- 380 MAPLE 9" ON GOOD		MAPLE	9"	ON	GOOD		
- 381 MAPLE 10" (2 TRUNKS) ON GOOD		MAPLE	10" (2 TRUNKS)	ON	GOOD		
	<del>- 382 *</del>	ELM	30"	OFF	GOOD		
- 383 COTTONWOOD 8" ON GOOD	- 383	COTTONWOOD	8"	ON	GOOD		
- 384 WHITE MULBERRY 18" ON GOOD	<del>384</del>	WHITE MULBERRY	18"	ON	GOOD		
385         WHITE MULBERRY         16"         ON         GOOD		WHITE MULBERRY	16"	ON	GOOD		
386         WHITE MULBERRY         12" (2 TRUNKS)         ON         GOOD		WHITE MULBERRY	12" (2 TRUNKS)	ON	GOOD		
		MAPLE	10"	ON	GOOD		
388 OAK 12" OFF GOOD	388	OAK	12"	OFF	GOOD		
389 * MAPLE 24" OFF GOOD	389 *	MAPLE	24"	OFF	GOOD		
		NORWAY MAPLE	20"	OFF	GOOD		

\* INDICATES LANDMARK TREE PER CITY OF ANN ARBOR LANDMARK TREE LIST DATED MARCH 15, 2004.

\_\_\_\_\_ EXISTING TREE TO BE REMOVED







	CONSTRUCTION SITE SAFETY IS THE RESPONSIBILITY OF THE CONTRACTOR. NEITHER THE OWNER NOR THE ENGINEER SHALL BE EXPECTED TO ASSUME ANY RESPONSIBILITY FOR SAFETY OF THE WORK, OF PERSONS ENGAGED IN THE WORK, OF ANY NEARBY STRUCTURES, OR OF ANY OTHER PERSONS.	THE LOCATIONS OF EXISTING UNDERGROUND UTILITIES ARE SHOWN IN AN APPROXIMATE WAY ONLY AND HAVE NOT BEEN INDEPENDENTLY VERIFIED. THE CONTRACTOR SHALL DETERMINE THE EXACT LOCATION OF ALL EXISTING UTILITIES BEFORE COMMENCING WORK, AND AGREES TO BE FULLY RESPONSIBLE FOR ANY AND ALL DAMAGES WHICH MIGHT BE OCCASIONED BY THE CONTRACTOR'S FAILURE	1.00
lsoor	COPYRIGHT © 2019 METRO CONSULTING ASSOCIATES; ALL RIGHTS RESERVED.	TO EXACTLY LOCATE AND PRESERVE ANY AND ALL UNDERGROUND UTILITIES.	

N	ſ
	1
	)

# PLANTING LIST - LEVEL 1

KEY	QTY.	SPECIES	MIN. SIZE	SPEC.
AR	8	ACER RUBRUM RED MAPLE	2.5" CAL.	B&B
GB	6	GINKGO BILOBA GINKGO (MALE ONLY)	2.5" CAL.	B&B
NS	2	NYSSA SYLVATICA BLACKGUM	2.5" CAL.	B&B
PSK	8	PRUNUS SERRULATA 'KANZAN' KANZAN FLOWERING CHERRY	2.5" CAL.	B&B
SR	9	SYRINGA RETICULATA JAPANESE TREE LILAC	2.5" CAL.	B&₿
тот	7	THUJA OCCIDENTALIS 'TECHNY' MISSION ARBORVITAE	5' HT.	B&₿
CS	4	CORNUS SERICEA 'CARDINAL' CARDINAL REDOSIER DOGWOOD	24-30" HT.	CONT.
TH	12	TAXUS X MEDIA 'HICKSII' HICK'S YEW	24-30" HT.	CONT.
HQ	3	HYDRANGEA QUERCIFOLIA OAKLEAF HYDRANGEA	#5	CONT.
IV	12	ITEA VIRGINICA VIRGINIA SWEETSPIRE	#5	CONT.
PO	9	PHYSOCARPUS OPULIFOLIUS NINEBARK	24-30" HT.	CONT.
SBG	5	SPIRAEA X BUMALDA 'GOLDFLAME' GOLDFLAME SPIREA	#5	CONT.
JCC	4	JUNIPERUS COMMUNIS 'COMPRESSA' PENCIL POINT JUNIPER	#3	CONT.
PL	35	HOSTA SPP. PLANTAIN LILY	#3	CONT.
HD	17	HEMEROCALLIS 'HAPPY RETURNS' DAYLILY	#1	CONT.
PVH	14	PANICUM VIRGATUM 'HEAVY METAL' HEAVY METAL SWITCH GRASS	#1	CONT.
PQ		PARTHENOCISSUS QUINQUEFOLIA VIRGINIA CREEPER	#1	CONT.
RG	71	RUDBEKIA FULGIDA 'GOLDSTRUM' BLACK EYED SUSAN	#1	CONT.

# MITIGATION TREE PLANTING LIST - LEVEL 1

KEY	QTY.	SPECIES	MIN.	SIZE	SPEC.
AGA	9	AMELANCHIER X GRANDIFLORA 'AUTUMN BRILLIANCE' AUTUMN BRILLIANCE SERVICEBERRY	3.0"	CAL.	B&B
AR	2	ACER RUBRUM RED MAPLE	3.0"	CAL.	В&В
CC	13	CERCIS CANADENSIS EASTERN REDBUD	3.0"	CAL.	B&B
LT	2	LIRIODENDRON TULIPIFERA TULIPTREE (TULIP POPLAR)	3.0"	CAL.	B&₿
NS	7	NYSSA SYLVATICA BLACKGUM	3.0"	CAL.	B&B

COPYRIGHT: MYEFSKI ARCHITECTS, INC. EXPRESSLY RESERVES ITS COMMON LAW COPYRIGHT AND OTHER PROPERTY RIGHTS IN THESE DRAWINGS. THESE DRAWINGS ARE NOT TO BE REPRODUCED, CHANGED, NOR COPIED IN ANY FORM OR MANNER WHATSOEVER, NOR ARE THEY TO BE ASSIGNED TO ANY THIRD PARTY, WITHOUT FIRST OBTAINING THE EXPRESSED WRITTEN PERMISSION AND CONSENT OF MYEFSKI ARCHITECTS, INC. THESE DRAWINGS MAY HAVE BEEN REPRODUCED AT A SIZE DIFFERENT THAN ORIGINALLY DRAWN. OWNER AND ARCHITECT ASSUME NO RESPONSIBILITY FOR THE USE OF INCORRECT SCALE. CONTRACTOR SHALL VERIFY ALL EXISTING CONDITIONS PRIOR TO PROCEEDING WITH CONSTRUCTION AND NOTIFY THE ARCHITECT IMMEDIATELY OF ANY DISCREPANCIES OR CONFLICTS. DRAWN BY CAR CHECKED BY ARW PROJECT ARCH 
 NO
 DATE
 DESCRIPTION

 1
 12.28.2017
 P.C. WORKSHOP MEETING

 2
 01.24.2018
 SITE PLAN SUBMITTAL

 3
 03.02.2018
 SITE PLAN RESUBMITTAL

 4
 03.30.2018
 SITE PLAN RESUBMITTAL

 5
 04.12.2018
 SITE PLAN RESUBMITTAL

 6
 04.30.2018
 SITE PLAN RESUBMITTAL

 7
 06.14.2018
 SITE PLAN RESUBMITTAL

 8
 06.27.2018
 SITE PLAN RESUBMITTAL

 9
 10.16.2018
 SITE PLAN RESUBMITTAL

 10
 01.24.2019
 SITE PLAN RESUBMITTAL

 11
 12.18.2019
 SITE PLAN AMENDMENT
 0' 10' 20' SCALE: 1" = 20' 40' MIXED-USE DEVELOPMENT E. HOOVER & GREENE, ANN ARBOR, MI METRO CONSULTING ASSOCIATES 45345 Five Mile Road Plymouth, Michigan 48170 Relationships | Reputation | Results 800.525.6016 www.metroca.net JOB NO 1051-17-8388

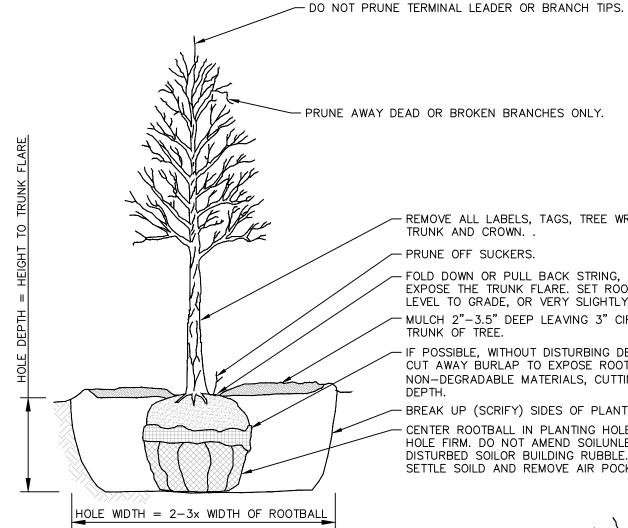
DATE

LEVEL 1 LANDSCAPE PLAN

01.24.18

**LS01** 

APPROVALS



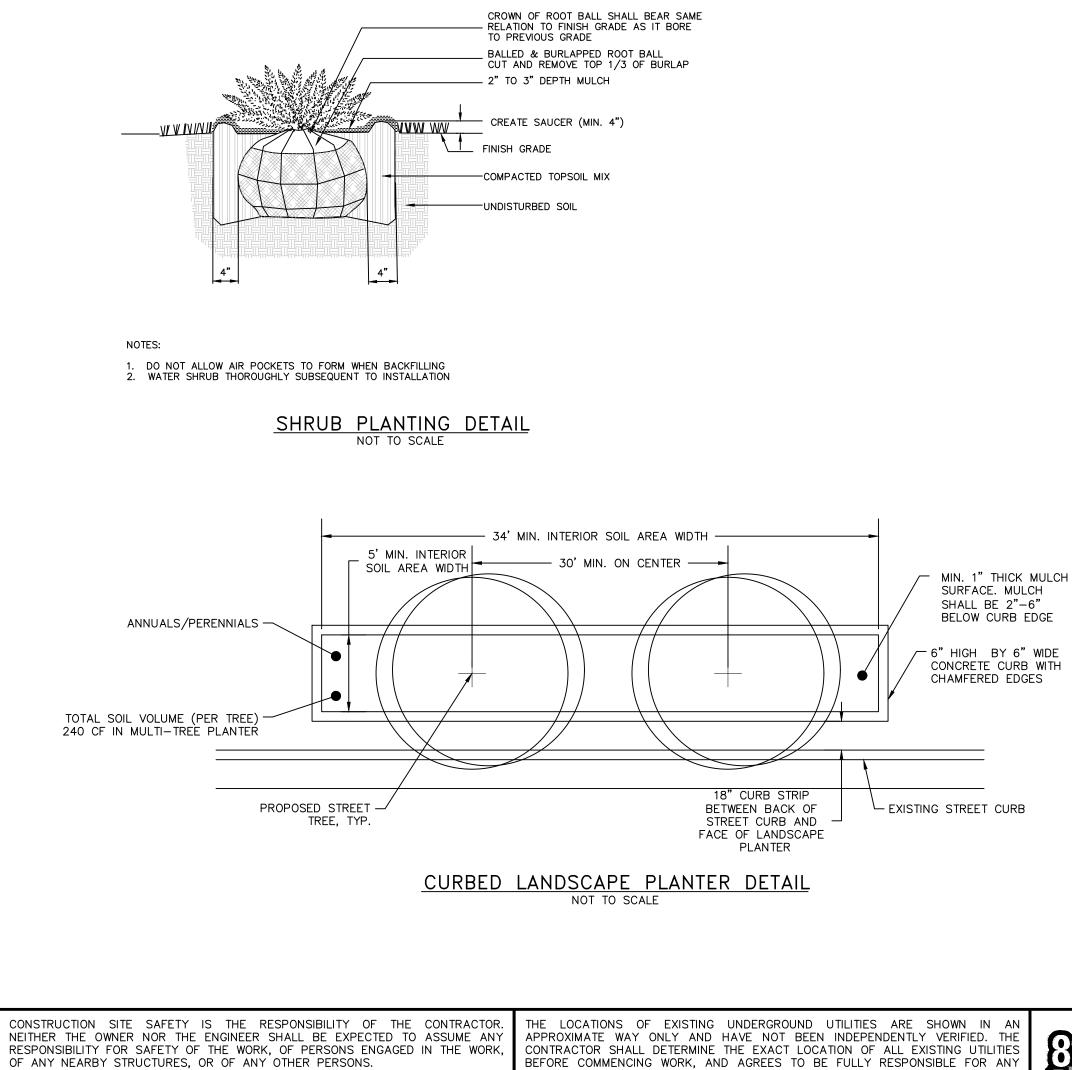
DO NOT STAKE UNLESS IN HEAVY CLAY SOIL, WINDY CONDITIONS, 3" OR GREATER DIAMETER TREE TRUNK OR LARGE CROWN. IF STAKING IS NEEDED DUE TO THESE CONDITIONS:

- STAKE WITH 2 x 2 HARDWOOD STAKES, OR APPROVED EQUAL, DRIVEN 6"-8" OUTSIDE OF ROOTBALL.
- LOOSELY STAKE TREE TRUNK TO ALLOW FOR TRUNK FLEXING.

AND ALL DAMAGES WHICH MIGHT BE OCCASIONED BY THE CONTRACTOR'S FAILURE TO EXACTLY LOCATE AND PRESERVE ANY AND ALL UNDERGROUND UTILITIES.

- STAKE TREES JUST BELOW FIRST BRANCH WITH 2"-3" WIDE BELT-LIKE. NYLON OR PLASTIC STRAPS (2 PER TREE ON OPPOSITE SIDES OF TREE, CONNECT FROM TREE TO STAKE HORIZONTALLY. DO NOT USE ROPE OR WIRE THROUGH A HOSE.)
- REMOVE ALL STAKING MATERIALS AFTER 1 YEAR.

#### <u>TREE PLANTING DETAIL</u>



COPYRIGHT (C) 2019 METRO CONSULTING ASSOCIATES; ALL RIGHTS RESERVED.

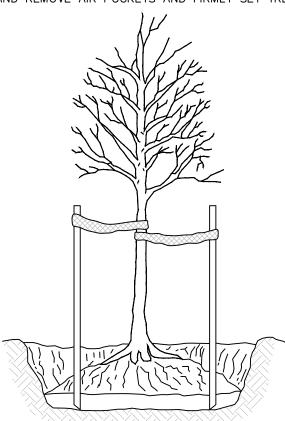
- REMOVE ALL LABELS, TAGS, TREE WRAP, TAPE OR STRING FROM TREE

- FOLD DOWN OR PULL BACK STRING, BURLAP, PLASTIC OR SOIL TO EXPOSE THE TRUNK FLARE. SET ROOTBALL SO THAT TRUNK FLARE IS LEVEL TO GRADE, OR VERY SLIGHTLY HIGHER IN CLAY SOIL. - MULCH 2"-3.5" DEEP LEAVING 3" CIRCLE OF BARE SOIL AROUND

- IF POSSIBLE, WITHOUT DISTURBING DEVELOPED ROOTS, FOLD DOWN OR CUT AWAY BURLAP TO EXPOSE ROOTBALL. REMOVE ALL NON-DEGRADABLE MATERIALS, CUTTING AWAY WIRE BASKET TO 10"

BREAK UP (SCRIFY) SIDES OF PLANTING HOLE.

- CENTER ROOTBALL IN PLANTING HOLE. LEAVE BOTTOM OF PLANTING HOLE FIRM. DO NOT AMEND SOILUNLESS PLANTING IN SEVERLY DISTURBED SOILOR BUILDING RUBBLE. USE SHOVELS AND WATER TO SETTLE SOILD AND REMOVE AIR POCKETS AND FIRMLY SET TREE.

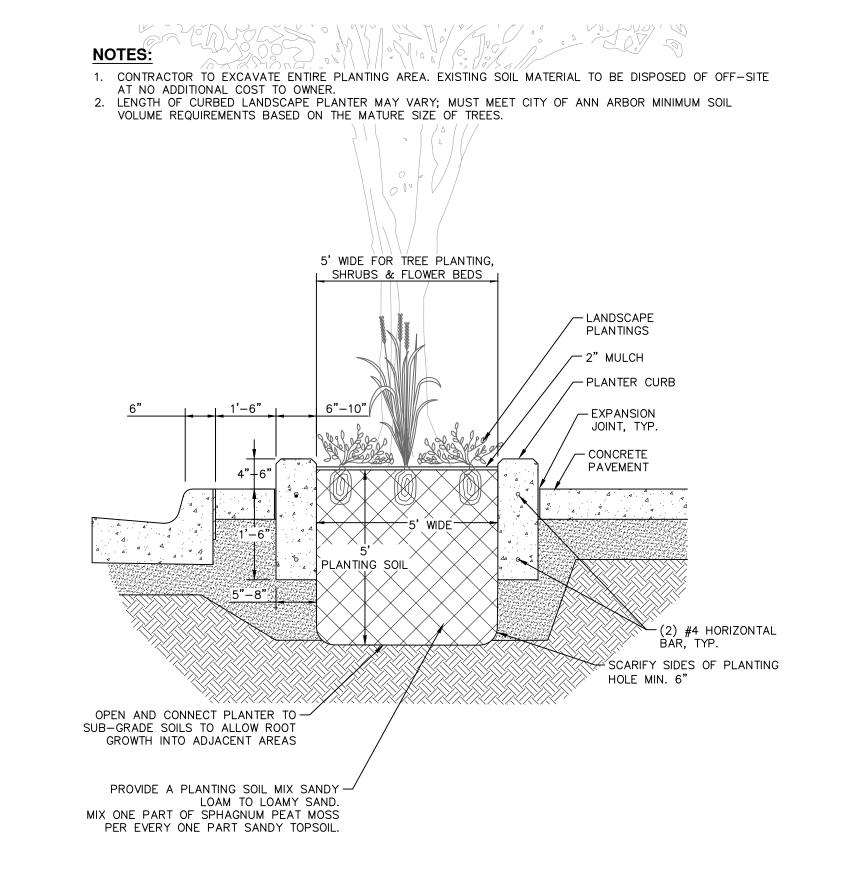


#### LANDSCAPE NOTES

- 1. THIS PLAN IS FOR PLANTING LOCATIONS ONLY. 2. SIZES SPECIFIED ARE MINIMUM SIZES TO BE INSTALLED.
- 3. IN THE EVENT THE PLANT LIST DOES NOT MATCH THE PLAN, THE PLAN SHALL TAKE PRECEDENCE.
- 4. ALL LANDSCAPING SHALL BE INSTALLED AND MAINTAINED IN ACCORDANCE WITH CITY STANDARDS IN A NEAT, HEALTHY AND WEED-FREE CONDITION, FREE FROM REFUSE AND DEBRIS. ANY DEAD, DISEASED OR DAMAGED PLANT MATERIAL IS TO BE REPLACED WITHIN ONE YEAR, OR THE NEXT APPROPRIATE PLANTING PERIOD, WHICHEVER COMES FIRST.
- 5. ALL EXISTING TREES TO REMAIN THAT ARE DAMAGED DURING CONSTRUCTION SHALL BE REPLACED BY THE END OF THE FOLLOWING PLANTING SEASON.
- 6. THE LANDSCAPE CONTRACTOR SHALL BE RESPONSIBLE FOR VERIFICATION OF ALL UNDERGROUND AND OVERHEAD UTILITIES. PLANT MATERIAL IS TO BE LOCATED SUCH THAT IT WILL NOT INTERFERE WITH ANY UNDERGROUND OR OVERHEAD UTILITIES. PLANTINGS WITHIN 15 FEET OF A FIRE HYDRANT SHALL NOT EXCEED 6 INCHES IN HEIGHT
- 7. REMOVE ALL TWINE, WIRE, NURSERY TREE GUARDS, TAGS AND INORGANIC MATERIAL FROM ROOT BALLS. PEEL BACK THE TOP 1/3 OF BURLAP FROM EARTH BALLS AND REMOVE ANY BURLAP AROUND TREE TRUNKS.
- 8. ALL LANDSCAPE AREAS LOCATED ON THE GROUND LEVEL SHALL BE EXCAVATED OF ALL BUILDING/CONSTRUCTION MATERIAL AND POOR SOILS TO A DEPTH OF 18"-24" AND BACKFILLED WITH GOOD, MEDIUM TEXTURED PLANTING SOIL.
- 9. ALL DISTURBED UNPAVED AREAS ARE TO BE SPREAD WITH A MINIMUM 4 INCHES OF TOPSOIL AND SODDED. AREAS OF INDIVIDUAL TREES AND LANDSCAPE BEDS ARE TO BE MULCHED WITH A MINIMUM OF 4 INCHES OF SHREDDED HARDWOOD BARK.
- 10. ALL LANDSCAPED AREAS SHALL BE PROVIDED WITH A READILY AVAILABLE WATER SUPPLY. NEWLY PLANTED MATERIALS SHALL BE REGULARLY WATERED UNTIL ESTABLISHED.
- 11. IF AN APPROVED SPECIES IS NO LONGER ACCEPTABLE DUE TO SUCH THINGS AS INFESTATION OR DISEASE, A SUITABLE SIMILAR SPECIES SHALL BE USED AS REPLACEMENT. ANY PLANT SUBSTITUTIONS SHALL HAVE CITY APPROVAL PRIOR TO INSTALLATION.
- 12. RECOMMENDED PLANTING DATES ARE MARCH 1 TO MAY 15 FOR ALL MATERIALS AND OCTOBER 15 TO DECEMBER 15 FOR DECIDUOUS MATERIALS. PLANTINGS OUTSIDE THESE DATES SHALL HAVE PRIOR CITY APPROVAL, AND MAY REQUIRE SPECIAL TREATMENT, SUCH AS EXTRA WATERING OR MULCHING, TO INCREASE SURVIVAL POTENTIAL.
- 13. PLANT MATERIAL SHALL NOT INTERFERE WITH SIGHT DISTANCE TRIANGLES.
- 14. APPLICATIONS OF FERTILIZER BEYOND THE INITIAL TOPSOIL AND SEEDING SHALL BE A FERTILIZER WITH NO PHOSPHORUS.
- 15. ALL PLANT MATERIAL LOCATED ON BUILDING LEVEL 2 SHALL BE PLANTED IN PRE-FABRICATED PLASTIC OR RESIN PLANTERS. PLANTER SIZES SHALL VARY BASED ON THE SIZES OF THE INDIVIDUAL PLANT MATERIAL. PLANTERS SHALL HAVE DRAINAGE HOLES TO ALLOW FOR PROPER WATER DRAINAGE. PLANTER COLOR/STYLE SHALL BE SUBJECT TO OWNER APPROVAL.
- 16. AN ENGINEERED SOIL SUCH AS ROOFLITE GROWING MEDIA, OR AN APPROVED EQUIVALENT, SHALL BE USED FOR ALL LANDSCAPE AREAS LOCATED ON BUILDING LEVEL

# NATURAL FEATURES STATEMENT

- WE DO NOT BELIEVE THERE ARE ANY RARE, THREATENED OR ENDANGERED SPECIES OR HABITATS LOCATED ON THIS DEVELOPED SITE. • THIS SITE IS LOCATED OUTSIDE THE 100-YEAR FLOODPLAIN PER FEMA FLOOD
- INSURANCE RATE MAP NUMBER 26161C0263E DATED APRIL 3, 2012. • THERE ARE NO WOODLANDS LOCATED ON SITE.
- THERE ARE TWO (2) LANDMARK TREES LOCATED ON THE SUBJECT SITE, AND TWO (2) LANDMARK TREES LOCATED WITHIN THE ADJACENT ROAD RIGHTS-OF-WAY (STREET TREES). BOTH OF THE EXISTING LANDMARK STREET TREES WILL BE REMOVED DUE TO IMPACTS FROM CONSTRUCTION. TWENTY-NINE (29) EXISTING ON-SITE TREES, INCLUDING THE TWO (2) LANDMARK TREES, ARE LOCATED WITHIN THE PROPOSED BUILDING FOOTPRINT AND WILL BE REMOVED. ONE EXISTING STREET TREE, A NORWAY MAPLE (INVASIVE SPECIES), WILL ALSO BE REMOVED. REPLACEMENT TREES ARE INCLUDED AS
- PART OF THE PROPOSED DEVELOPMENT. THERE ARE NO STEEP SLOPES LOCATED ON SITE.
- THERE ARE NO WATERCOURSES LOCATED ON SITE. • THERE ARE NO WETLANDS LOCATED ON SITE.



CURBED LANDSCAPE PLANTER CROSS SECTION NOT TO SCALE



LANDSCAPE CALCULATIONS	6	
<u>ON–SITE TREE REMOVAL / REPLACEMENT</u> TOTAL NUMBER OF NON–LANDMARK TREES REMOVED: TOTAL NUMBER OF LANDMARK TREES REMOVED:	27 (18 INVASI 4	VE)
TOTAL DBH OF NON–LANDMARK TREES REMOVED: TOTAL DBH OF LANDMARK TREES REMOVED:	339" (255" IN 96"	IVASIVE)
TOTAL DBH OF LANDMARK REPLACEMENT TREES: (44" x 50% = 22") + (52" x 200% = 104")	<u>REQUIRED</u> 126"	PROVIDED 99"
TOTAL NUMBER OF REPLACEMENT TREES (3.0" CAL.):	42	23 ON-SITE 10 OFF-SITE
NOTE: ALL PROPOSED TREES ON-SITE PROVIDED BEYO SHALL BE COUNTED AS REPLACEMENT TREES. REPLAC		

IDENTIFIED WITH (M) IN THE TREE LABEL. DUE TO SPACE LIMITATIONS ON THE SITE, ADDITIONAL REQUIRED REPLACEMENT/MITIGATION TREES ARE BEING PROVIDED OFF-SITE UPON THE APPROVAL OF THE PLANNING COMMISSION. OFF-SITE REPLACEMENT/MITIGATION TREES ARE IDENTIFIED WITH (MO) IN THE TREE LABEL.

STREET TREE REMOVAL / REPLACEMENT (CANOPY LOSS	FEE)
TOTAL NUMBER OF STREET TREES REMOVED:	1
TOTAL DBH OF STREET TREES REMOVED:	20"
TOTAL NUMBER OF REPLACEMENT STREET TREES: TOTAL DBH OF REPLACEMENT STREET TREES:	32 80"
CANOPY LOSS FEE REQUIRED:	NONE

#### STREET TREE ESCROW CALCULATIONS

THE CURRENT STREET TREE ESCROW RATE IS \$1.30 PER LINEAR FOOT OF STREET FRONTAGE. BASED ON THE 1,067.4 FEET OF STREET FRONTAGE ON THIS PROJECT, THE REQUIRED STREET TREE ESCROW FOR THIS SITE IS \$1,387.62. THIS AMOUNT MUST BE PAID PRIOR TO ISSUING THE BUILDING PERMIT. THE DEVELOPER HAS PROVIDED THE REQUIRED STREET TREES FOR THIS SITE, THEREFORE THE ESCROW AMOUNT SHALL BE REFUNDED AFTER THE CITY FORESTRY DIVISION HAS APPROVED THE STREET TREE PLANTINGS.

#### TREE MITIGATION TABLE

TAG #	SPECIES		SIZE	<b>REQUIRED MITIGATION</b>
357 *	BOX ELDER ACER NEGUNDO 20"		20"	10" (4 TREES)
359 *	SUGAR MAPLE ACER SACCHARUM		22"	44" (18 TREES) **
378 *	SUGAR MAPLE	ACER SACCHARUM	24"	12" (5 TREES)
382 *	ELM	ULMUS RUBRA	30"	60" (24 TREES) **
				126" (51 TREES)

THE NUMBER OF TREES IN THE REQUIRED MITIGATION CALCULATIONS ASSUME 2.5" CALIPER TREES.

\* INDICATES LANDMARK TREE PER CITY OF ANN ARBOR LANDMARK TREE LIST \*\* PER ARTICLE IV, SECTION 5.23.6.D.2 OF THE UNIFIED DEVELOPMENT CODE, A REPLACEMENT TREE OR A COMBINATION OF TREES OF A SPECIES NATIVE TO MICHIGAN SHALL BE PROVIDED TO EQUAL A MINIMUM OF 200% OF THE ORIGINAL DBH FOR EACH LANDMARK TREE THAT IS REMOVED WITHOUT THE REMOVAL REQUIRED BY THIS CHAPTER.

#### **PLANTING LIST - OVERALL**

KEY	QTY.	SPECIES	MIN. SIZE	SPEC.
AGA	9	AMELANCHIER X GRANDIFLORA 'AUTUMN BRILLIANCE' AUTUMN BRILLIANCE SERVICEBERRY	3.0" CAL.	B&₿
AR	8	ACER RUBRUM RED MAPLE	2.5" CAL.	B&B
AR	2	ACER RUBRUM RED MAPLE	3.0" CAL.	B&B
сс	13	CERCIS CANADENSIS EASTERN REDBUD	3.0" CAL.	B&B
CCR	7	CRATAEGUS 'CRUSADER' THORNLESS HAWTHORN	2.0" CAL.	B&B
GB	6	GINKGO BILOBA GINKGO (MALE ONLY)	2.5" CAL.	B&B
JSS	8	JUNIPERUS SCOPULORUM 'SKYROCKET' SKYROCKET JUNIPER	6'HT.	B&B
LT	2	LIRIODENDRON TULIPIFERA TULIPTREE (TULIP POPLAR)	3.0" CAL.	B&B
NS	2	NYSSA SYLVATICA BLACKGUM	2.5" CAL.	B&B
NS	7	NYSSA SYLVATICA BLACKGUM	3.0" CAL.	B&B
PSK	14	PRUNUS SERRULATA 'KANZAN' KANZAN FLOWERING CHERRY	2.5" CAL.	B&B
QW	1	QUERCUS WAREI 'LONG' REGAL PRINCE OAK	3.0" CAL.	B&B
SR	9	SYRINGA RETICULATA JAPANESE TREE LILAC	2.5" CAL.	B&B
тот	7	THUJA OCCIDENTALIS 'TECHNY' MISSION ARBORVITAE	5' HT.	B&B
СА	4	CLETHRA AINIFOLIA 'RUBY SPICE' RUBY SPICE SUMMERSWEET	24" HT.	CONT.
CS	4	CORNUS SERICEA 'CARDINAL' CARDINAL REDOSIER DOGWOOD	24-30" HT.	CONT.
TH	12	TAXUS X MEDIA 'HICKSII' HICK'S YEW	24-30" HT.	CONT.
HQ	3	HYDRANGEA QUERCIFOLIA OAKLEAF HYDRANGEA	#5	CONT.
IV	12	ITEA VIRGINICA VIRGINIA SWEETSPIRE	#5	CONT.
PO	9	PHYSOCARPUS OPULIFOLIUS NINEBARK	24-30" HT.	CONT.
SBG	5	SPIRAEA X BUMALDA 'GOLDFLAME' GOLDFLAME SPIREA	#5	CONT.
JCC	4	JUNIPERUS COMMUNIS 'COMPRESSA' PENCIL POINT JUNIPER	#3	CONT.
PL	35	HOSTA SPP. PLANTAIN LILY	#3	CONT.
PVN	16	PANICUM VIRGATUM 'NORTHWIND' NORTHWIND SWITCH GRASS	#3	CONT.
RA	22	RHUS AROMATICA 'GRO-LOW' GRO-LOW FRAGRANT SUMAC	#3	CONT.
SMP	6	SYRINGA MEYERI 'PALIBIN' DWARF MEYER LILAC	#3	CONT.
АМ	19	ALCHEMILLA MOLLIS LADY'S MANTLE	#1	CONT.
HD	17	HEMEROCALLIS 'HAPPY RETURNS' DAYLILY	#1	CONT.
LS	300	LIRIOPE SPICATA CREEPING LILY-TURF	#1	CONT.
PVH	14	PANICUM VIRGATUM 'HEAVY METAL' HEAVY METAL SWITCH GRASS	#1	CONT.
PQ		PARTHENOCISSUS QUINQUEFOLIA VIRGINIA CREEPER	#1	CONT.
RG	71	RUDBEKIA FULGIDA 'GOLDSTRUM' BLACK EYED SUSAN	#1	CONT.

# YRIGHT: MYEFSKI ARCHITECTS, INC. EXPRESS RESERVES ITS COMMON LAW COPYRIGHT AND OTHER PROPERTY RIGHTS IN THESE DRAWINGS. THESE DRAWINGS ARE NOT TO BE REPRODUCED, CHANGED, NOR OPIED IN ANY FORM OR MANNER WHATSOEVER, NOR ARE THEY TO BE ASSIGNED TO ANY THIRD PARTY. WITHOUT FIRST OBTAINING THE EXPRESSED WRITTEN PERMISSION AND CONSENT OF MYEFSKI ARCHITECTS, INC. THESE DRAWINGS MAY HAVE BEEN REPRODUCED AT A SIZE DIFFERENT THAN ORIGINALLY DRAWN. OWNER AND ARCHITECT ASSUME NO RESPONSIBILITY FOR THE USE OF NCORRECT SCALE. CONTRACTOR SHALL VERIFY ALL EXISTING CONDITIONS PRIOR TO PROCEEDING WITH CONSTRUCTION AND NOTIFY THE ARCHITECT IMMEDIATELY OF ANY DISCREPANCIES OR CONFLICTS. DRAWN BY CAR CHECKED BY ARW PROJECT ARCH NO DATE DESCRIPTION 12.28.2017 P.C. WORKSHOP MEETING 2 01.24.2018 SITE PLAN SUBMITTAL 3 03.02.2018 SITE PLAN RESUBMITTAL 4 03.30.2018 SITE PLAN RESUBMITTAL 4 00.30.2018 SITE PLAN RESUBMITTAL 5 04.12.2018 SITE PLAN RESUBMITTAL 6 04.30.2018 SITE PLAN RESUBMITTAL 7 06.14.2018 SITE PLAN RESUBMITTAL 8 06.27.2018 SITE PLAN RESUBMITTAL 9 10.16.2018 SITE PLAN RESUBMITTAL 1001.24.2019SITE PLAN RESUBMITTAL1112.18.2019SITE PLAN AMENDMENT MIXED-USE DEVELOPMENT E. HOOVER & GREENE, ANN ARBOR, MI METRO CONSULTING ASSOCIATES 45345 Five Mile Road Plymouth, Michigan 48170 Relationships | Reputation | Results 800.525.6016 www.metroca.net JOB NO 1051-17-8388 DATE 01.24.18 LANDSCAPE **\_SO**3 NOTES & DETAILS

APPROVALS