Greenbelt Advisory Commission June 6, 2019



CITY of ANN ARBOR GREENBELT

Current eas holder	Acres	Township	Monitoring Agency	Application ID	Landowner Contribution	FRPP/ ACEP Grant	Greenbelt contr to purchase price	Township	Washtenaw County	Other Partner	Enc	dowment	From AA Financial Statement	Acquisiti on % Match	Total % Match	Year Completed	FY Complet ed	Watersh ed	Farmland Complex	AG/ OS
City	152.3	Webster	City	2005-02	\$211,000	\$190,642	\$1,708,358	\$0	\$0	\$0	s	23,867	\$1,927,823	19%	19%	2005	2006	Huron	Webster/Scio	AG
City	41.33	Salem	City	2005-03	\$0	\$207,200	\$582,800	\$0	\$0	\$0	\$	23,867	\$808,749	26%	25%	2006	2006	Huron	Salem/Superior	AG
City	116.43	Superior	City	2005-04	\$0	\$583,900	\$1,379,100	\$0	\$0	\$0	\$	23,867	\$1,997,403	30%	29%	2006	2006	Huron	Salem/Superior	AG
City	180.644	Webster	City	2005-07	\$508,000	\$466,300	\$1,925,700	\$0	\$0	\$0	\$	23,867	\$2,431,259	34%	33%	2006	2007	Huron	Webster/Scio	AG
Township	147.83	Ann Arbor	Township	2005-05	\$0	\$698,500	\$760,936	\$756,877	\$0	\$0			\$760,936	66%	66%	2006	2007	Huron	North field/Ann Arbor	AG
City	70	Northfield	City	2005-11	\$0	\$335,000	\$680,000	\$0	\$0	\$0	\$	23,867	\$1,038,131	33%	32%	2007	2008	Huron	Webster/Scio	AG
N/A	49.08	Scio	County owns	2005-25	\$0	\$0	\$192,750	\$192,750	\$385,500	\$0			\$192,750	75%	75%	2007	2008	Huron	None	os
N/A	139.25	Superior	County owns	2007-18	\$390,125	\$0	\$626,625	\$1,000	\$685,250	\$10,000			\$630,235	63%	63%	2008	2008	luron/Detro	Salem/Superior	os
City	89.62	Pitts field	City	2007-23	\$0	\$350,000	\$871,000	\$0	\$0	\$255,000	s	23,867	\$1,245,997	41%	40%	2008	2009	Huron	Pitts field	AG
None?	90.64	Scio	Township	2007-15	\$0	\$0	\$350,000	\$225,000	\$1,698,421	\$0			\$312,252	85%	85%	2008	2009	Huron	None	os
Township	100	Webster	Township	2006-09	\$245,000	\$355,000	\$156,581	\$180,751	\$0	\$0			\$156,581	82%	82%	2009	2009	Huron	Webster/Scio	AG
City	147.73	Webster	City	2006-07	\$0	\$680,000	\$570,000	\$110,000	\$0	\$0	s	23,867	\$862,899	58%	57%	2009	2009	Huron	Webster/Scio	AG
City	94.43	Webster	City	2007-02	\$0	\$0	\$543,720	\$77,000	\$0	\$0	\$	23,867	\$558,870	13%	12%	2009	2010	Huron	Webster/Scio	AG

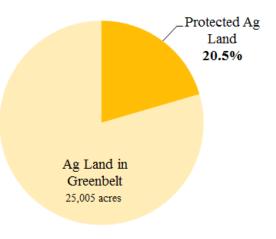
Row Labels -	Landowner Contribution	ACEP Grant	Greenbelt	Township	Washtenaw County	Other Partner
Ann Arbor	\$570,500	\$3,346,958	\$4,251,627	\$3,673,533	\$1,597,750	\$0
Lodi	\$153,000	\$994,484	\$2,535,876	\$5,000	\$235,217	\$37,000
North field	\$388,051	\$884,485	\$2,609,087	\$0	\$183,938	\$0
Pittsfield	\$0	\$350,000	\$898,700	\$5,000	\$0	\$260,300
Salem	\$32,100	\$511,125	\$1,868,597	\$64,200	\$251,700	\$0
Scio	\$97,178	\$0	\$1,090,461	\$825,897	\$2,728,254	\$0
Superior	\$390,125	\$813,220	\$2,417,263	\$1,000	\$1,020,714	\$182,858
Webster	\$1,246,500	\$3,480,973	\$7,512,990	\$990,287	\$641,489	\$2,300
Grand Total	\$2,877,453	\$10,381,245	\$23,184,601	\$5,564,917	\$6,659,061	\$482,458





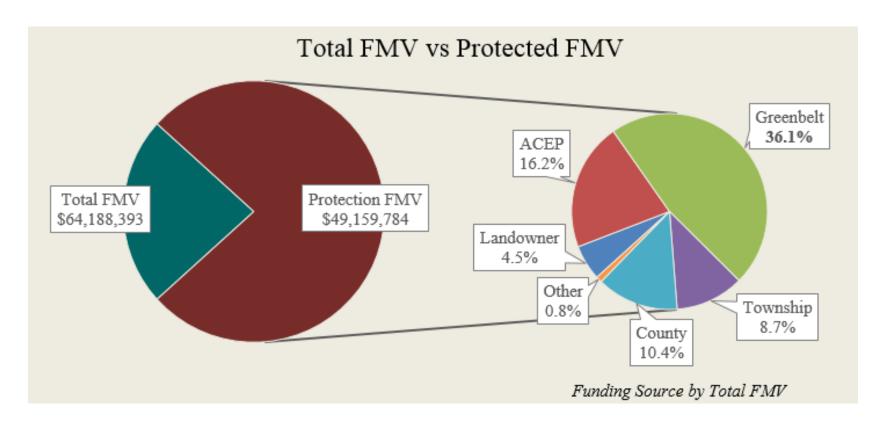




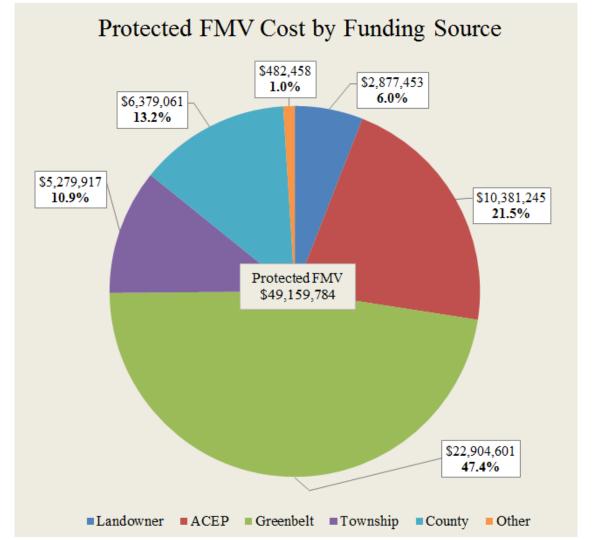






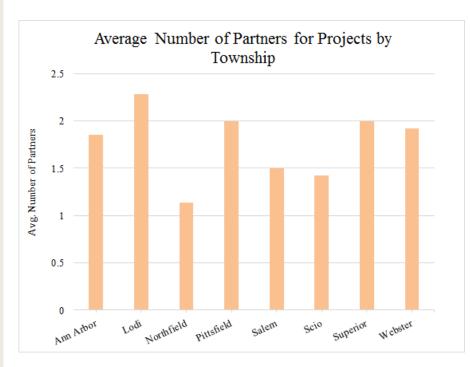








61 Greenbelt Projects by Township ■ Ann Arbor 14 ■ Lodi ■ Northfield ■ Pittsfield ■ Salem ■ Scio ■ Superior ■ Webster 4

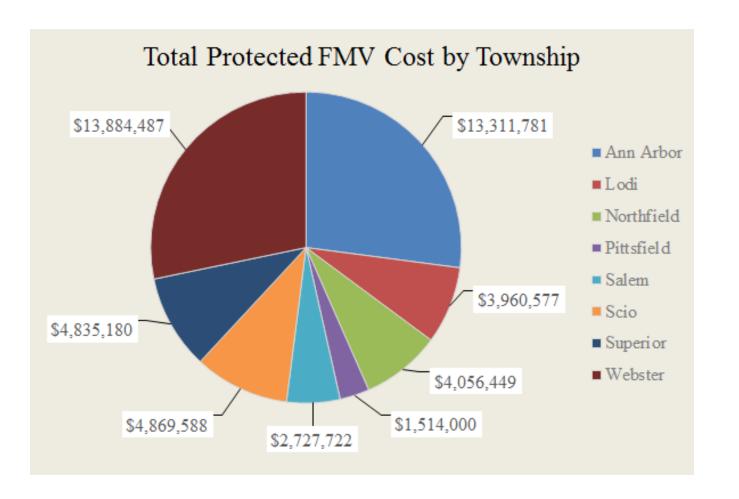




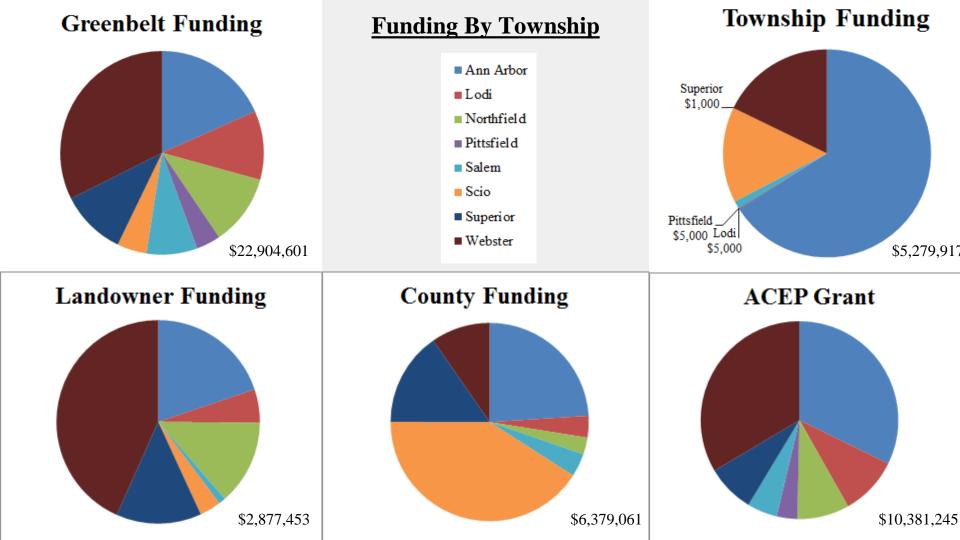
Matching Funds

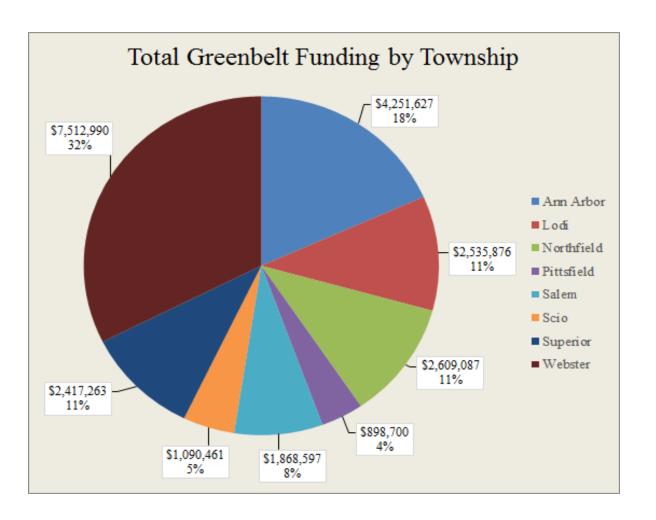




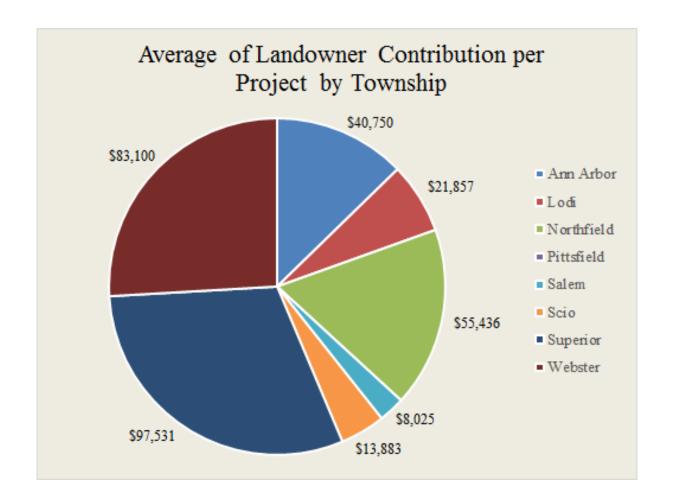






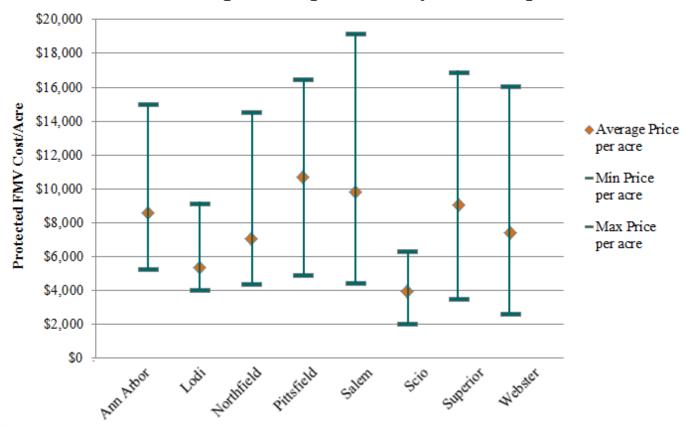




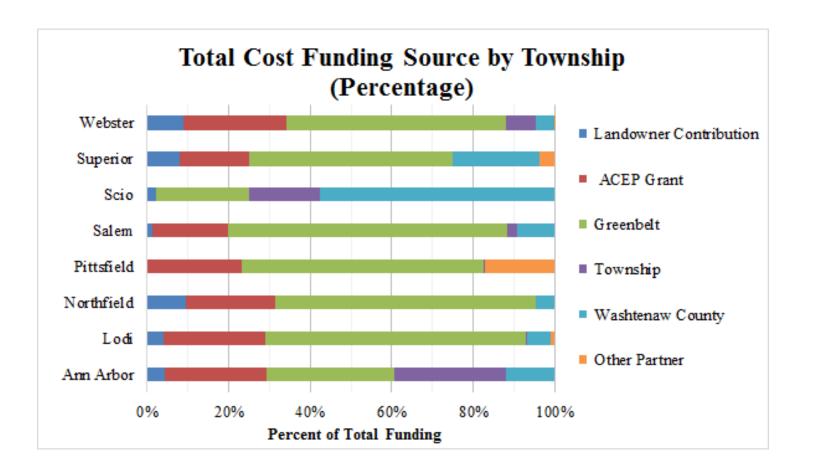




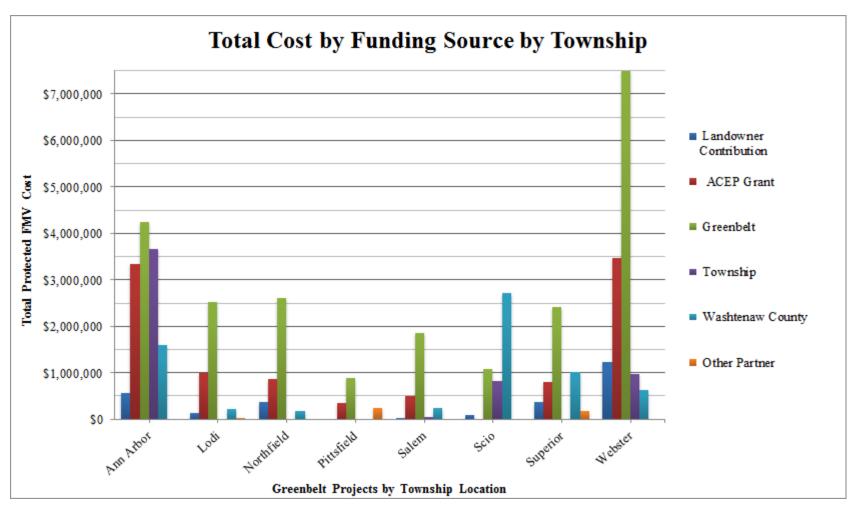
Average Cost per Acre by Township



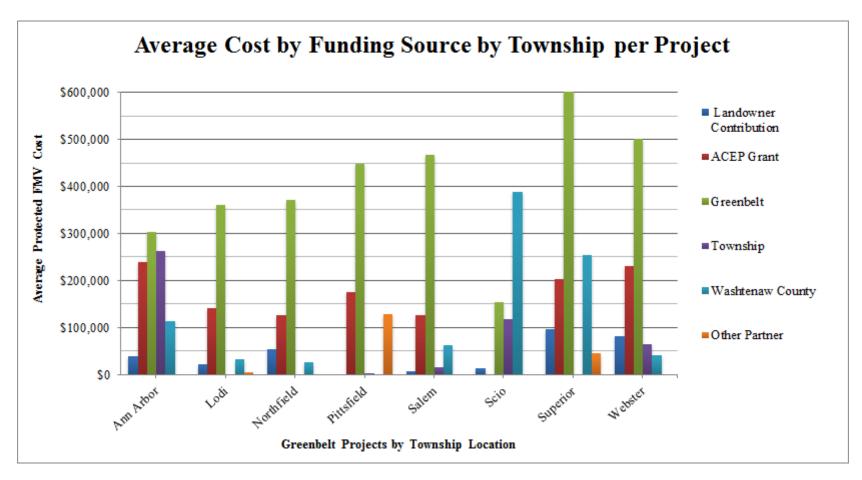




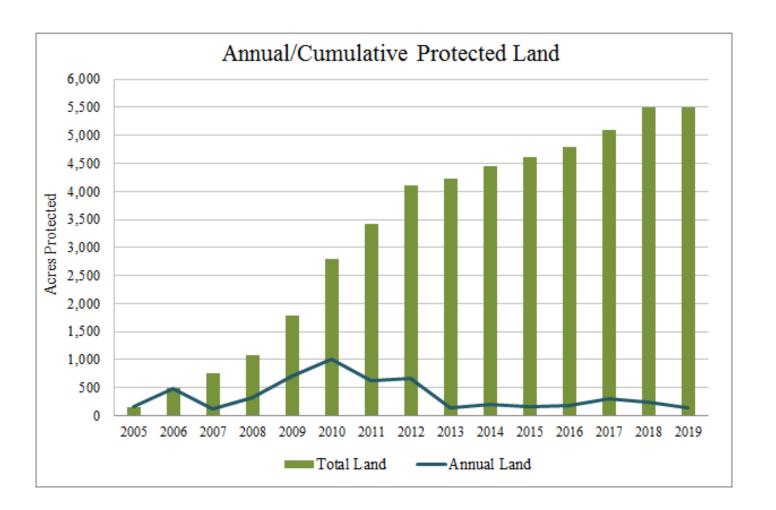














Total Acres by Township

