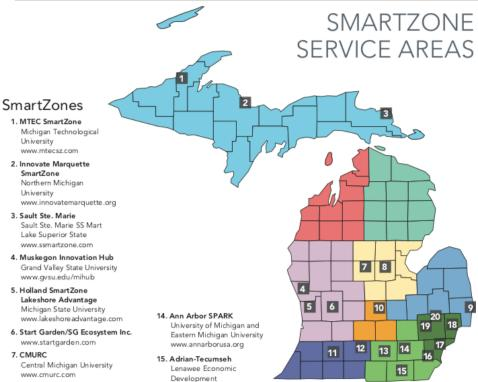
# Local Development Financing Authority (LDFA)



**Annual Report FY 2018** 

**July 1 – June 30** 

### Michigan's SmartZones<sup>SM</sup>



- www.cmurc.com
- 8. Midland SmartZone Midland Tomorrow
- www.midlandtomorrow.org 9. Port Huron St. Clair County EDA
- www.startunderground.com 10. Lansing Regional SmartZone/LEAP
- Michigan State University www.purelansing.com
- 11. Western Michigan University Homer Stryker M.D. School of Medicine

Western Michigan University www.med.wmich.edu

12. Battle Creek Unlimited

Western Michigan University and Kellogg Community College www.bcunlimited.org

13. Jackson Technology Park SmartZone Baker College, Jackson College, and Spring Arbor University www.enterprisegroup.org

19. Automation Alley

Lawrence Technological University and Oakland University Southfield Centrepolis www.automationalley.com www.ltucollaboratory.com www.southfieldcentrepolis.com

Oakland University-Rochester

www.oakland.edu/ouinc

17. TechTown

Wayne State University www.techtowndetroit.org

www.lenaweenow.org

Huron Township LDFA

www.hurontwpldfa.com

16. Pinnacle Aeropark

18. Macomb-OU INCubator

Oakland University-Macomb www.oakland.edu/macombouinc

#### REGIONS

- Upper Peninsula region
- Northwest region
- Northeast region
- West Michigan region
- East Central region
- East Michigan region
- South Central region

Detroit Metro region

- Southwest Michigan region
- Southeast Michigan region

- Created by PA 248 (2000)
- Specially created "technology parks" or geographic zones designed to spur growth of technology-related or research-oriented businesses and employment opportunities
- Provide services to facilitate commercialization of technologies emerging from Michigan universities and private companies



### SmartZone Activities

### Ann Arbor/Ypsilanti LDFA SmartZone<sup>SM</sup>

#### Allowable activities include, but are not limited to:

- Acceleration and Incubation Services:
  - Entrepreneurial training
  - Business and executive management mentoring/coaching
  - Business feasibility and planning
  - Technology assessments and protection support
  - SBIR/STTR assistance; grant writing
  - Incubator, wet lab and business accelerator space w/ shared services
  - Product development support
  - Market analysis
  - Introductions to sources of capital (and preparation)
- Creation of technology parks and infrastructure inside designated
   SmartZone boundaries
- Management talent recruitment and retention
- Technology mining and transfer from research entities and universities



## History Ann Arbor/Ypsilanti LDFA SmartZone<sup>SM</sup>

- Received SmartZone status on April 11, 2001
- Adoption of resolutions (AA and Ypsi) creating LDFA in June, 2002
- Appointment of LDFA Board
- LDFA Plan for AA/Ypsi SmartZone adopted in November, 2002
- Funding -- STATE funds distributed <u>locally</u>
  - TIF Boundaries essentially the existing DDA boundaries in each city
  - Financing mechanism allows "capture" of the <u>incremental</u> taxes for reinvestment within the boundaries of the authority
    - Ann Arbor Ypsilanti (
    - Capture of DDA increment takes precedence over the LDFA
    - LDFA funds used <u>exclusively</u> in Ann Arbor/Ypsilanti
- Initial SmartZone authorization: 2003-2018
- ➤ SmartZone 15-year extension: 2018-2033
  - Funding distribution LDFA funds used 90% in Ann Arbor, 10% in Ypsilanti as of 7/1/17
  - Relationship established with satellite SmartZone Adrian/Tecumseh M
  - 15-year strategic plan completed in August 2018



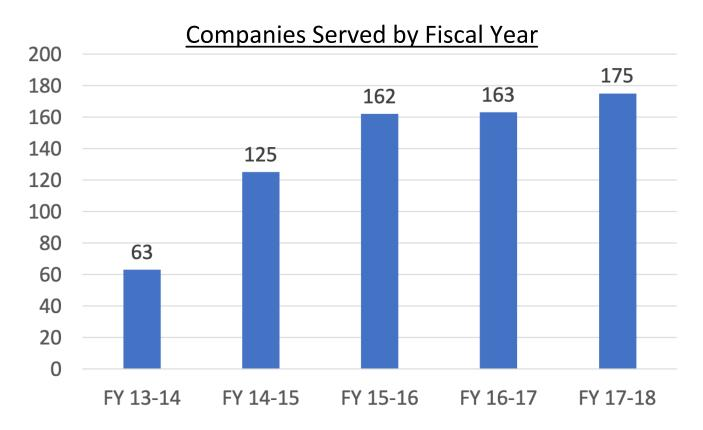
# Impact over Last 5 Years Ann Arbor/Ypsilanti LDFA SmartZone<sup>SM</sup>

- Represented a \$304MM Impact in the Ann Arbor region
- 2,389% of funding leveraged, not counting acquisitions
- Worked with more than 400 companies
- Those companies represent 2,913 tech sector jobs in the region
  - ➤ Net increase of 653.5 full-time equivalent employees from onset of SmartZone engagement in 2003



### Companies Served Increasing

Ann Arbor/Ypsilanti LDFA SmartZone<sup>SM</sup>



 New Starts: LDFA is still seeing growing numbers each year of new companies forming and requiring assistance

Ann Arbor/Ypsilanti

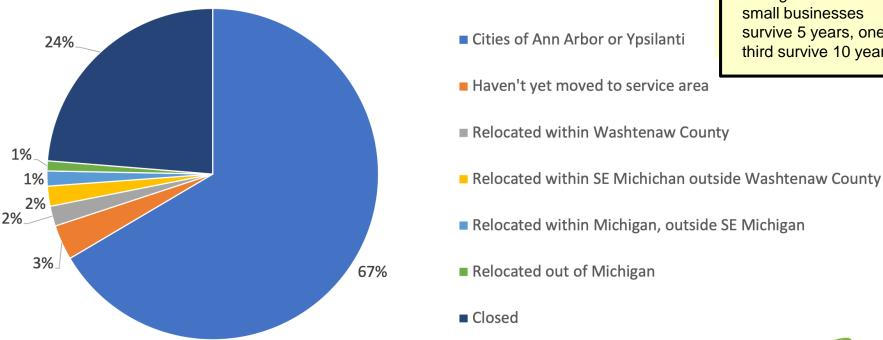
 Expanding Impact: LDFA has also evolved to support the overall tech ecosystem to indirectly help more established companies survive and grow

### Strong Retention of Start-Ups

Ann Arbor/Ypsilanti LDFA SmartZone<sup>SM</sup>

Early mentorship and funding are critical to improving the survival rate of start-ups for long-term success

### Status of 419 Companies Served in last 5 Fiscal Years



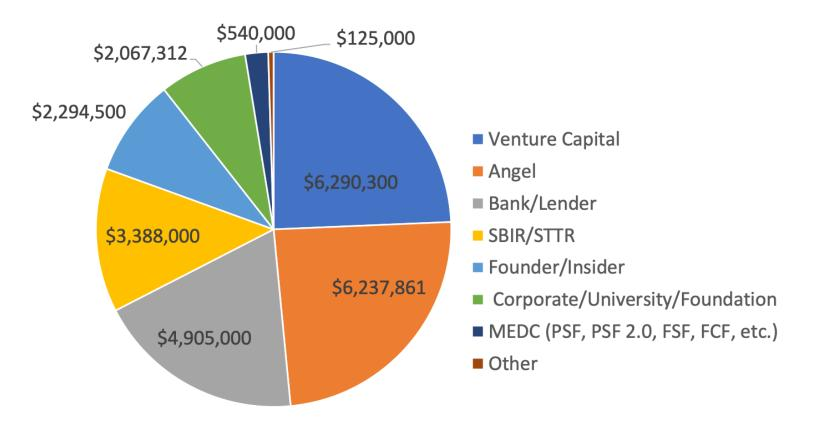
- 76% of companies initially served in 2013 are still in business today.
- SBA.gov states half of small businesses survive 5 years, one third survive 10 years.



### LDFA Funds Leveraged by Institutions & Investors

Ann Arbor/Ypsilanti LDFA SmartZone<sup>SM</sup>

### \$25.8M In Capital Raised in Fiscal Year 2018





### LDFA-Supported Success Stories

Ann Arbor/Ypsilanti LDFA SmartZone<sup>SM</sup>

### Duo Security

- Enterprise data breach prevention software
- Acquired in 2018 by Cisco for \$2.35 <u>billion</u>
- Previously raised \$121 million of private capital
- >700 employees globally, >400 in Ann Arbor area

### Groundspeed Analytics

- Data analytics company that allows insurance brokers, carriers to realize the advantage of their unstructured data.
- Raised \$30 million of private capital in 2018\*
- >40 employees in Ann Arbor area
- SPARK Entrepreneur Boot Camp 2015 Graduate



<sup>\*</sup>LDFA FY19, not included in prior slides' calculations and graphics

### LDFA Business Acceleration Services

#### Ann Arbor/Ypsilanti LDFA SmartZone<sup>SM</sup>

Investigative Pre-Seed Seed Early Stage Mid-Late Stage Exit

- Phase I screening for programmatic fit, review by advisors/ consultants; referral to Phase II
   Phase II in-depth evaluation to determine capability of business for consulting help in Phase III;
   50% outsourced to qualified subcontractors
- **Phase III** advance firms to seed stage; address strategic issues, help develop business plan/ schedule/budget, implementation of milestone plan; 100% outsourced to qualified subcontractors
- Education
  - Entrepreneurs Boot Camp
  - Business networking events
  - CEO Masterclass
  - SPARK.ed
- Executive in Residence –attract and retain C-level individuals in the community; leverage their experience to add value to client companies
- Intern Matching Funds Program matching funds to a qualified client to enable them to retain graduating university talent with competitive pay
- Digital Engagement Clinic accelerates a client's digital marketing efforts by employing interns
  who are simultaneously enrolled in a companion EMU practicum

Ann Arbor/Ypsilanti

### Other Supported Initiatives Ann Arbor/Ypsilanti LDFA SmartZone<sup>SM</sup>



#### **Mobility/Smart Cities**

- Business Development
- Collaboration with Local Mobility Centers
- Meeting of the Minds Ann Arbor Mobility Summit
- Mobility start-ups



Adrian/Tecumseh SmartZone Relationship

Lenawee now SPARK



### Contracted Services By SPARK Ann Arbor/Ypsilanti LDFA SmartZone<sup>SM</sup>

- Business accelerator services
- Incubator space: Seats for 65 start-up employees, or approx.
   18 tenants and "location" for virtual companies (SPARK Central, 330 E. Liberty)
  - Subsidized, short-term leases
  - Administrative support; internet services
  - Utilities and property taxes; insurance; maintenance
  - Meeting space
- Accounting: services to support agreement
- Marketing: addresses public relations, collateral materials and internet initiatives that support LDFA-funded programs and objectives



### LDFA FY2018 Metrics

### Ann Arbor/Ypsilanti LDFA SmartZone<sup>SM</sup>

- 130 companies received Business Accelerator services
  - 382 retained jobs <sup>---</sup> 478.3 current FTEs = 96.3 new jobs
- 25 companies utilized Entrepreneurial Boot Camp
  - 43.5 retained jobs → 44.5 current FTEs = 1 new job
- 81 companies were incubator tenants
  - 251 retained jobs → 389 current FTEs = 138 new jobs
  - 4 graduated to office space this year
- 89 educational programs and events hosted
  - 5,895 attendees (1,302 entrepreneurs)

Companies are served by a mix of programs, therefore jobs created by program contain overlapping figures.

Ann Arbor/Ypsilanti

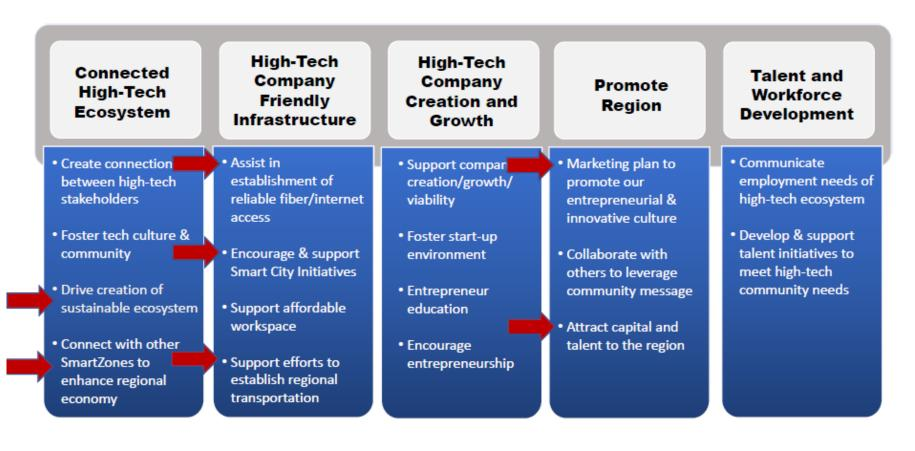
### LDFA Planning for the Future

Ann Arbor/Ypsilanti LDFA SmartZone<sup>SM</sup>



### Emerging Priorities for Sustainability of Tech Economy Ann Arbor/Ypsilanti LDFA SmartZone

Expand programs and infrastructure to support tech economy growth & sustainability post-SmartZone



### **LDFA Authority**

### Ann Arbor/Ypsilanti LDFA SmartZone<sup>SM</sup>

State of Michigan PA 248 (2000), PA 281(1986)

Agreement between AA and Ypsilanti Creating LDFA

AA/Ypsi LDFA
Development
and TIF Plan/

By-Laws Rights and obligations of cities and AA/Ypsi SmartZone Authority to facilitate commercialization of high tech activities.

Governs representation, proceedings, budget and financial records and dissolution of Authority.

Describes District boundaries, tax capture, source and use of tax revenues, persons receiving benefit, staging and timeliness.

Describes governance of Authority including membership, officers, records, meetings, and contracts.



### LDFA Board Members 2017-2018

### Ann Arbor/Ypsilanti LDFA SmartZone<sup>SM</sup>

- Board (9 members = 6 Ann Arbor + 3 Ypsilanti)
  - Heather Grisham (Entrepreneur, CFO) CHAIR
  - Laura Hayden (Entrepreneur) Vice Chair
  - Carrie Leahy (Attorney) Treasurer
  - Paula Sorrell (UM and former MEDC)
  - Stephen Rapundalo (Bio-Industry Assoc., CEO)
  - Graydon Krapohl (Council Member)
  - Joe Meyer (City)
  - Phil Tepley (SBDC)
  - Caryn Charter (EMU)
  - Tom Crawford (City of Ann Arbor) ex officio Recording Secretary
  - □ Bill Mayer (AA Spark) ex officio
  - □ Fred Molnar (MEDC) ex officio

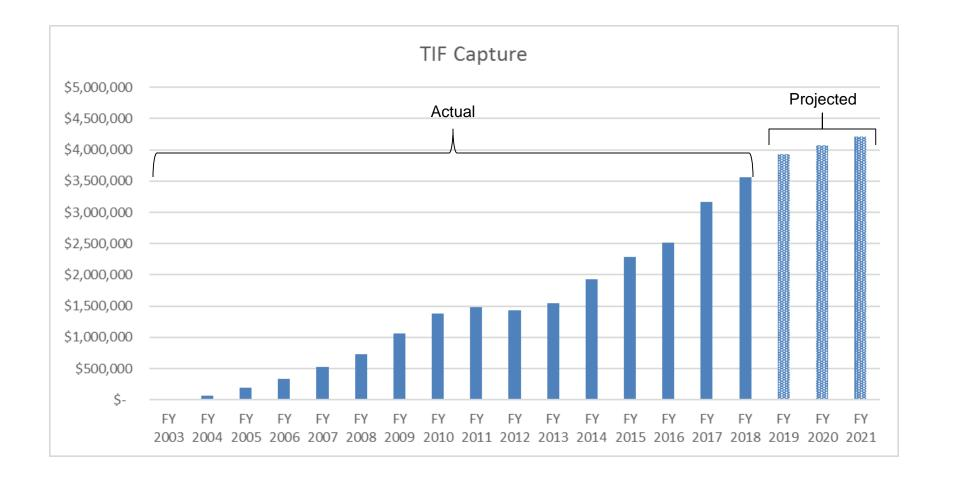
City of Ann Arbor

City of Ypsilanti



### LDFA Tax Capture (Actual and Projected)

### Ann Arbor/Ypsilanti LDFA SmartZone<sup>SM</sup>





# LDFA FY2016-FY2019 Ann Arbor/Ypsilanti LDFA SmartZone<sup>SM</sup>

	Actual	Actual	Actual	Budget
	FY2016	FY2017	FY2018	FY2019
REVENUES				
Tax Revenue	\$2,512,493	\$3,169,097	\$ 3,566,551	\$ 3,870,000
Miscellaneous Revenue	-	162,455	127,970	75,000
Investment Income	16,897	80	12,431	31,117
Total Revenue	\$2,529,390	\$3,331,632	\$ 3,706,952	\$ 3,976,117
EXPENDITURES				
SPARK Business Accelerator Direct Staffing	\$ 546,000	\$ 674,868	\$ 722,795	\$ 760,000
Phase II - Due Diligence	14,576	6,700	4,000	-
Phase III - Intensive Service	605,000	828,164	716,170	800,000
Micro Loan Program for Entrepreneurs	100,000	50,000	-	-
Education & Development Programs	33,268	99,156	-	-
Business Networking Events/Sponsorships	48,351	comb above	123,975	145,000
Bootcamp	47,000	47,500	47,500	50,000
Mobility Support	-	-	63,862	125,000
Internship Support & Talent Training	226,186	311,902	387,710	480,000
Business Software Access for Clients	17,361	16,857	23,115	25,000
SPARK Central Incubator Operating Exp	219,930	239,468	263,823	250,000
Incubator Expansion	300,000	-	108,238	50,000
Ypsilanti				
SPARK East Operating Exp	-	-	126,070	175,000
SPARK East Business Acceleration	-	-	20,835	175,000
Other (TBD)	-	-	65,500	37,000
Sub-Total	- 1	-	212,405	387,000
SPARK Accounting	95,000	104,000	117,000	123,000
Marketing	156,085	139,670	214,435	300,000
Legal & Admin Support	57,716	59,587	63,559	69,100
Professional Services	-	27,256	37,300	-
Strategic Initiatives	-	-	-	750,000
Total Operating Expenditures	\$2,466,473	\$2,605,128	\$ 3,105,887	\$ 4,314,100
Net Increase (Use) of Fund Balance	\$ 62,917	\$ 726,504	\$ 601,065	\$ (337,983)
Notes:				
	\$1,469,774	\$2,196,278	\$ 2,797,343	\$ 2,459,360
Ending Fund Balance Admin/OH provision	⊋ 1,405,774	32,130,270	4,131,543	\$ 2,433,300
20% Limit	\$ 502,499	\$ 633,819	\$ 713,310	\$ 774,000
Actual/Projected	\$ 320,982	\$ 383,371	\$ 418,103	\$ 460,357



**Outstanding Debt** (principal & interest) \$0.

