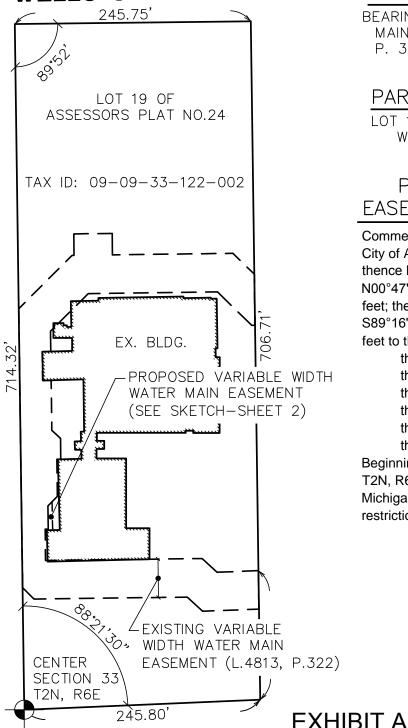
### ANN ARBOR SCHOOLS-BURNS PARK-OVERALL PARCEL

PROPOSED EASEMENT ON PARCEL OF LAND LOCATED IN THE NE 1/4 OF SECTION 33, T2S, R6E, CITY OF ANN ARBOR, WASHTENAW COUNTY, MICHIGAN.

### WELLS ST. (66'WIDE)



#### BASIS OF BEARING

BEARINGS ARE BASED ON EXISTING WATER MAIN EASEMENT RECORDED IN L. 4813, P. 322, WASHTENAW COUNTY RECORDS

#### PARCEL LEGAL DESCRIPTION

LOT 19 OF ASSESSOR'S PLAT NO. 24, WASHTENAW COUNTY RECORDS.

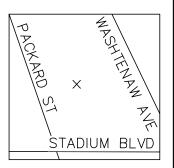
# PROPOSED WATER MAIN EASEMENT LEGAL DESCRIPTION

Commencing at the Center of Section 33, T2N, R6E, City of Ann Arbor, Washtenaw County, Michigan; thence N87°33'26"E 245.80 feet; thence N00°47'49"W 134.45 feet; thence S87°46'57"W 43.13 feet; thence N47°13'03"W 21.08 feet; thence S89°16'04"W 163.01 feet; thence N00°43'56"W 31.49 feet to the Point of Beginning;

thence continuing N00°43'56"W 1.17 feet thence N89°16'04"E 3.16 feet; thence N00°43'56"W 24.19 feet; thence N45°00'00"E 6.04 feet; thence S01°25'31"E 29.48 feet;

thence S88°34'29"W 7.84 feet to the Point of Beginning. Being a part of the NE 1/4 of Section 33, T2N, R6E, City of Ann Arbor, Washtenaw County, Michigan. Being subject to any easements and restrictions of record, if any.








CONSULTING

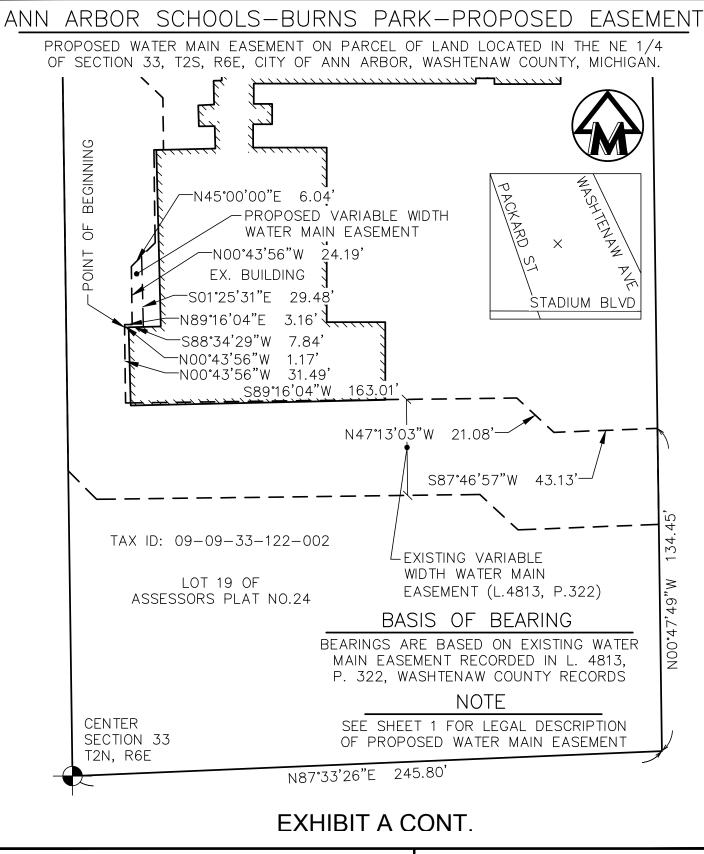
3815 Plaza Drive Ann Arbor, Michigan 48108 (734) 995-0200 • www.midwesternconsulting.com Land Development • Land Survey • Institutional • Municipal Wireless Communications • Transportation • Landfill Services BURNS PARK ELEMENTARY SCHOOL PROPOSED WATER MAIN EASEMENT

DATE: 06/08/18 JOB NO.: **17129** 



SHEET 1 OF 2







## MIDWESTERN

CONSULTING

3815 Plaza Drive Ann Arbor, Michigan 48108 (734) 995-0200 • www.midwesternconsulting.com Land Development • Land Survey • Institutional • Municipal Wireless Communications • Transportation • Landfill Services BURNS PARK ELEMENTARY SCHOOL PROPOSED WATER MAIN EASEMENT

DATE: 06/08/18 JOB NO.: **17129** 

SCALE: 1"= 40'

SHEET 2 OF 2