

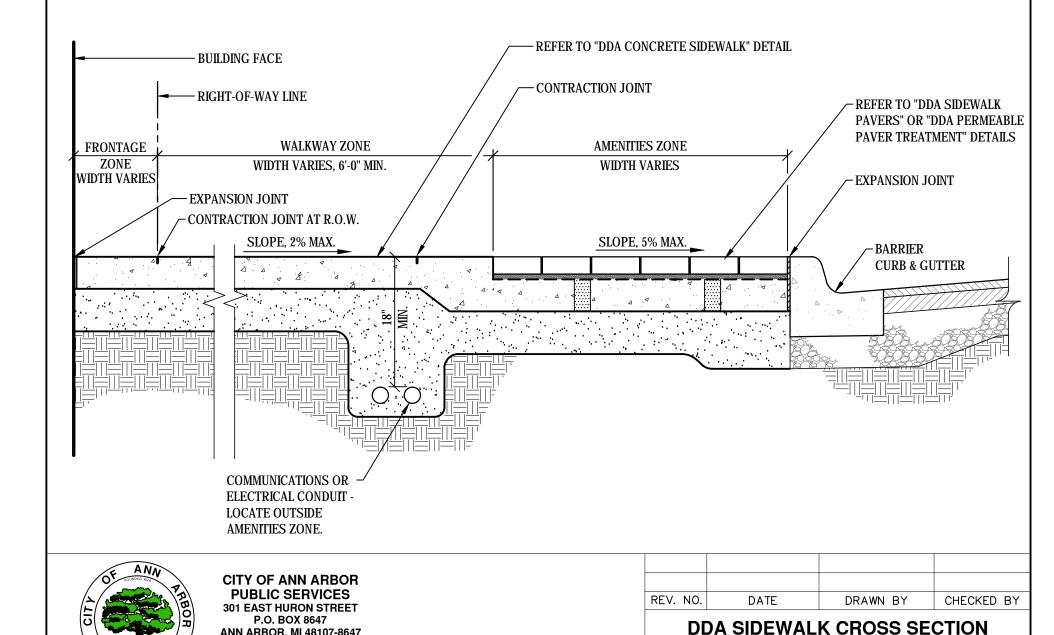
255

1. REFER TO SITE PLAN FOR PROJECT SPECIFIC TYPES & LIMITS OF SURFACE MATERIALS.

ANN ARBOR, MI 48107-8647 734-794-6410

www.a2gov.org

2. CROSS SLOPES IN AMENITIES ZONE SHALL NOT EXCEED 5% WITHOUT APPROVAL OF ENGINEER.



DR. SGJJR

SCALE N.T.S.

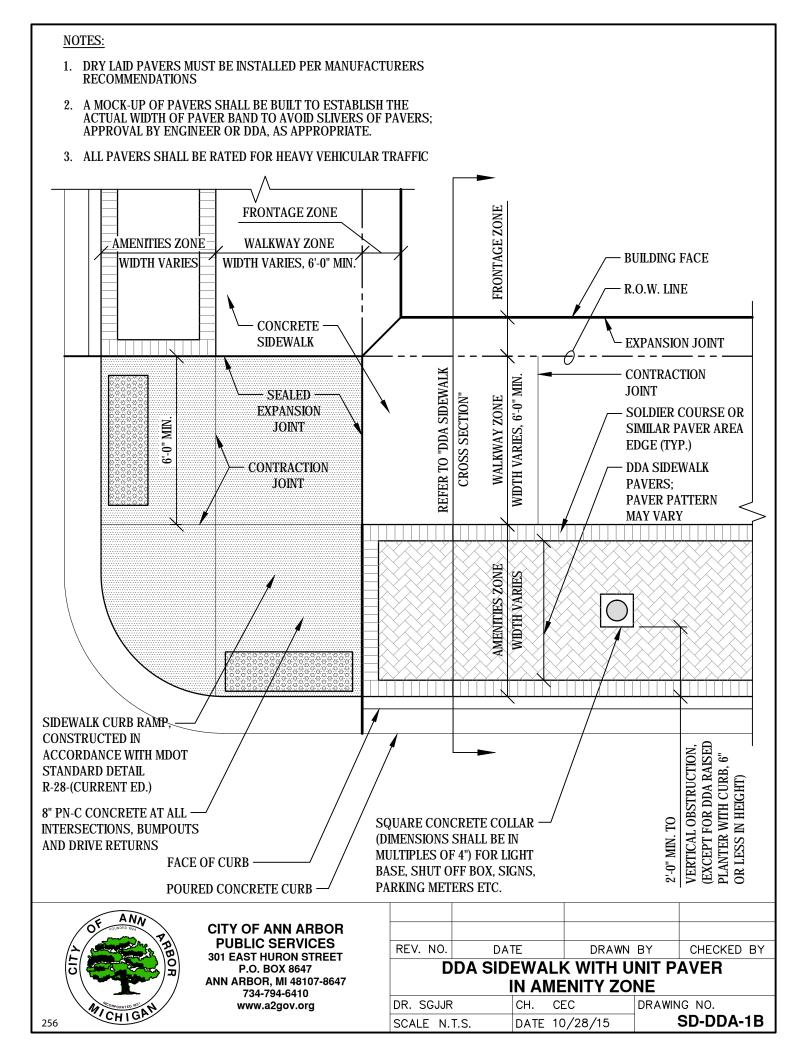
CH.

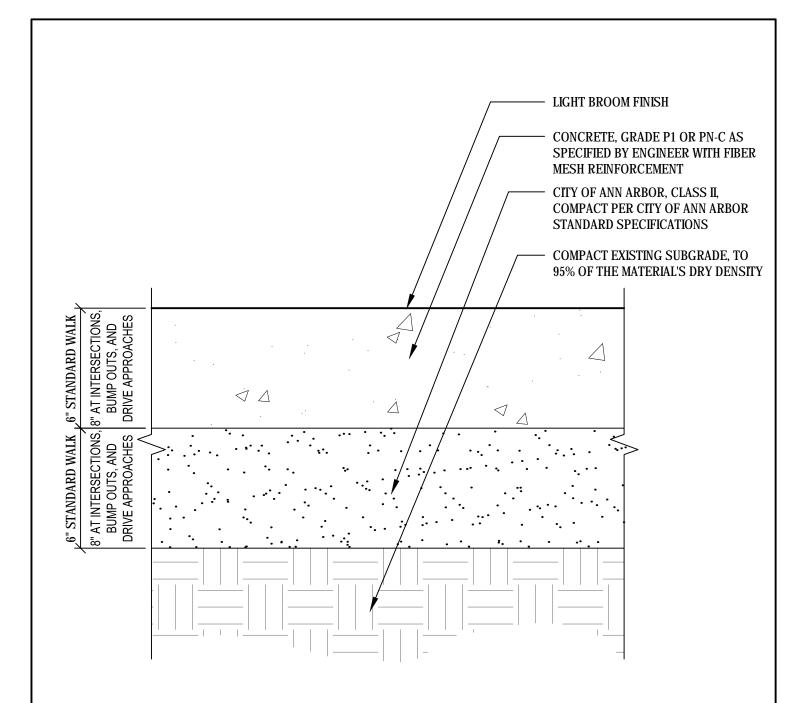
CEC

DATE 10/28/15

DRAWING NO.

SD-DDA-1A





- 1. CONTRACTOR TO CONSTRUCT ALL SIDEWALKS, SIDEWALK RAMPS, CURBS, AND ALL OTHER CONCRETE ITEMS WITHIN A.D.A.A.G. COMPLIANCE.
- 2. ALL SIDEWALK CURB RAMPS SHALL BE CONSTRUCTED IN ACCORDANCE WITH MDOT STANDARD DETAIL R-28-I.



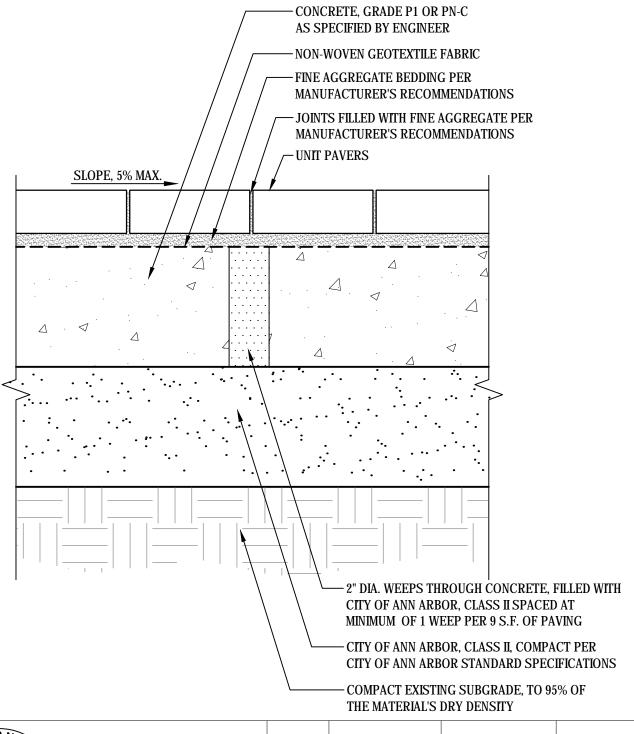
CITY OF ANN ARBOR PUBLIC SERVICES 301 EAST HURON STREET P.O. BOX 8647 ANN ARBOR, MI 48107-8647 734-794-6410 www.a2gov.org

REV. NO.	DATE	DRAWN BY	CHECKED BY

DDA CONCRETE SIDEWALK

DR. SGJJR	CH. CFC	DRAWING NO.
	DATE 10/28/15	SD-DDA-2

- 1. DRY LAID PAVERS MUST BE INSTALLED PER MANUFACTURER'S RECOMMENDATIONS
- 2. A MOCK-UP OF PAVERS SHALL BE BUILT TO ESTABLISH THE ACTUAL WIDTH OF PAVER BAND TO AVOID SLIVERS OF PAVERS: APPROVAL BY DDA
- 3. ALL PAVERS SHALL BE RATED FOR HEAVY VEHICULAR TRAFFIC





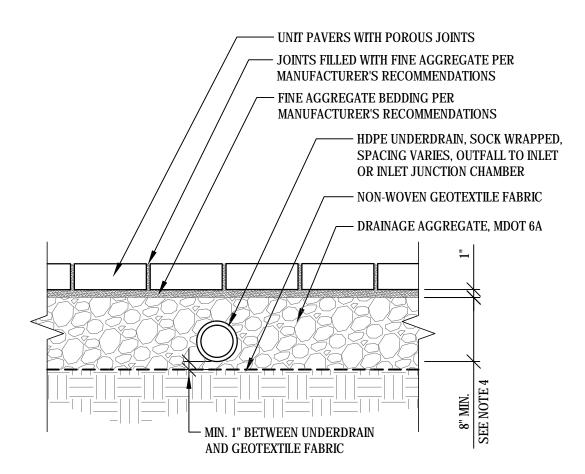
CITY OF ANN ARBOR PUBLIC SERVICES 301 EAST HURON STREET P.O. BOX 8647 ANN ARBOR, MI 48107-8647 734-794-6410 www.a2gov.org

REV. NO.	DATE	DRAWN BY	CHECKED BY

DDA SIDEWALK PAVERS

DR. SGJJR	CH. CEC	DRAWING NO.
SCALE N.T.S.	DATE 10/28/15	SD-DDA-3

- 1. DRY LAID PAVERS MUST BE INSTALLED PER MANUFACTURER'S RECOMMENDATIONS
- 2. A MOCK-UP OF PAVERS SHALL BE BUILT TO ESTABLISH THE ACTUAL WIDTH OF PAVER BAND TO AVOID SLIVERS OF PAVERS; APPROVAL BY ENGINEER
- 3. ALL PAVERS SHALL BE RATED FOR HEAVY VEHICULAR TRAFFIC
- 4. DRAINAGE AGGREGATE LAYER MAY BE THICKER TO ACCOMMODATE ADDITIONAL STORM WATER STORAGE OR VEHICULAR DESIGN LOADS



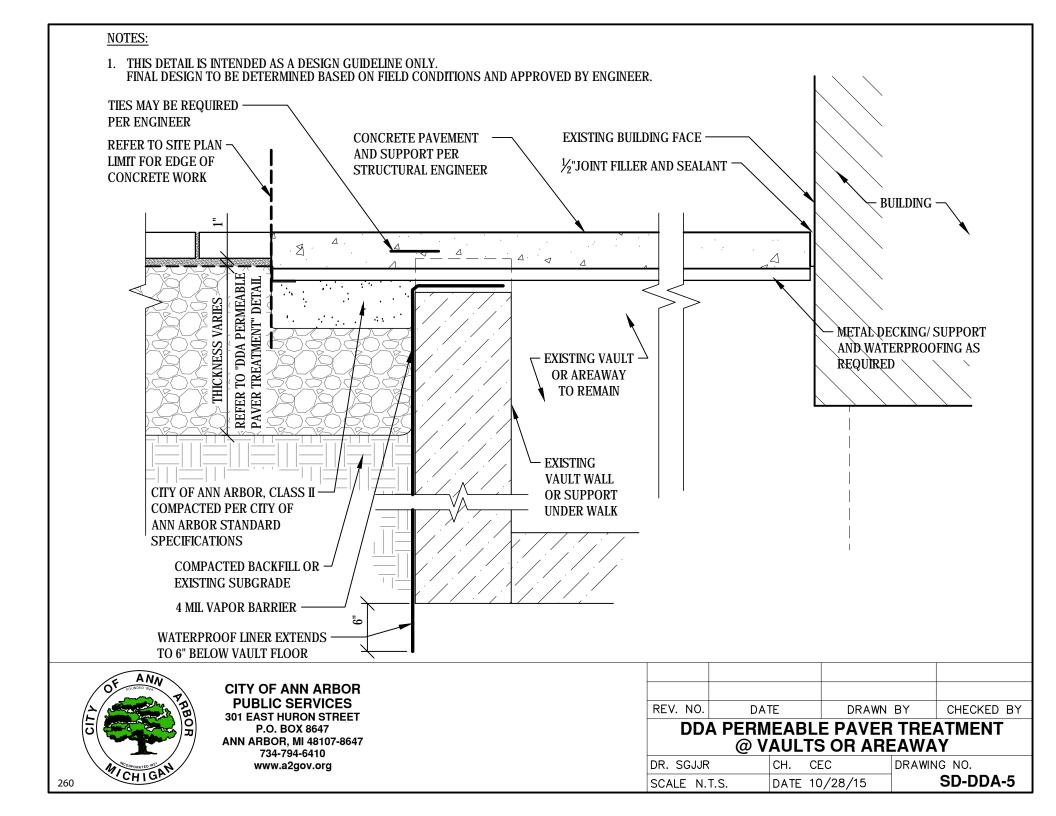


CITY OF ANN ARBOR PUBLIC SERVICES 301 EAST HURON STREET P.O. BOX 8647 ANN ARBOR, MI 48107-8647 734-794-6410 www.a2gov.org

REV. NO.	DATE	DRAWN BY	CHECKED BY

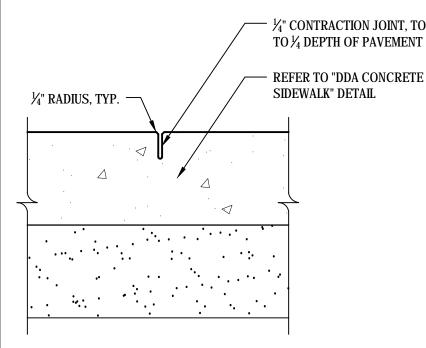
DDA PERMEABLE PAVER TREATMENT

DR. SGJJR	CH.	CEC	DRAWING NO.
SCALE N.T.S.	DATE	10/28/15	SD-DDA-4



GENERAL NOTES:


- 1. DESIGN MAY UTILIZE TOOLED OR SAW-CUT CONTRACTION JOINT. PLANS MUST INDICATE SELECTION OF JOINT TYPE. PROJECT MUST HAVE EITHER JOINT TYPE, BUT NOT BOTH.
- 2. CONTRACTOR TO PROVIDE MOCK UP OF PAVING FINISH, COLOR AND JOINTING FOR CITY APPROVAL, PRIOR TO INSTALLING SIDEWALKS

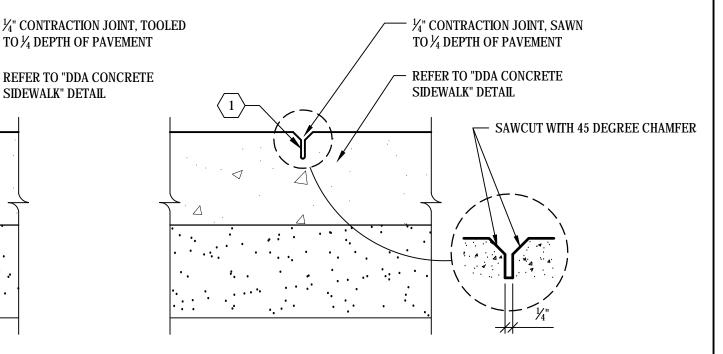


NOTE:

1. TOOLED CONTRACTION TO HAVE 1/4" RADIUS AT SURFACE OF JOINT

TOOLED CONTRACTION JOINT





NOTE:

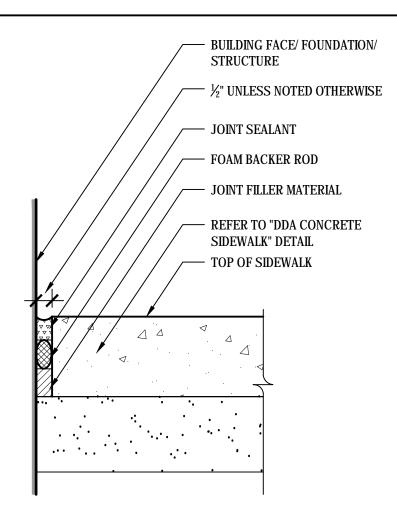
- 1. CHAMFERED CONTRACTION JOINT MAY BE SAWCUT AS SOON AS THE CONCRETE HAS HARDENED SUFFICIENTLY TO PREVENT RAVELING OF THE CONCRETE AT THE EDGES.
- 2. A FORM OR GUIDE IS REQUIRED TO BE USED ON ALL CHAMFERED CONTRACTION JOINTS THAT ARE ARCS. ARC JOINTS ARE TO BE SAWCUT TO A TRUE EVEN CONTINUOUS RADIUS WITHOUT IRREGULARITIES.

SAW-CUT CONTRACTION JOINT

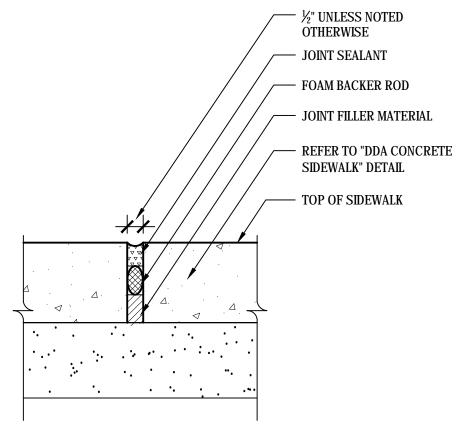
REV. NO.	DATE	DRAWN BY	CHECKED BY

DDA SIDEWALK - CONTRACTION JOINT

DR. SGJJR	CH.	CEC	DRAWING NO.
SCALE N.T.S.	DATE	10/28/15	SD-DDA-6



CONCRETE TO BUILDING FACE, FOUNDATION, OR STRUCTURE



CONCRETE TO CONCRETE SIDEWALK

NOTE:

- 1. ALL EXPANSION JOINTS TO BE SEALED IN DDA DISTRICT
- 2. DOWELED SEALED EXPANSION JOINTS INCLUDING BARS AND SLEEVES ARE INCIDENTAL TO PAVEMENT PAY ITEMS.



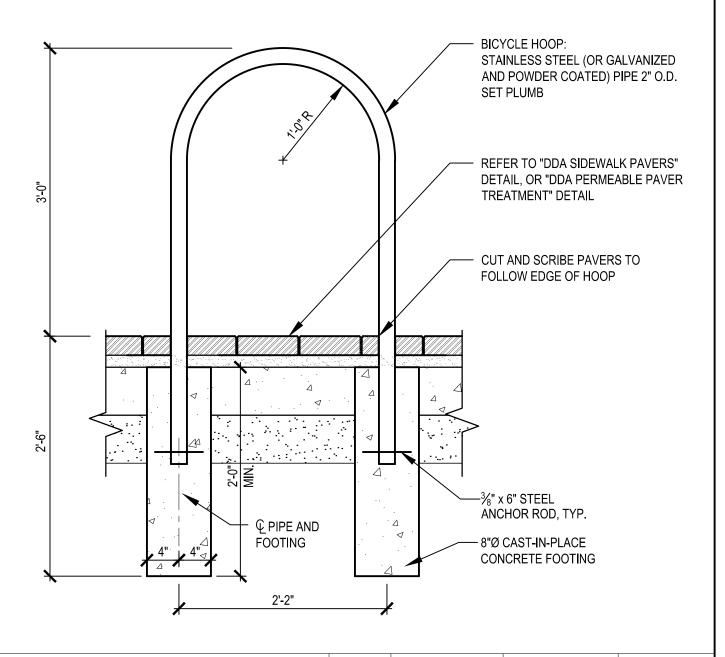
CITY OF ANN ARBOR PUBLIC SERVICES 301 EAST HURON STREET P.O. BOX 8647 ANN ARBOR, MI 48107-8647 734-794-6410 www.a2gov.org

REV. NO.	DATE	DRAWN BY	CHECKED BY	
DDA SIDEWALK - SEALED EXPANSION JOINT				

<u> </u>		
DR. SGJJR	CH. CEC	DRAWING NO.
SCALE N.T.S.	DATE 10/28/15	SD-DDA-7

BICYCLE HOOP NOTES:

- TO BE USED ONLY FOR DDA SIDEWALK PAVERS OR DDA PERMEABLE PAVER TREATMENTS
- 2. LOCATE AND GROUP BICYCLE HOOPS IN THE AMENITY ZONE.
- 3. BIKE HOOPS TO BE A MINIMUM OF 2'-10" FROM BACK OF CURB WHEN PERPENDICULAR TO CURB. AND 2'-0" WHEN PARALLEL.
- 4. REFER TO ANN ARBOR DOWNTOWN STREET DESIGN MANUAL FOR ADDITIONAL LAYOUT GUIDELINES.





CITY OF ANN ARBOR PUBLIC SERVICES 301 EAST HURON STREET P.O. BOX 8647 ANN ARBOR, MI 48107-8647 734-794-6410 www.a2gov.org

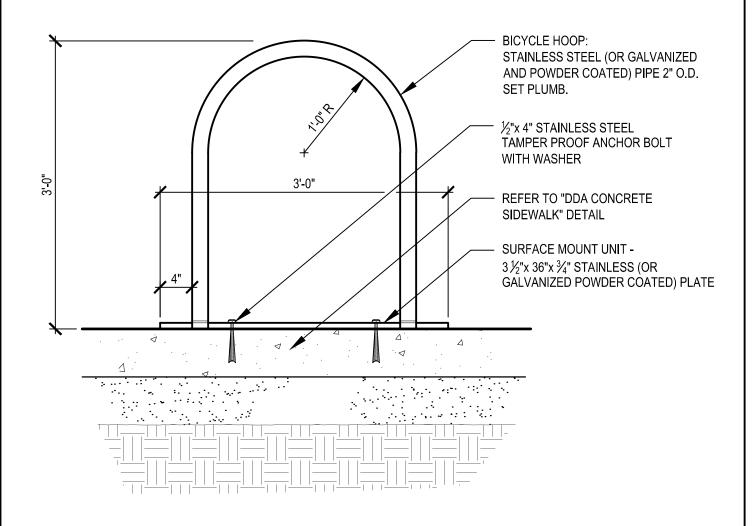
REV. NO.	DATE	DRAWN BY	CHECKED BY

DDA BIKE HOOP - EMBEDDED

DR. SGJJR	CH. CEC	DRAWING NO.
SCALE N.T.S.	DATE 10/28/15	SD-DDA-8

BICYCLE HOOP NOTES:

- 1. TO BE USED ONLY FOR DDA CONCRETE SIDEWALK SURFACES
- LOCATE AND GROUP BICYCLE HOOPS IN THE AMENITY ZONE.
- 3. BIKE HOOPS TO BE MINIMUM OF 2'-10" FROM BACK OF CURB WHEN PERPENDICULAR TO CURB, AND 2'-0" WHEN PARALLEL.
- 4. REFER TO ANN ARBOR DOWNTOWN STREET DESIGN MANUAL FOR ADDITIONAL LAYOUT GUIDELINES.





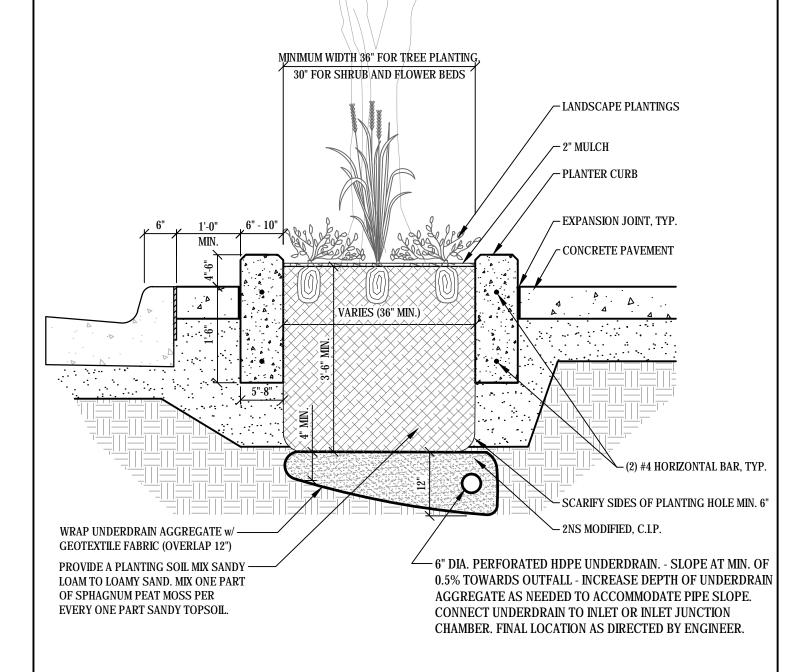
CITY OF ANN ARBOR PUBLIC SERVICES 301 EAST HURON STREET P.O. BOX 8647 ANN ARBOR, MI 48107-8647 734-794-6410 www.a2gov.org

REV. NO.	DATE	DRAWN BY	CHECKED BY

DDA BIKE HOOP - SURFACE MOUNTED

DR. SGJJR	CH.	CEC	DRAWING NO.
SCALE N.T.S.	DATE	10/28/15	SD-DDA-9

- 1. CONTRACTOR TO EXCAVATE ENTIRE PLANTING AREA. EXISTING SOIL MATERIAL TO BE DISPOSED OF OFF-SITE AT NO ADDITIONAL COST TO OWNER
- 2. RAISED PLANTÉR MAY INTEGRATE PLANTER BOX WALL PER ANN ARBOR DOWNTOWN STREET DESIGN MANUAL, ON SIDEWALK SIDE.
- 3. LENGTH OF PLANTER WITH CURB MAY VARY; MUST MEET SOIL VOLUME REQUIREMENTS IN ANN ARBOR DOWNTOWN STREET DESIGN MANUAL FOR TREE PLANTING.
- 4. IN NO CASE SHALL UNDERDRAIN BE INSTALLED AT A SLOPE LESS THAN 0.5% OR AT A DEPTH OF LESS THAN 3.25' BELOW TOP IF PAVEMENT.



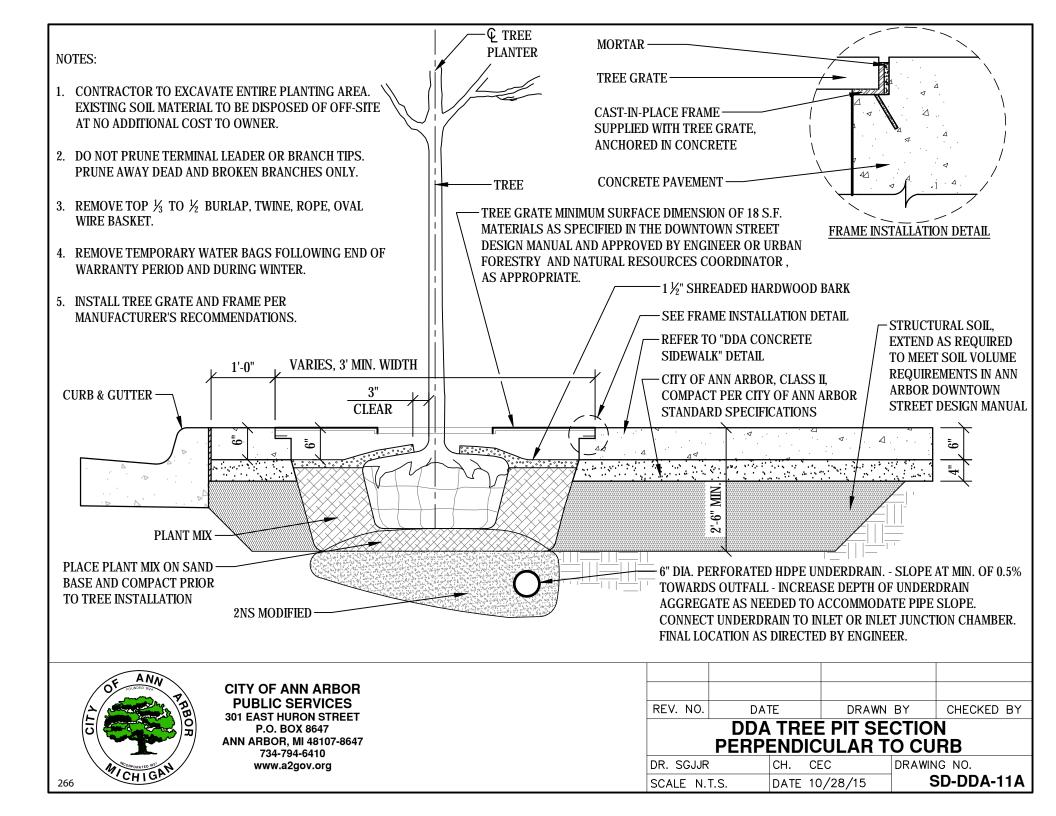


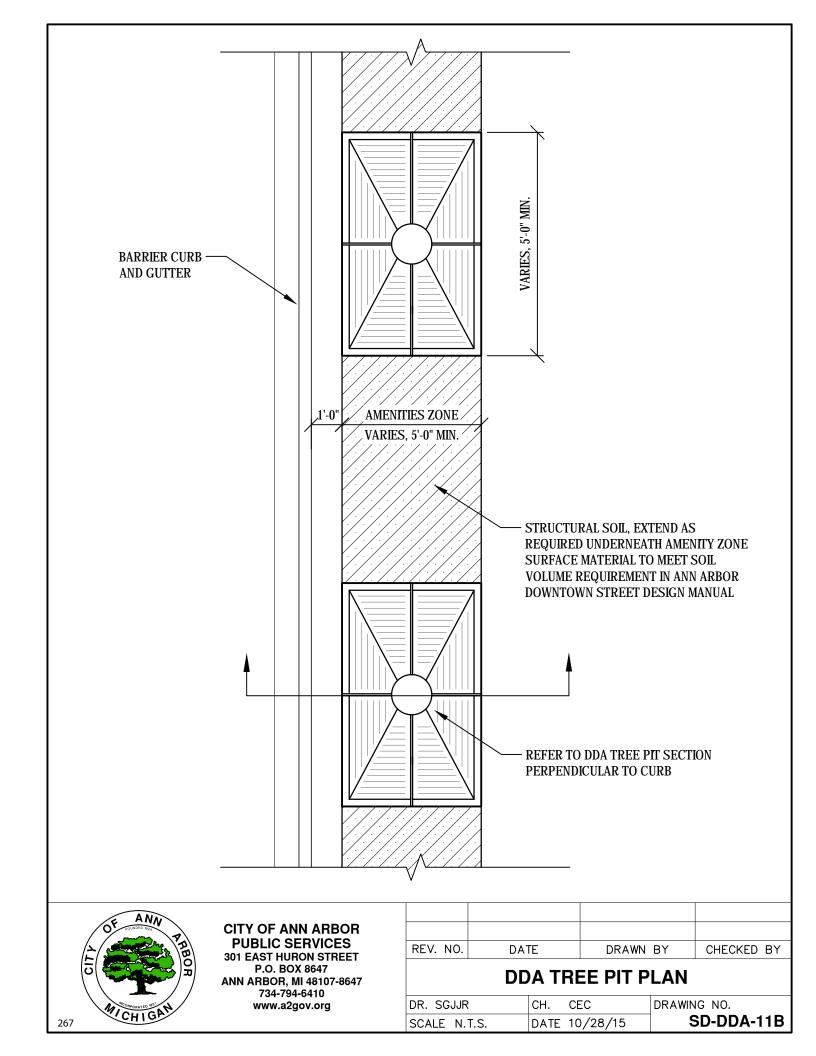
CITY OF ANN ARBOR PUBLIC SERVICES 301 EAST HURON STREET P.O. BOX 8647 ANN ARBOR, MI 48107-8647 734-794-6410 www.a2gov.org

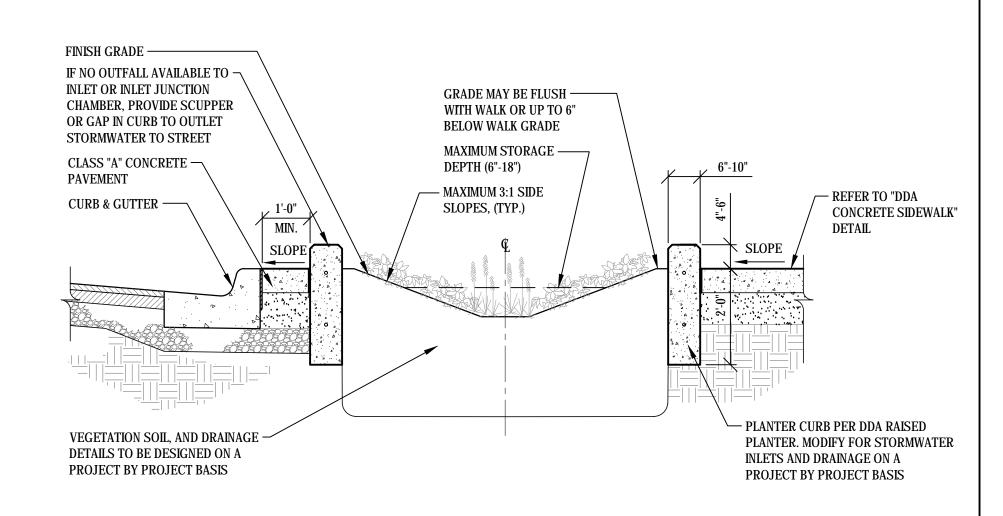
REV. NO.	DATE	DRAWN BY	CHECKED BY

DDA RAISED PLANTER WITH CURB

DR. SGJJR	сн.	CEC	DRAWING NO.
SCALE N.T.S.	DATE	10/28/15	SD-DDA-10









CITY OF ANN ARBOR PUBLIC SERVICES 301 EAST HURON STREET P.O. BOX 8647 ANN ARBOR, MI 48107-8647 734-794-6410 www.a2gov.org

REV. NO.	DATE	DRAWN BY	CHECKED BY

DDA VEGETATED SWALE / RAIN GARDEN ADJACENT TO SIDEWALK

DR. SGJJR	CH. CEC	DRAWING NO.
SCALE N.T.S.	DATE 10/28/15	SD-DDA-12

