

City of Ann Arbor PLANNING & DEVELOPMENT SERVICES — PLANNING SERVICES

301 E. Huron Street | P.O. Box 8647 | Ann Arbor, Michigan 48107-8647 p. 734.794.6265 | f. 734.994.8312 | planning@a2gov.org

ANN ARBOR HISTORIC DISTRICT COMMISSION APPLICATION

Section 1: Property Being Reviewed and Ownership Information			
Address of Property: 301 S Main St Ann Arbor 48104			
Historic District: City of Ann Arbor			
Name of Property Owner (If different than the applicant):			
Reza Rahmani			
Address of Property Owner: 10727 Allen Rd Brownstown Twp			
Daytime Phone and E-mail of Property Owner: (734) 479-4747			
Signature of Property Owner: Date: 9/23/14			
Section 2: Applicant Information			
Name of Applicant: Sam Kafaei/KBG Kafaei Building Group LLC			
Address of Applicant: 8132 Creek Bend Dr Ypsilanti 48197			
Daytime Phone: (734) 660-2266 Fax: (734) 527-6004			
E-mail: sam@kafaeibuildinggroup.com			
Applicant's Relationship to Property:ownerarchitectcontactor _X_other			
Signature of applicant: Sam Kafeei Date: 9/23/14			
Section 3: Building Use (check all that apply)			
Residential Single Family Multiple Family Rental			
X_ Commercial Institutional			
Section 4: Stille-DeRossett-Hale Single State Construction Code Act (This item MUST BE INITIALED for your application to be PROCESSED)			
Public Act 169, Michigan's Local Historic Districts Act, was amended April 2004 to include the following language: "the applicant has certified in the application that the property where the work will be undertaken has, or will have before the proposed completion date, a a fire alarm or smoke alarm complying with the requirements of the Stille-DeRossett-Hale Single State Construction Code Act, 1972 PA 230, MCL 125.1501 to 125.1531."			
Please initial here:			

Section 5: Description of Proposed Changes (attach a	additional sheets as necessary)
1. Provide a brief summary of proposed changes. <u>Nature</u> and west storefront with bronze aluminum system. The original over the owner's budget.	We are proposing to change the three bay windows on the north product by the AE firm is extraordinary expensive and
	ay windows are deteriorated and wood framing around them are routed. ed many contractor to refurbish the narrow system and due to the level
3. What are the reasons for the proposed changes? because of the wooden frame around the windows and under the worse as the years go by.	Currently the building is under major construction and ne trims are deteriorating it needs to be replaced, and would only get
4. Attach any additional information that will further extraction that will further extractions attachments here. Existing pictures.	explain or clarify the proposal, and indicate
5. Attach photographs of the existing property, inclu- photos of proposed work area.	ding at least one general photo and detailed
STAFF USE (<u>ONLY</u>
Date Submitted: Project No.: HDC	
Pre-filing Staff Reviewer & Date:	
Application Filing Date:	Action:HDC COAHDC Denial
Staff signature:	HDC NTP Staff COA
Comments:	



















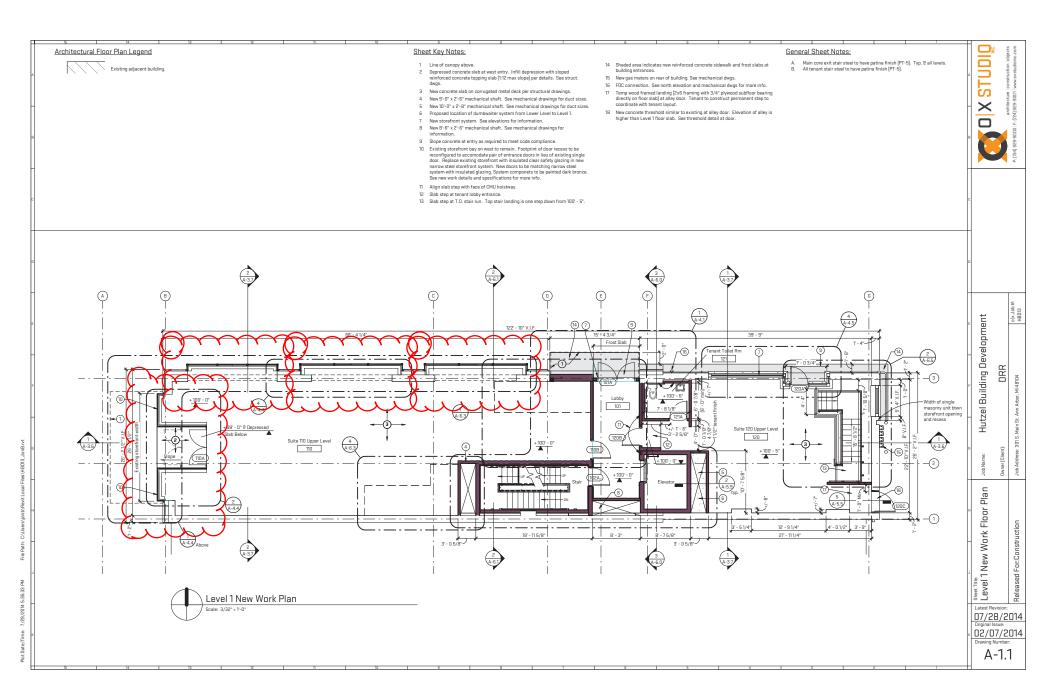












HUTZEL BUILDING DEVELOPMENT

301 SOUTH MAIN STREET, ANN ARBOR, MI 48104

ARCHITECT O X STUDIO

308 SOUTH STATE STREET #30, ANN ARBOR, MI 48104

PHONE: 734.929.9000 FAX: 724.929.9001

CONTRACTOR

KAFAEI BUILDING GROUP

8132 CREEK BEND DRIVE, YPSILANTI, MI 48197 PHONE: 734.660.2266 FAX: 734.547.5591

A. TUBELITE VERSATHERM STOREFRONT 1 3/4"x4 1/2" B. TUBELITE T14000 STOREFRONT 2"x4 1/2" C. TUBELITE MEDIUM STILE DOORS D. TUBELITE CUSTOM DOORS

FIN	VISH SCHEDULE	
0	MILL FINISH	DESCRIPTION:
\circ	CLEAR ANODIZED	
•	DARK BRONZE ANODIZED	
0	PAINT	
0	OTHER -	

DESIGN CRITERIA	
WIND LOADS CODE/STANDARD: N/A WIND SPEED: N/A IMPORTANCE FACTOR: N/A EXPOSURE CATEGORY: N/A	ALLOWABLE DEFLECTION L/N/A MAXIMUM
MEAN ROOF HEIGHT: N/A DESIGN PRESSURE (PSF) TYPICAL WALL: N/A CORNER ZONES: N/A SNOW LOAD: N/A	NOTES: DESIGN CRITERIA REFERENCED ON S0-01A

ABBRE'	VIATIONS		
	STEEL IN SECTION		PLYWOOD
	DIMENSIONED LUMBER		BATT INSULATION
4 A 4 A	CONCRETE		GLAZED TILE
	CONCRETE BLOCK		GYPSUM BOARD
	FINISHED WOOD		SHIM PACK
	CAULKING		RIGID INSULATION
	ALUMINUM		PLASTIC LAMINATE
	DENOTES BLOCKING OR NECESSARILY ONE PIECE	•	ONTINUOUS, NOT
	DENOTES BACKER ROD	OR CAULK RC)PE
	WINDLOAD ANCHOR	DE	ADLOAD ANCHOR
•	WORKING POINT	GL-X GL	ASS TAG
(A101)	DOOR NUMBER	1 ◀ EL	EVATION TAG EVATION NUMBER IEET NUMBER
· -	- DETAIL NUMBER - SHEET NUMBER	1 RE	VISION NUMBER
A.F.F. = A B.O.H. = E C = C DIM. = E D.L.O. = E	ACCESS CONTROLLED ABOVE FINISHED FLOOR BOTTOM OF HORIZONTAL CENTER LINE DIMENSION DAYLIGHT OPENING DEAD LOAD (ANCHOR) DOOR OPENING	N.T.S. = N O.D. = C O.F.D. = C REF. = R R.O. = R T.O.F.F.= T	OT IN CONTRACT OT TO SCALE PENING DIMENSION VERALL FRAME DIMENSI EFERENCE OUGH OPENING OP OF FINISHED FLOOR OP OF HORIZONTAL

T.O.S. = TOP OF SLAB

T.O.STL= TOP OF STEEL

V.I.F. = VERIFY IN FIELD

W.P. = WORKING POINT

W.L. = WIND LOAD (ANCHOR)

U.N.O. = UNLESS NOTED OTHERWISE

EL. = ELEVATION

F.S. = FRAME SIZE

F.F. = FINISHED FLOOR

G.C. = GENERAL CONTRACTOR

M.O. = MASONRY OPENING

M.L. = MULLION LENGTH

	ARANTEED DI	MENIS	SION SIGN-OFF	
(IF APPLICABLE		VILI 10		
NAME	(PRINT):			
SIGNA	ΓURE:			
DOOLT				
POSIT	OIN.			
DATE:				
DATE:	APPROVED AS SHOWN	0	RESUBMIT FOR RECORD	
DATE:			RESUBMIT FOR RECORD REJECTED - RESUBMIT FOR APPR	ROV

GENERAL NOTES

- 1. THESE DRAWINGS HAVE BEEN PREPARED IN ACCORDANCE WITH EDWARDS GLASS COMPANY'S QUOTATION OR PER AN ACCEPTED CHANGE ORDER AND OTHER APPLICABLE CONTRACT DOCUMENTS.
- 2. EDWARDS GLASS COMPNAY WILL NOT ASSUME RESPONSIBILITY FOR ERRORS RESULTING FROM THE USE OF THESE DRAWINGS BY OTHER TRADES.
- 3. THESE DRAWINGS REPRESENT EDWARDS GLASS COMPANY'S INTERPRETATION OF THE APPLICATION OF PRODUCTS TO THIS PROJECT IN FUNCTIONAL COMPLIANCE WITH THE ARCHITECTS DRAWINGS AND SPECIFICATIONS. IT IS IMPORTANT THAT THIS INTERPRETATION BE REVIEWED DIMENSIONALLY AND FUNCTIONALLY WITH RESPECT TO ACTUAL ARCHITECTURAL INTENT, INTERFACING CONDITIONS, MATERIALS, AND JOB SITE CONDITIONS.
- 4. ALL DIMENSIONS SHALL BE FIELD VERIFIED AND/OR GUARANTEED BY AN APPROVING PARTY IN WRITING PRIOR TO OUR FABRICATION RELEASE.
- 5. PROJECT MATERIALS MUST BE PROTECTED IMMEDIATELY FROM STAINING BY WET CARDBOARD PAPER AND FROM THE ACTION OF HARSH ALKALIS AND SAND IN CONCRETE, STUCCO, MORTAR OR PLASTER. THE SETTING OF THE PROJECT MATERIALS REQUIRES THE GENERAL CONTRACTOR AND/OR GLAZING CONTRACTOR TO CLOSELY SUPERVISE OTHER TRADES SO AS TO PREVENT MARRING OR DISCOLORATION FROM ANY CAUSE.
- 6. ALL GASKET JOINTS, BUTT JOINTS, LAP JOINTS, HEEL BEADS, TOE BEADS, AND CAP BEADS SHOULD BE SEALED WATERTIGHT FOLLOWING SEALANT MANUFACTURER RECOMMENDATIONS AS TO SIZE, METHOD OF APPLICATION, AND COMPATIBILITY WITH ADJOINING MATERIAL WHERE APPLICABLE.
- 7. ALL GLASS, METALS, AND MATERIALS NOTED TO BE FURNISHED AND INSTALLED BY EDWARDS GLASS COMPANY UNLESS OTHERWISE INDICATED. ALL GLASS AND FINISHED MATERIAL MUST BE PROTECTED DURING WELDING OPERATIONS, FIREPROOFING OR ANY OTHER PROCESS THAT MAY BE HARMFUL TO THE APPEARANCE OR PERFORMANCE OF THE PROJECT MATERIALS.
- 8. THE ROUGH OPENINGS PROVIDED MUST BE SQUARE AND WITHIN SPECIFIED BUILDING TOLERANCES.
- 9. PERIMETER SUBSTRATE MUST BE CAPABLE OF WITHSTANDING REACTION FORCES IMPOSED BY WIND AND/OR DEAD LOAD. EDWARDS GLASS COMPANY WILL NOT BE LIABLE FOR INSUFFICIENT SUBSTRATE AND/OR ANCHORING WHICH DEVIATES FROM THAT SHOWN.
- 10. ELECTRICAL SERVICE AND ALL WIRING TO BE SUPPLIED BY THE ELECTRICAL CONTRACTOR WHERE APPLICABLE.
- 11. ALL WRITTEN DIMENSIONS SHALL TAKE PRECEDENCE OVER SCALED DIMENSIONS.

MA	MATERIALS AVAILABLE WHEN DRAWN				
YES	NO				
•	0	ARCHITECTURAL DRAWINGS	PERMIT/BID 06/10/2014		
0	•	STRUCTURAL DRAWINGS			
0	•	ADDENDUMS			
0	•	SPECIFICATIONS			
	-	ALL SPECIFICATION SECTIONS V	VERE AVAILABLE WHEN DRAWN		

SHEET NO.	DESCRIPTION	SHEET NO.	DESCRIPTION
C1.1	COVER SHEET		
A1.1	SCHEDULES		
A2.1	FLOOR PLAN		
A3.1	ELEVATIONS		
A3.2	ELEVATIONS		
A3.3	ELEVATIONS		
A4.1	DETAILS		
A4.2	DETAILS		
A4.3	DETAILS		
A4.4	DETAILS		
A4.5	DETAILS		

Edwards Glass Company

32000 Plymouth Road Livonia, MI 48150

Phone: 734-422-7540
Fax: 734-422-0858
Web: www.edwardsglass.com

The ideas and design concepts expressed herein and the graphically displayed arrangement of their components represented by this drawing have been developed for the exclusive use of the specified project and are the sole property of Edwards Glass Company. Any conveyance or disclosure of the ideas or design concepts or use of any graphically displayed arrangements of their components shall be at the discretion of and only the expressed written consent of Edwards Glass Company. Any misrepresentation of our drawing is at the sole risk of a contractor viewing this drawing. Edwards Glass Company is not responsible for other trades constructing from

Engineering Stamp (if applicable)

Project

Hutzel Building Development

301 South Main Street Ann Arbor, MI 48104

Architec

O | X Studio

308 South State Street #30 Ann Arbor, MI 48104 Phone: 734.929.9000 Fax:: 724.929.9001

Contractor

Kafaei Building Group, LLC

8132 Creek Bend Drive Ypsilanti, MI 48197 Phone: 734.660.2266

evisions	
	_

Checked By

JL

Date

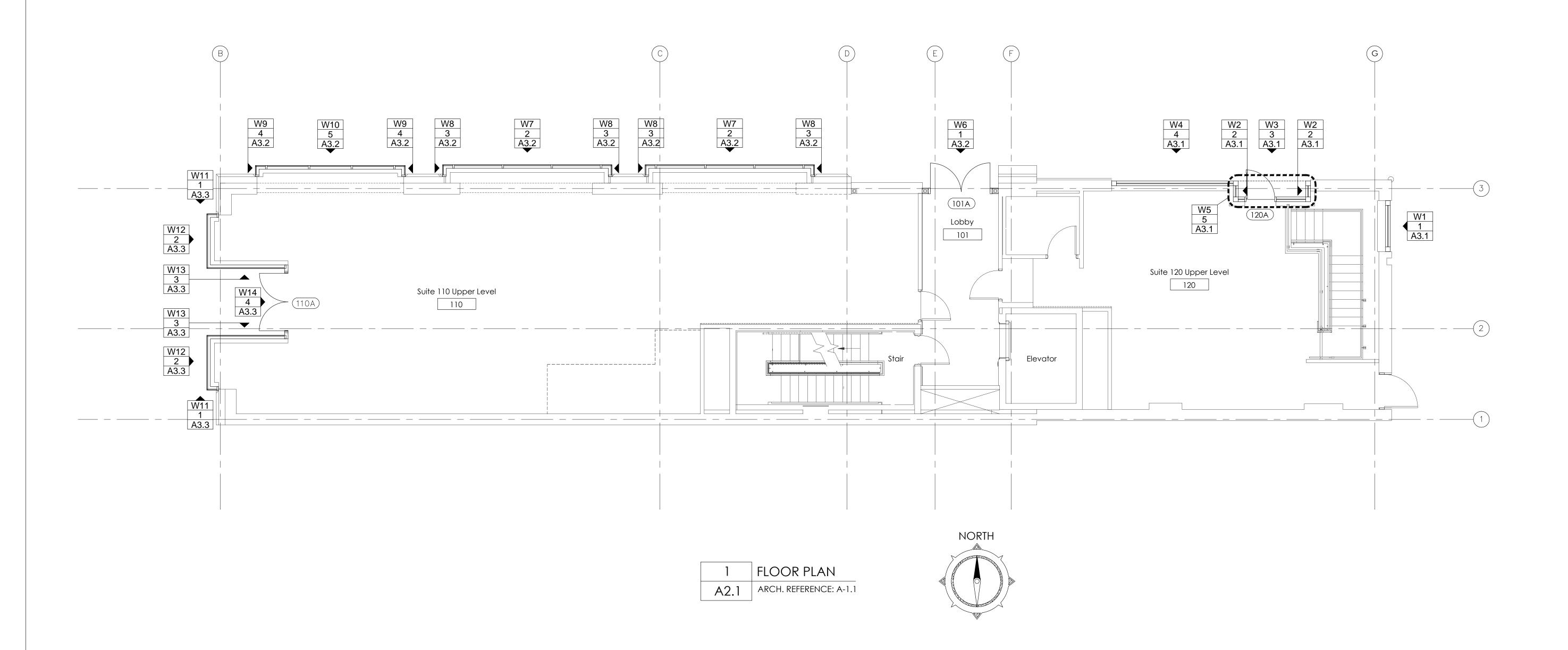
August 28, 2014

N/A
Project No.
14JL046

Drawn By

Sheet Cover Sheet

 ~ 1



Edwards Glass Company

32000 Plymouth Road Livonia, MI 48150

Phone: 734-422-7540 Fax: 734-422-0858 Web: www.edwardsglass.com

The ideas and design concepts expressed herein and the graphically displayed arrangement of their components represented by this drawing have been developed for the exclusive use of the specified project and are the sole property of Edwards Glass Company. Any conveyance or disclosure of the ideas or design concepts or use of any graphically displayed arrangements of their components shall be at the discretion of and only the expressed written consent of Edwards Glass Company. Any misrepresentation of our drawing is at the sole risk of a contractor viewing this drawing. Edwards Glass Company is not responsible for other trades constructing from this print

Engineering Stamp (if applicable)

Pro

Hutzel Building Development

301 South Main Street Ann Arbor, MI 48104

Archite

O | X Studio

308 South State Street #30 Ann Arbor, MI 48104 Phone: 734.929.9000 Fax:: 724.929.9001

Contractor

Kafaei Building Group, LLC

8132 Creek Bend Drive Ypsilanti, MI 48197 Phone: 734.660.2266

Revisions

Drawn By

Checked By

August 28, 2014

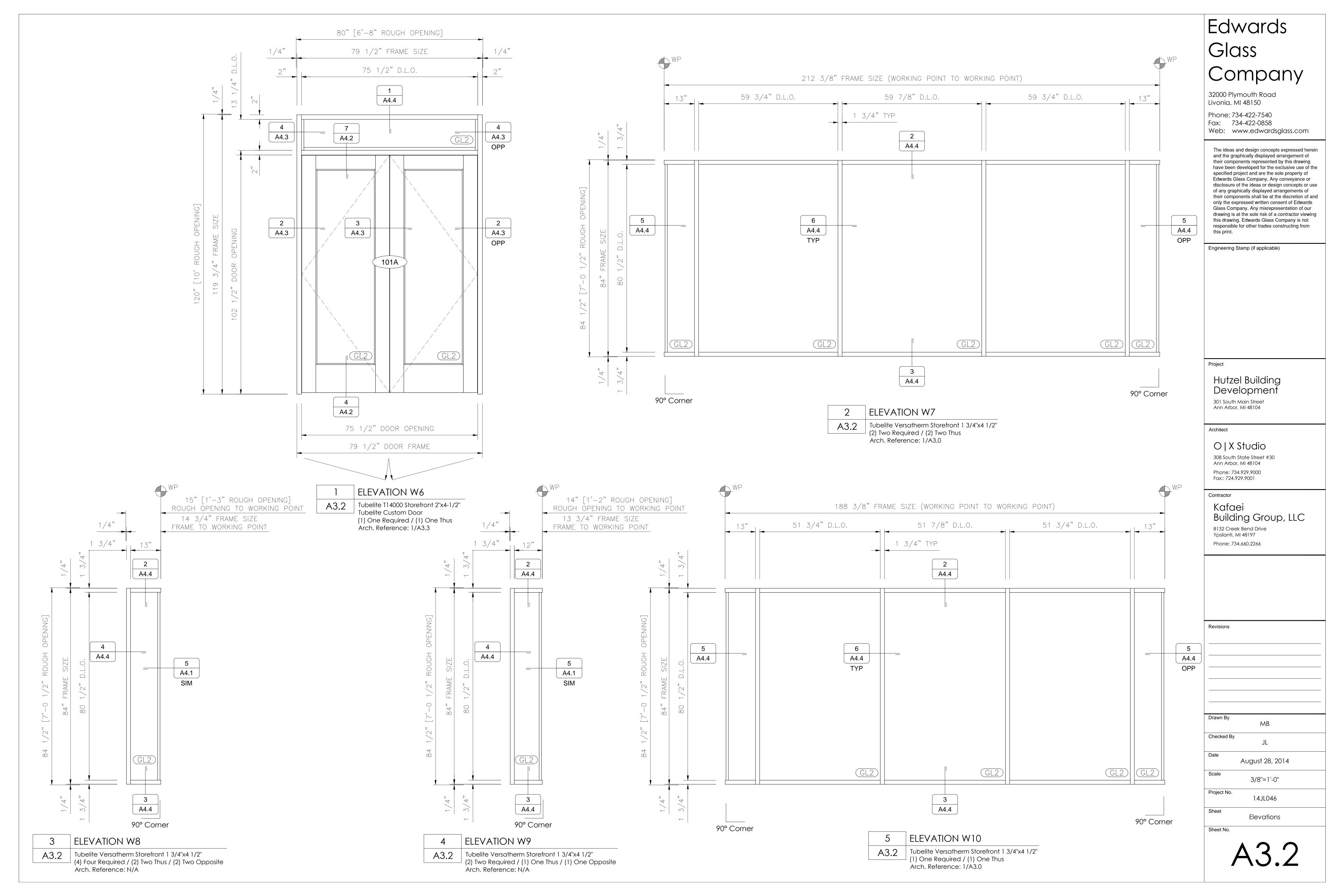
Project No. 14JL046

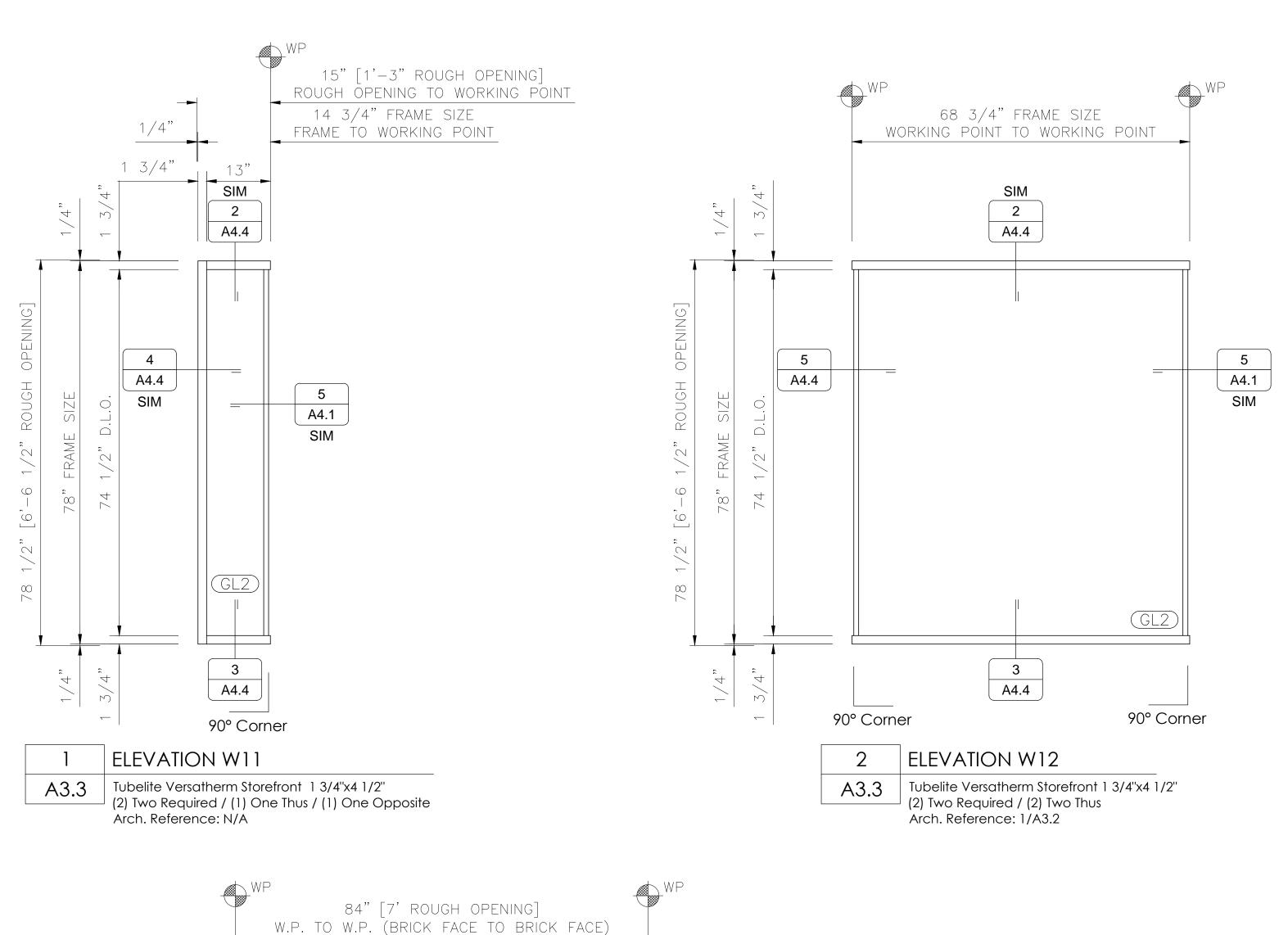
Floor Plan

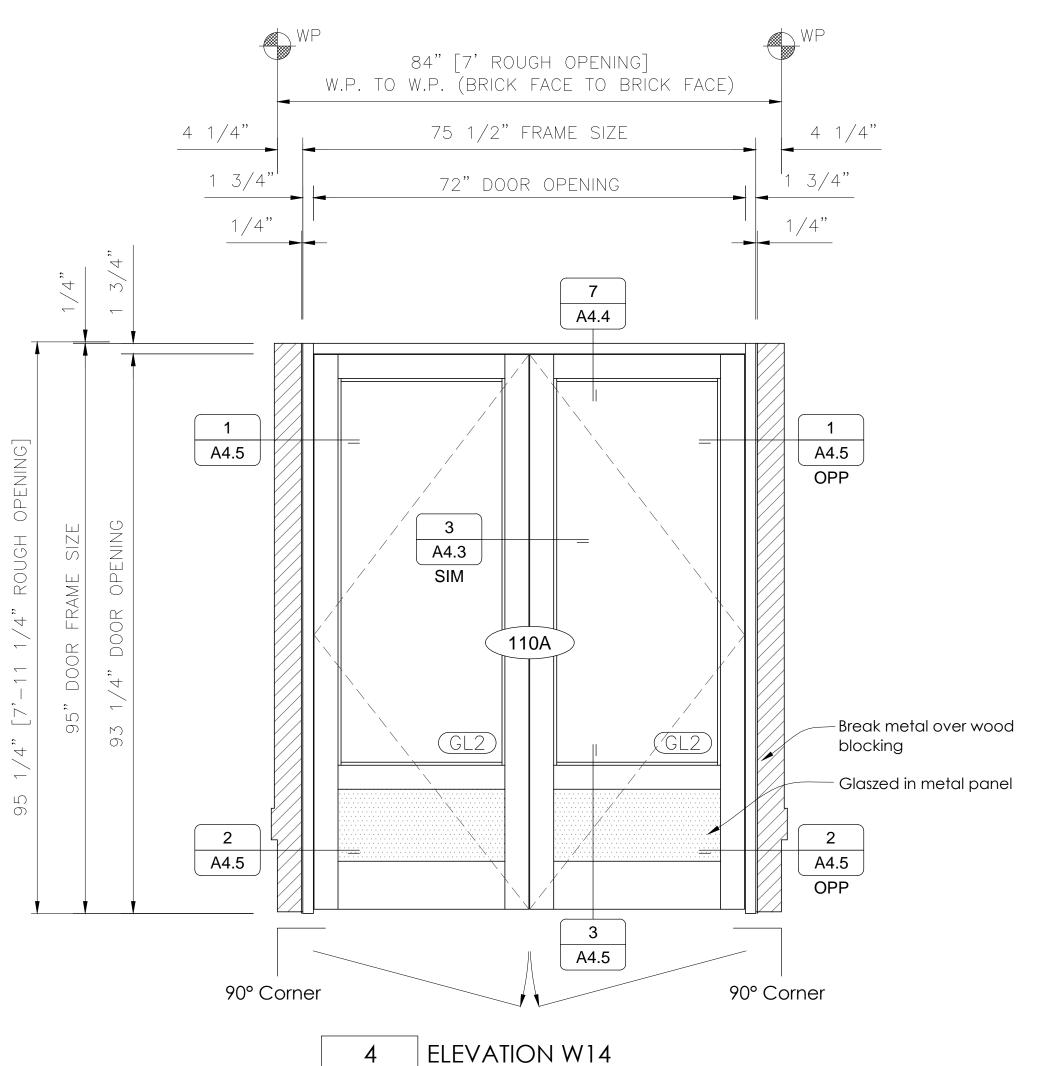
eet No.

A2.1

3/16"=1'-0"



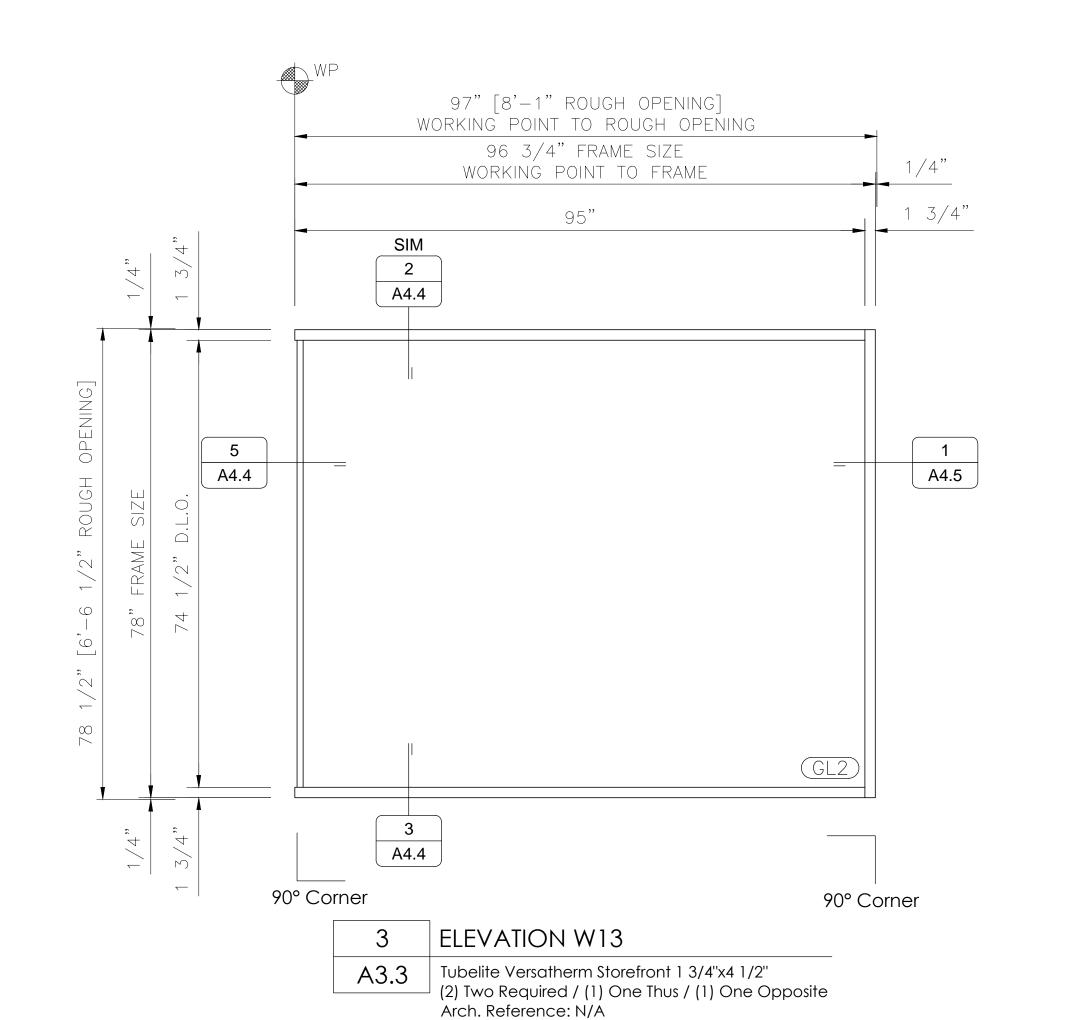




A3.3 Tubelite Versatherm Storefront 2"x4-1/2" Tubelite Medium Stile Door

Arch. Reference: 1/A3.2

(1) One Required / (1) One Thus



Edwards
Glass
Company

32000 Plymouth Road Livonia, MI 48150 Phone: 734-422-7540

Fax: 734-422-0858 Web: www.edwardsglass.com

The ideas and design concepts expressed herein and the graphically displayed arrangement of their components represented by this drawing have been developed for the exclusive use of the specified project and are the sole property of Edwards Glass Company. Any conveyance or disclosure of the ideas or design concepts or use of any graphically displayed arrangements of their components shall be at the discretion of and only the expressed written consent of Edwards Glass Company. Any misrepresentation of our drawing is at the sole risk of a contractor viewing this drawing. Edwards Glass Company is not responsible for other trades constructing from

Engineering Stamp (if applicable)

Projec

Hutzel Building Development

301 South Main Street Ann Arbor, MI 48104

Architect

O | X Studio

308 South State Street #30
Ann Arbor, MI 48104

Phone: 734.929.9000
Fax:: 724.929.9001

Contractor

Kafaei Building Group, LLC

8132 Creek Bend Drive Ypsilanti, MI 48197 Phone: 734.660.2266

Revisions

Drawn By

Checked By

JL ______ Date

August 28, 2014
Scale

3/8"=1'-0"
Project No.
14JL046

Elevations

Sheet No.

A3.3

