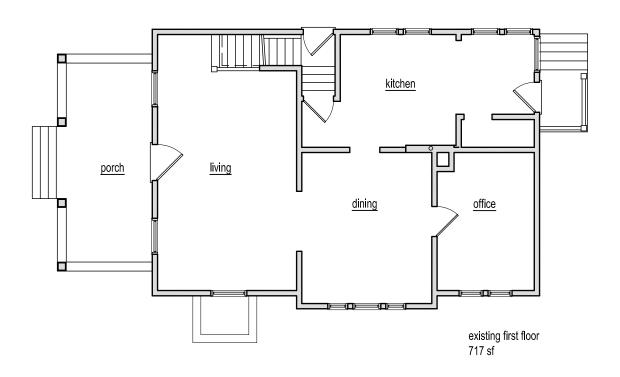
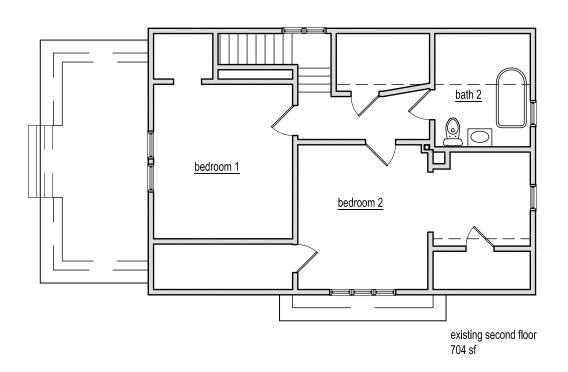
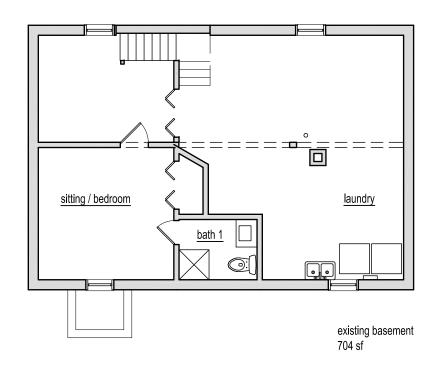


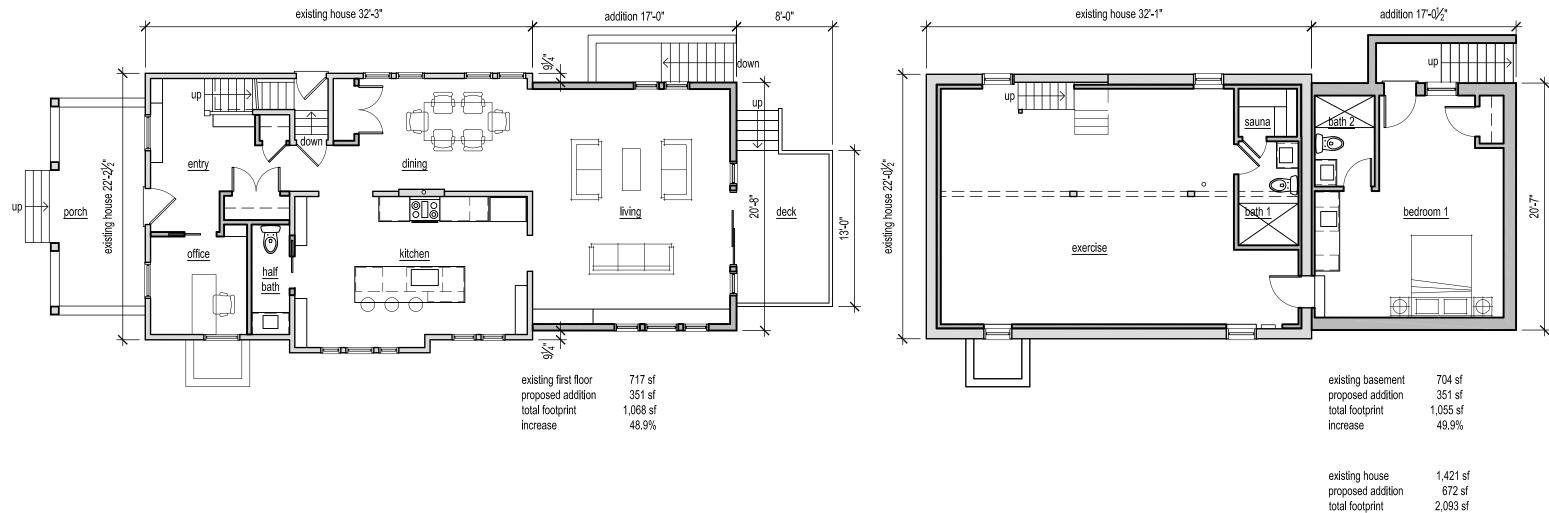
W WASHINGTON STREET

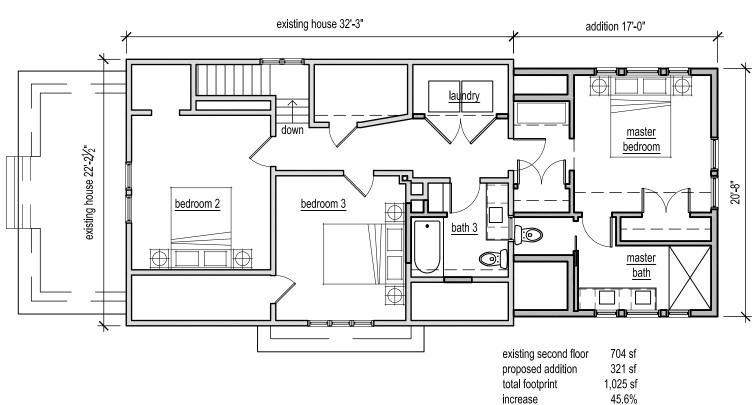






FLOOR PLANS - EXISTING 1/8" = 1'-0" Sep 23'22





47.3%

increase

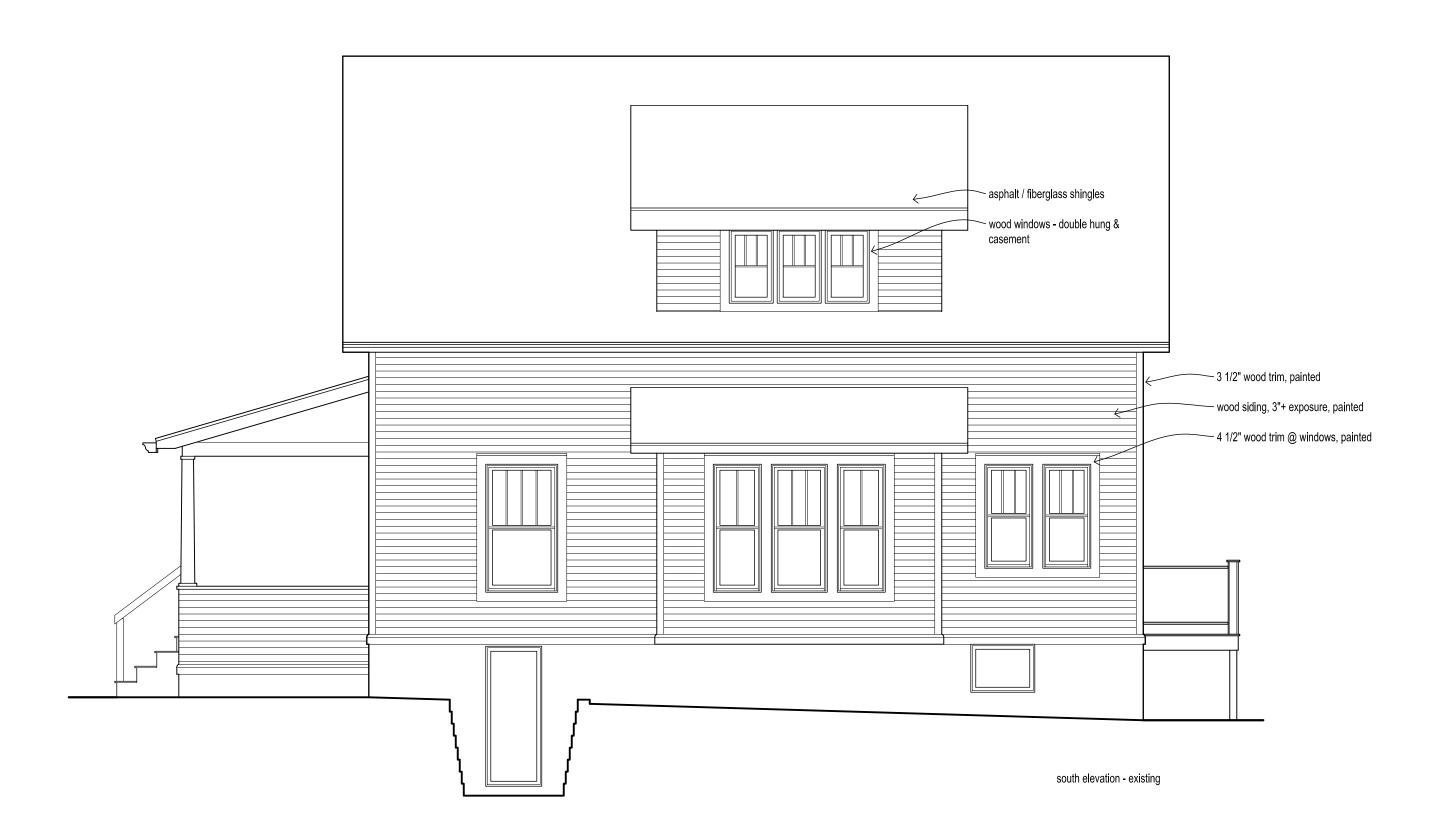
FLOOR PLANS - PROPOSED 1/8" = 1'-0" Sep 23'22



north elevation - existing



east elevation - existing



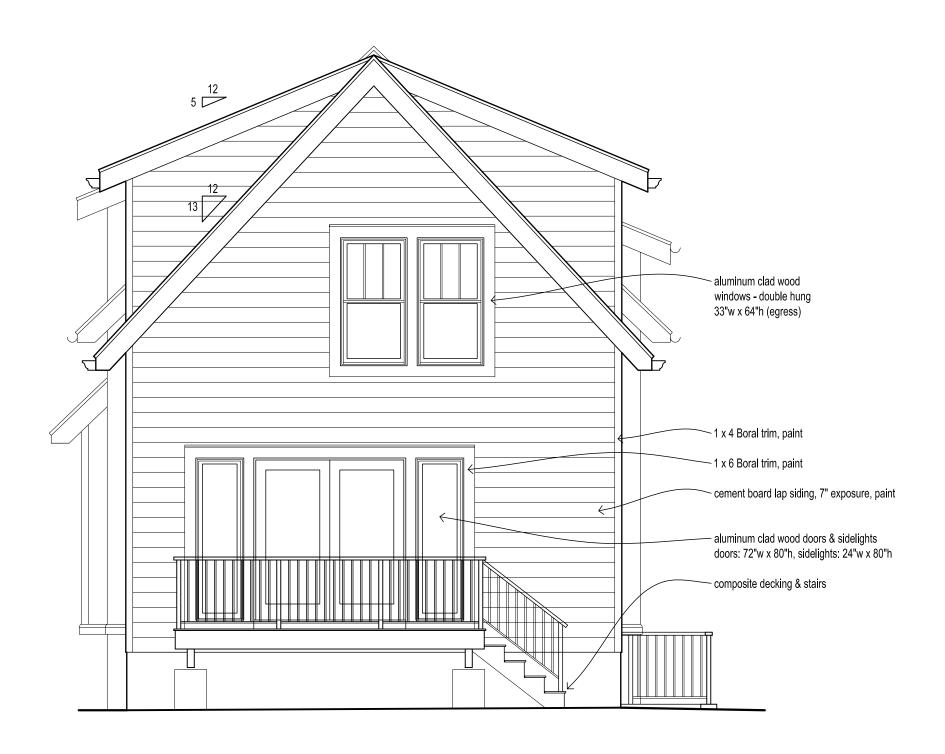
E L E V A T I O N S - E X I S T I N G 1/4" = 1'-0" Sep 23'22



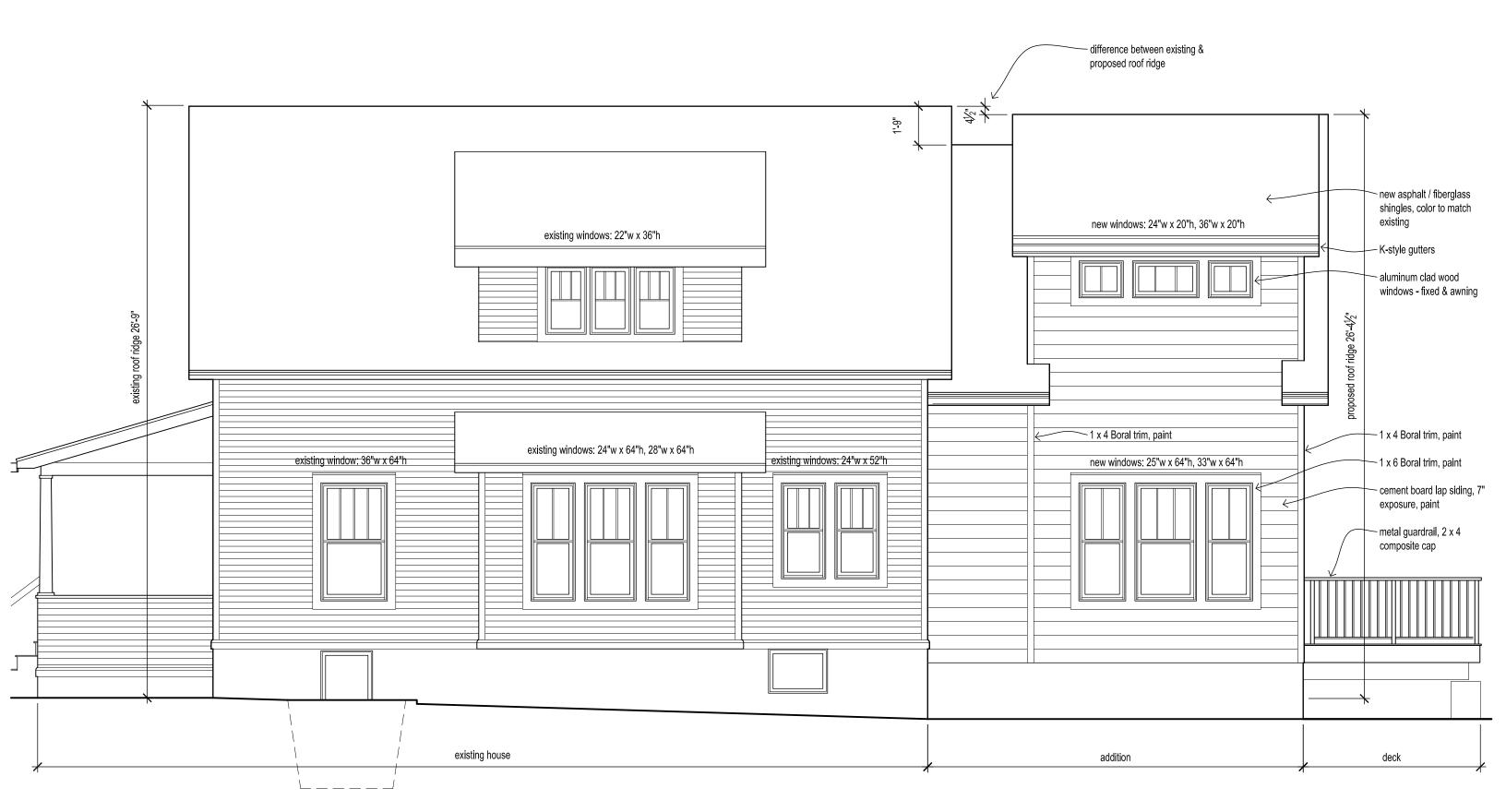
west elevation - existing



ELEVATIONS - PROPOSED 1/4" = 1'-0" Sep 23 '22



east elevation - proposed



south elevation - proposed

Straszewski Residence LEWIS GREENSPOON ARCHITECTS

ELEVATIONS - PROPOSED 1/4" = 1'-0" Sep 23'22



west elevation - proposed

Straszewski Residence, 121 Crest Avenue



West elevation



South-west corner



North elevation



North-east corner



East elevation



Southwest corner – garage



West elevation – garage





View towards garage

View towards garage from Crest

Siding	Trim		Soffit	HardieWrap [®]		Finishing Touches	
HardiePlank® Lap Siding			HardiePanel® Vertical Siding		HardieShingle® Siding		



SMOOTH

Countrylane Red

Thickness 5/16 in. 12 ft. planks Length
 Width
 5.25 in.
 6.25 in.
 7.25 in.
 8.25 in.
 9.25 in.*
 12 in.**

 Exposure
 4 in.
 5 in.
 6 in.
 7 in.
 8 in.
 10.75 in.

 ColorPlus Pcs./Pallet
 324
 280
 252
 210

 Prime Pcs./Pallet
 360
 308
 252
 230
 190
 152

 Pcs./Sq.
 25.0
 20.0
 16.7
 14.3
 12.5
 9.3

Available Colors



View all HardiePlank Lap Siding Products

^{*9.25} in. only available primed. **12 in. only available primed and in select areas.



ABOUT JAMES HARDIE

PRODUCTS

COLOR



VENTED CEDARMILL°

Cobble Stone

HIICKHESS	1/4 111.				
Length	12 ft.	12 ft.	8 ft.		
Width	12 in.	16 in.	24 in.		
ColorPlus Pcs./Pallet	216	156	108		
Prime Pcs./Pallet	200	150	100		

Available Colors



View all HardieSoffit Products



ABOUT JAMES HARDIE

PRODUCTS

COLOR





Introducing a vast collection of home interior and exterior products that express home design in every way imaginable.



TRIM

The Freedom To Create Your Custom Look

TruExterior offers you the versatility to create virtually any custom look that you want for your homes. With the ability to cut, miter and route TruExterior Trim, you can shape your perfect profile and know your trim will outlast traditional wood.

 Better workability compared to wood, fiber cement or engineered wood trim

- Installs with standard woodworking tools and methods
- No edge sealing of cuts required
- Pre-primed and ready to paint any color
- Available in 16' lengths

Request Sample

Sample Request Form

Technical Data

TruExterior Trim – Product Data Sheet

Product Certifications

SCS Global Services – Minimum 70% Recycled
Content













View Idea Gallery

5/8 Trim Sizes		1X Trim Sizes		5/4 Tr	5/4 Trim Sizes		2X Trim Sizes	
Nominal	Actual	Nominal	Actual	Nominal	Actual	Nominal	Actual	
						2 x 2	1-1/2" x 1-1/2"	
		1 x 3	3/4" x 2-1/2"	5/4 x 3	1" x 2-1/2"			
5/8 x 4	5/8" x 3-1/2"	1 x 4	3/4" x 3-1/2"	5/4 x 4	1" x 3-1/2"	2 x 4	1-1/2" x 3-1/2"	
		1 x 5	3/4" x 4-1/2"	5/4 x 5	1" x 4-1/2"			
5/8 x 6	5/8" x 5-1/2"	1 x 6	3/4" x 5-1/2"	5/4 x 6	1" x 5-1/2"	2 x 6	1-1/2" x 5-1/2"	
5/8 x 8	5/8" x 7-1/4"	1 x 8	3/4" x 7-1/4"	5/4 x 8	1" x 7-1/4"	2 x 8	1-1/2" x 7-1/4"	
5/8 x 10	5/8" x 9-1/4	1 x 10	3/4" x 9-1/4"	5/4 x 10	1" x 9-1/4"	2 x 10	1-1/2" x 9-1/4"	
5/8 x 12	5/8" x 11-1/4"	1 x 12	3/4" x 11-1/4"	5/4 x 12	1" x 11-1/4"	2 x 12	1-1/2" x 11-1/4"	



Home » Windows » Siteline Wood » Casement » Siteline Wood Casement Window

SITELINE WOOD CASEMENT WINDOW



Product Overview

Design Options

Glass Options

Build & Installation

Tech Documents

Built from AuraLast® Wood (Pine) - The Wood That Does Not Rot. Other species include Alder and Douglas Fir. Other options include 22 clad colors, grilles, and ENERGY STAR®.

FEATURES

- Custom Capabilities: size, shape, glass, grille design
- Exterior Clad Color Options: 9 standard colors, 13 optional colors and 7 anodized clad exterior colors
- Exterior Wood Options: Natural or Primed AuraLast Pine
- Interior Wood Species: natural or primed AuraLast pine, douglas fir, alder
- Interior Finishes: 9 standard wood interior finishes

1 of 3 3/22/2016 12:01 PM

- Trim Options: exterior clad and wood trim profiles, interior wood trim profiles
- Glass Options: Low-E 366 and Neat standard with energy efficient, protective, textured, tinted options available
- Hardware Options: 9 window hardware finishes options as well as optional factory installed Window Opening Control Device (WOCD)
- Maintenance Level: moderate
- Project Type: new construction and replacement
- ENERGY STAR® Certified Options: yes
- Sustainable Solutions: AuraLast® Wood (pine) is standard. Two wood-source certification options are available on AuraLast® Wood: Sustainable Forestry Initiative® (SFI) or Forest Stewardship Council™ (FSC®).
- Warranty: 20 year general warranty & lifetime limited warranty against rot and termites

SIZING

```
Elevations - Siteline - Clad Awning - Standard Sizing
```

Elevations - Siteline - Clad Casement - Standard Sizing

Elevations - Siteline - Clad DH - Standard Sizing

Elevations - Siteline - Clad Direct Set - Standard Sizing

Elevations - Siteline - Clad InSwing Patio Door - ADM

Elevations - Siteline - Clad OutSwing Patio Door - Standard Sizing

Elevations - Siteline - Clad Sliding Patio Door - Standard Sizing

Elevations - Siteline - Wood Awning - Standard Sizing

Elevations - Siteline - Wood Casement - Standard Sizing

Elevations - Siteline - Wood Double Hung - Standard Sizing

Elevations - Siteline - Wood InSwing Patio Door - Standard Sizing

Elevations - Siteline - Wood OutSwing Patio Door - Standard Sizing

Elevations - Siteline - Wood Sliding Patio Door - Standard Sizing

Elevations / Sections - Siteline - Clad Awning - ADM

Elevations / Sections - Siteline - Clad Casement - ADM

Elevations / Sections - Siteline - Clad Direct Set - ADM

Elevations / Sections - Siteline - Clad Direct Set - Standard Sizing

Elevations / Sections - Siteline - Clad Double Hung - ADM

Elevations / Sections - Siteline - Wood Awning - ADM

Elevations / Sections - Siteline - Wood Casement - ADM

Elevations / Sections - Siteline - Wood Double Hung - ADM

More Technical Documents

BACK TO TOP

2 of 3 3/22/2016 12:01 PM



Home » Windows » Siteline Wood » Double-Hung » Siteline Wood Double-Hung Window

SITELINE WOOD DOUBLE-HUNG WINDOW



Product Overview

Design Options

Glass Options

Build & Installation

Tech Documents

Built from AuraLast® Wood (Pine) - The Wood That Does Not Rot. Other species include Alder and Douglas Fir. Other options include 22 clad colors, grilles, and ENERGY STAR®.

FEATURES

- Custom Capabilities: size, shape, glass, grille design
- Exterior Clad Color Options: 9 standard colors, 13 optional colors and 7 anodized clad exterior colors
- Exterior Wood Options: Natural or Primed AuraLast Pine

1 of 3 3/22/2016 11:46 AM

- Interior Wood Species: natural or primed AuraLast pine, douglas fir, alder
- Interior Finishes: 9 standard wood interior finishes
- Trim Options: exterior clad and wood trim profiles, interior wood trim profiles
- Glass Options: Low-E 366 and Neat standard with energy efficient, protective, textured, tinted options available
- Hardware Options: 9 window hardware finishes options as well as optional factory installed Window Opening Control Device (WOCD)
- Maintenance Level: moderate
- Project Type: new construction and replacement
- ENERGY STAR® Certified Options: yes
- Sustainable Solutions: AuraLast® Wood (pine) is standard. Two wood-source certification options are available on AuraLast® Wood: Sustainable Forestry Initiative® (SFI) or Forest Stewardship Council™ (FSC®).
- Warranty: 20 year general warranty & lifetime limited warranty against rot and termites

SIZING

Elevations - Siteline - Clad Awning - Standard Sizing

Elevations - Siteline - Clad Casement - Standard Sizing

Elevations - Siteline - Clad DH - Standard Sizing

Elevations - Siteline - Clad Direct Set - Standard Sizing

Elevations - Siteline - Clad InSwing Patio Door - ADM

Elevations - Siteline - Clad OutSwing Patio Door - Standard Sizing

Elevations - Siteline - Clad Sliding Patio Door - Standard Sizing

Elevations - Siteline - Wood Awning - Standard Sizing

Elevations - Siteline - Wood Casement - Standard Sizing

Elevations - Siteline - Wood Double Hung - Standard Sizing

Elevations - Siteline - Wood InSwing Patio Door - Standard Sizing

Elevations - Siteline - Wood OutSwing Patio Door - Standard Sizing

Elevations - Siteline - Wood Sliding Patio Door - Standard Sizing

Elevations / Sections - Siteline - Clad Awning - ADM

Elevations / Sections - Siteline - Clad Casement - ADM

Elevations / Sections - Siteline - Clad Direct Set - ADM

Elevations / Sections - Siteline - Clad Direct Set - Standard Sizing

Elevations / Sections - Siteline - Clad Double Hung - ADM

Elevations / Sections - Siteline - Wood Awning - ADM

Elevations / Sections - Siteline - Wood Casement - ADM

Elevations / Sections - Siteline - Wood Double Hung - ADM

2 of 3 3/22/2016 11:46 AM