ANN ARBOR HISTORIC DISTRICT COMMISSION

Staff Report

ADDRESS: 524 S First Street, Application Number HDC22-023

DISTRICT: Old West Side Historic District

REPORT DATE: March 10, 2022

REPORT PREPARED BY: Jill Thacher, Historic Preservation Coordinator

REVIEW COMMITTEE DATE: March 7, 2022

OWNER APPLICANT

Name: Ted Ramsay Same

Marcia Polenberg-Ramsay

Address: 524 S First Street

Ann Arbor, MI 48103

Phone: (734) 330-1831

BACKGROUND: This two-story gable-fronter features gable corner returns, wood lap siding with shingles in the front gable, wood corner board trim, a cut stone foundation, one-over-one windows, and a brick half-width wrap-around front porch with a pedimented gable, half-height round columns, and brick wing-walls along the wood front stairs. It first appears in city directories in 1904 as the home of George and Matilda Beuerle.

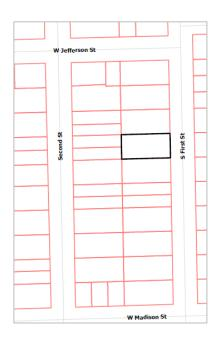
LOCATION: The house is located on the west side of South First Street, south of West Jefferson and north of West Madison Streets.

APPLICATION: The applicant seeks HDC approval to construct a 195 square foot addition and a 15' by approximately 12' wood deck on the rear of the home.

APPLICABLE REGULATIONS:

From the Secretary of the Interior's Standards for Rehabilitation:

- (1) A property will be used as it was historically or be given a new use that requires minimal change to its distinctive materials, features, spaces, and spatial relationships.
- (2) The historic character of a property will be retained and preserved. The removal of distinctive materials or alteration of features, spaces, and spatial relationships that characterize a property will be avoided.



- (5) Distinctive features, finishes, and construction techniques or examples of craftsmanship that characterize a property shall be preserved.
- (9) New additions, exterior alterations, or related new construction shall not destroy historic materials that characterize the property. The new work shall be differentiated from the old and shall be compatible with the massing, size, scale, and architectural features to protect the historic integrity of the property and its environment.
- (10) New additions and adjacent or related new construction shall be undertaken in such a manner that if removed in the future, the essential form and integrity of the historic property and its environment would be unimpaired.

From the Secretary of the Interior's Guidelines for Rehabilitating Historic Buildings (other SOI Guidelines may also apply):

Additions

<u>Recommended</u>: Constructing a new addition so that there is the least possible loss of historic materials and so that character-defining features are not obscured, damaged, or destroyed.

Considering the attached exterior addition both in terms of the new use and the appearance of other buildings in the historic district or neighborhood. Design for the new work may be contemporary or may reference design motifs from the historic building.

Locating the attached exterior addition at the rear or on an inconspicuous side of a historic building; and limiting its size and scale in relationship to the historic building.

Designing new additions in a manner that makes clear what is historic and what is new.

Not Recommended: Attaching a new addition so that the character-defining features of the historic building are obscured, damaged, or destroyed.

Designing a new addition so that its size and scale in relation to the historic building are out of proportion, thus diminishing the historic character.

Building Site

<u>Recommended</u>: Identifying, retaining, and preserving buildings and their features as well as features of the site that are important in defining its overall historic character.

<u>Not Recommended</u>: Removing or radically changing buildings and their features or site features which are important in defining the overall historic character of the property so that, as a result, the character is diminished.

From the Ann Arbor Historic District Design Guidelines (other guidelines may apply):

Guidelines for All Additions

<u>Appropriate:</u> Placing a new addition on a non-character-defining or inconspicuous elevation and limiting the size and scale in relationship to the historic property.

Placing new walls in a different plane from the historic structure in a subordinate position to the historic fabric.

Designing a new addition in a manner that makes clear what is historic and what is new.

Limiting the size and scale of the addition in relationship to the historic building so that it does not diminish or visually overpower the building or the district. The addition's footprint should exceed neither half of the original building's footprint nor half of the original building's total floor area.

Not Appropriate: Designing an addition that overpowers or dramatically alters the original building through size or height.

STAFF FINDINGS

- 1. This two-story house and its 1 ½ story rear wing were built during the period of significance, per Sanborn maps. The single-story that wraps around the northwest corner of the house in two segments is more recent and counts toward the post-1944 floor area and footprint. The pre-1945 footprint was 600 sf, and the 1960s and proposed additions add 273 sf, for a total footprint increase of 45.5%. The area of the second floor is not indicated, but assuming it matches the first floor, the pre-1945 floor area would be 1200 sf and the additions add 273 sf, for a total increase of 22.8%.
- 2. The one-story addition proposed would expand the existing kitchen. It is designed to mimic the design, trim and roof pitch of the front porch, and the foundation is inset 2' 1 ½" from the original southwest corner of the two-story house block. On the west (rear) elevation the addition is set out slightly from the single-story modern addition. Three one-over-one windows from the period of significance would be lost to the proposed addition, though one opening would remain on the interior.
- 3. Windows on the proposed addition are Pella wood casements clad in aluminum. They are proportioned to be complimentary in size and shape to the historic windows, while distinguished by style and material. The new door is also a Pella full-lite aluminum clad wood. Cladding on the addition is wood lap to match the existing house, with shingle gable trim to match the front gable. A wood deck with a traditional guardrail design is located behind the addition, with steps on its north end next to the house. All of this work is appropriate and is adequately distinguished from the historic house while remaining complimentary.
- 4. Staff believes that the work does not have a detrimental effect on historic materials, features or spaces and that the application should be approved.

POSSIBLE MOTIONS: (Note that the motion below is only a suggestion. The Review Committee, consisting of staff and at least two Commissioners, will meet with the applicant on site and then make a recommendation at the meeting.)

I move that the Commission issue a certificate of appropriateness for the application at 524 South First Street, a contributing property in the Old West Side Historic District, to: construct a 195 square foot addition and a 15' by approximately 12' wood deck on the rear of the home. As proposed, the work is compatible in exterior design, arrangement, materials, and relationship to the building and the surrounding area and meets *The City of Ann Arbor Historic District Design Guidelines* for additions, and *The Secretary of the Interior's Standards for Rehabilitation* and *Guidelines for Rehabilitating Historic Buildings*, in particular standards 1, 2, 5, 9 and 10, and the guidelines for additions and building site.

MOTION WORKSHEET

I move that the Commission issue a Certificate of Appropriateness for the work at <u>524 S First Street</u> in the <u>Old West Side Historic District</u>

_____ Provided the following condition(S) is (ARE) met: 1) STATE CONDITION(s)

The work is generally compatible with the size, scale, massing, and materials and meets the Secretary of the Interior's Standards for Rehabilitation, standard(S) number(S) (circle all that apply): 1, 2, 3, 4, 5, 6, 7, 8, 9, 10

ATTACHMENTS: application, letter, drawings, photos





HISTORIC DISTRICT COMMISSION

PLANNING AND DEVELOPMENT SERVICES

City Hall: 301 E. Huron St. Ann Arbor, MI 48104-6120 Mailing: P.O. Box 8647, Ann Arbor, MI 48107-8647

Phone: 734.794.6265 ext. 42608 Fax: 734.994.8460

jthacher@a2gov.org

HDCM Permit Number BLDG# DATE STAMP

OFFICE USE ONLY

APPLICATION MUST BE FILLED OUT COMPLETELY

		L	100000000000000000000000000000000000000		
PROPERTY LOCATION/O	WNER INFORMATION		WITTON COTTON		
Ted Ransay	and Marcia	Polenberg-Ramsay	Oldw	est Side	
524 Sm.	the First St			ANN ARBOR	
Maine !	34)330-1831	mpolen @ umi	ch. edu	ANN ARBOR @ Umich odu State 29 M1 48103	
same		7 - 0 - 0 - 10 - 10 - 10 - 10 - 10 - 10	CITY	MI 48103	
PROPERTY OWNER'S SIG				Marie Control of the	
SIGN HERE	in Polente of Rangy	Marcia Pole	eres ramsay	DATE 2/10/2022	
APPLICANT INFORMATION		STOP STREET, STORY OF S))	SCHOOL STREET,	
NAME OF APPLICANT OF DIFFER	ENT FROM ABOVE	and the same of	TVO LISTERIO	The second second	
ADDRESS OF APPLICANT				CITY	
STATE	ZPCODE	PHONE / CELL #	FAX No		
		()	()	
EMAIL ADDRESS					
APPLICANT'S SIGNATUR	(if different from Property C	Owner)	AV 1000 TO 100	NAME OF TAXABLE PARTY.	
SIGN HERE		PRINT NAME X		DATE	
BUILDING USE - CHECK		CONTRACTOR OF THE PARTY OF THE	The state of the s	NAME OF TAXABLE PARTY.	
SINGLE FAMILY	D DUPLEX D REN	TAL D MULTIPLE FAMILY C	COMMERCIAL.	D INSTITUTIONAL	
PROPOSED WORK	DATE OF THE PARTY				
Describe in detail each pr	oposed exterior alteration, im	provement and/or repair (use additions	of paper, if necessary).		
Enlargeting kitchen by extending it to most of the current deck. South unel to be					
rebuilt with two windows to replace the current one window. West wall to have a					
door to the new dock plus three windows and a small window above the door					
Two windows will be stationary. Three windows (2 south entil, 1 west wall) will open.					
DESCRIBE CONDITIONS T	HAT JUSTIEV THE PROPOSED	CHANGES - SCHOOL BEE	,, ,	y will open.	
				CONTRACTOR OF THE PARTY OF THE	
our kitchen is	too tiny for two po	eaple to prepare find. A	bre importas	the there is no	
our kitchen is ventilation for	too tiny for two po eurgas stove. Usi	eaple to prepare food. My	bre importas	the there is no	
our kitchen is ventilation for	too tiny for two po eurgas stove. Usi	eaple to prepare find. A	bre importas	the there is no	

H. SCOTT DIELS ■ ARCHITECT

1414 Iroquois Pl. Ann Arbor, Michigan 48104 hscottdiels@att.net

734-649-2787 Cell

11 February 2022

Jill Thacher – Historic District Coordinator City of Ann Arbor, Michigan Planning & Development Services 301 E. Huron Street PO Box 8647 Ann Arbor, Michigan 48107-8647

Dear Jill Thacher:

The attached site plan and this letter includes the information you have requested. The updated site plan now shows dimensions and footprint/floor area takeoffs.

The existing foundation wall is coursed roughly squared running bond granite.

The overall design concept for windows on the south wall was to increase the area of the Kitchen window above the sink. The existing Kitchen window in the removed wall is a 28"x 46"single hung window. This window may not be from 1906 but it is pre 1940s detailing. The new windows are two 29"x 41"casements with stud framing between units. The casement was chosen for easier operation leaning over the sink. These windows are a taller version of the two separated casement windows directly above on the upper level.

The overall massing of the new addition is a mirrored version of the front porch. The roof pitch and cedar shingle gable match the porch The design concept for windows on the west wall was to add more light and create a space for plants. The configuration of the windows is to appear as a glassed in porch. The existing Kitchen window facing west in the removed wall is a 28"x 54"single hung from 1906. The three new windows are 32"x 53 casements. These windows are on the back wall of the house. The assembly of windows is in keeping with the original house as if a porch were enclosed with the individual units similar in size to the rest of the house and the stud framing between window units and the overall trim is similar to the house.

The existing window in the east wall of the enlarged kitchen will have the sash removed and become and interior borrowlite. The frame and trim on the living room side will remain and matching trim will be added to the Kitchen side. This may get glazed with art glass.

The new windows and full lite door are Pella Reserved Traditional wood windows clad. The wood construction makes the sash and frame similar in size to the original windows. These windows are clad in aluminum for low maintenance and to match the painted wood window appearance. The trim and window sills are to match the existing details.

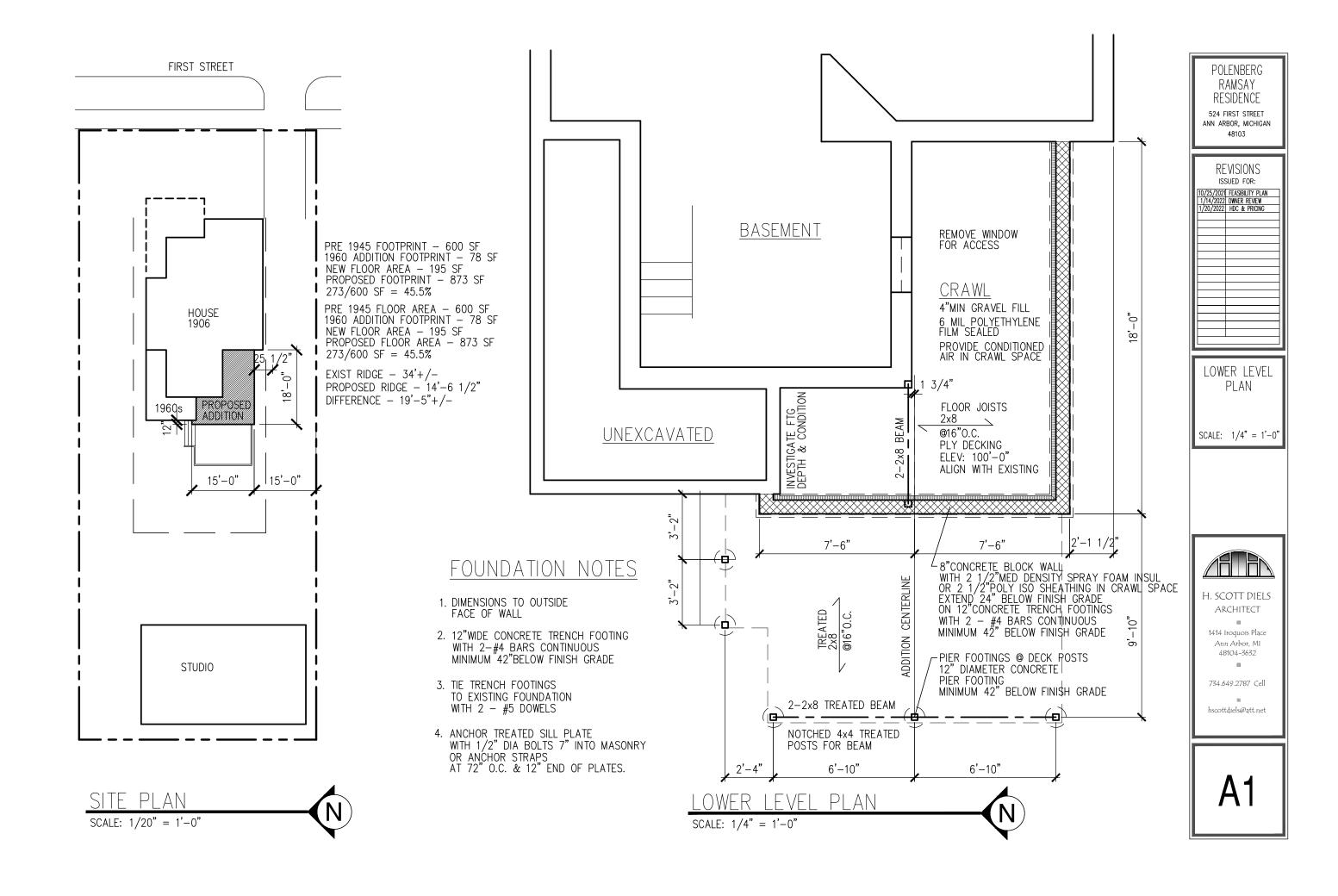
• Page 2 February 18, 2022

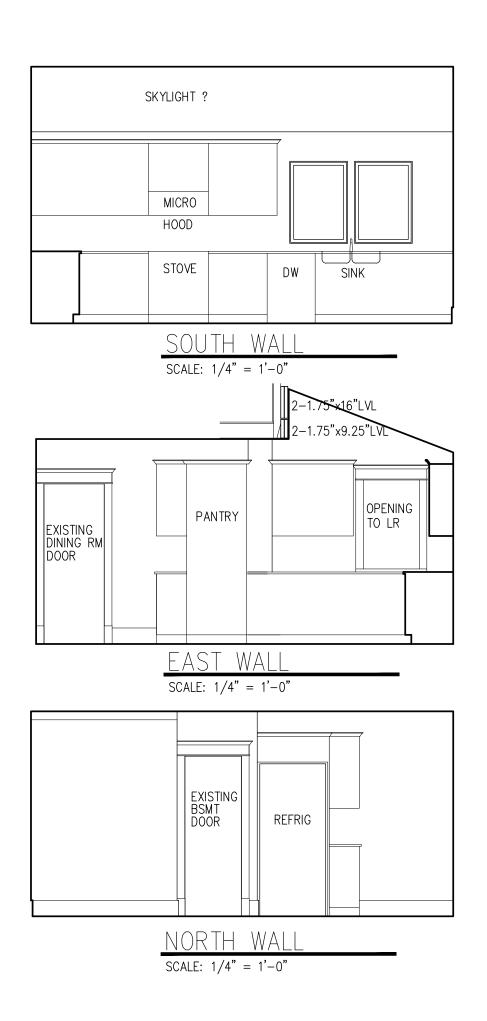
I am not sure how much leeway is given to new window configuration and construction, however I feel these match the Secretary of the Interior Standards with the new work being differentiated from the old and compatible with the historic materials, features, size, scale and proportion.

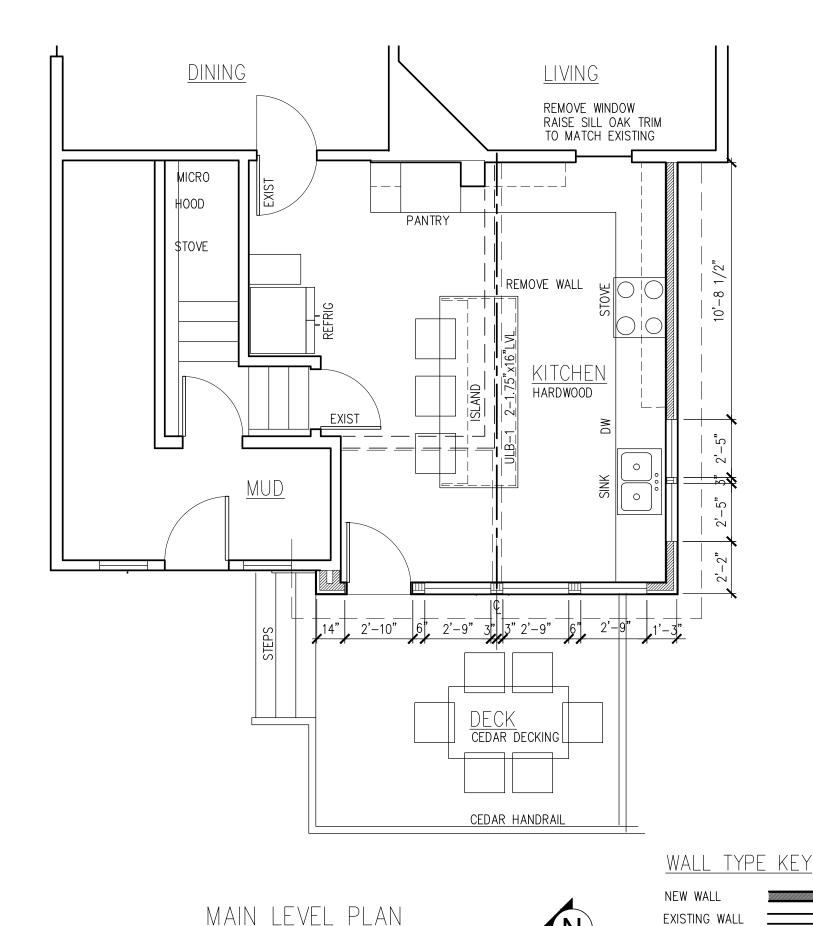
Please call/write if you need any additional information.

Sincerely;

H. Scott Diels, RA, LEED-AP H Scott Diels – Architect PLLC







SCALE: 1/4" = 1'-0"

178 SF ADDITION

POLENBERG

RAMSAY RESIDENCE

524 FIRST STREET

ANN ARBOR, MICHIGAN 48103

REVISIONS

ISSUED FOR:

10/25/2021 FEASIBILITY PLAN 1/14/2022 OWNER REVIEW 1/20/2022 FOR PRICING 2/10/2022 HDC

MAIN LEVEL

PLANS

SCALE: 1/4" = 1'-0"

H. SCOTT DIELS ARCHITECT

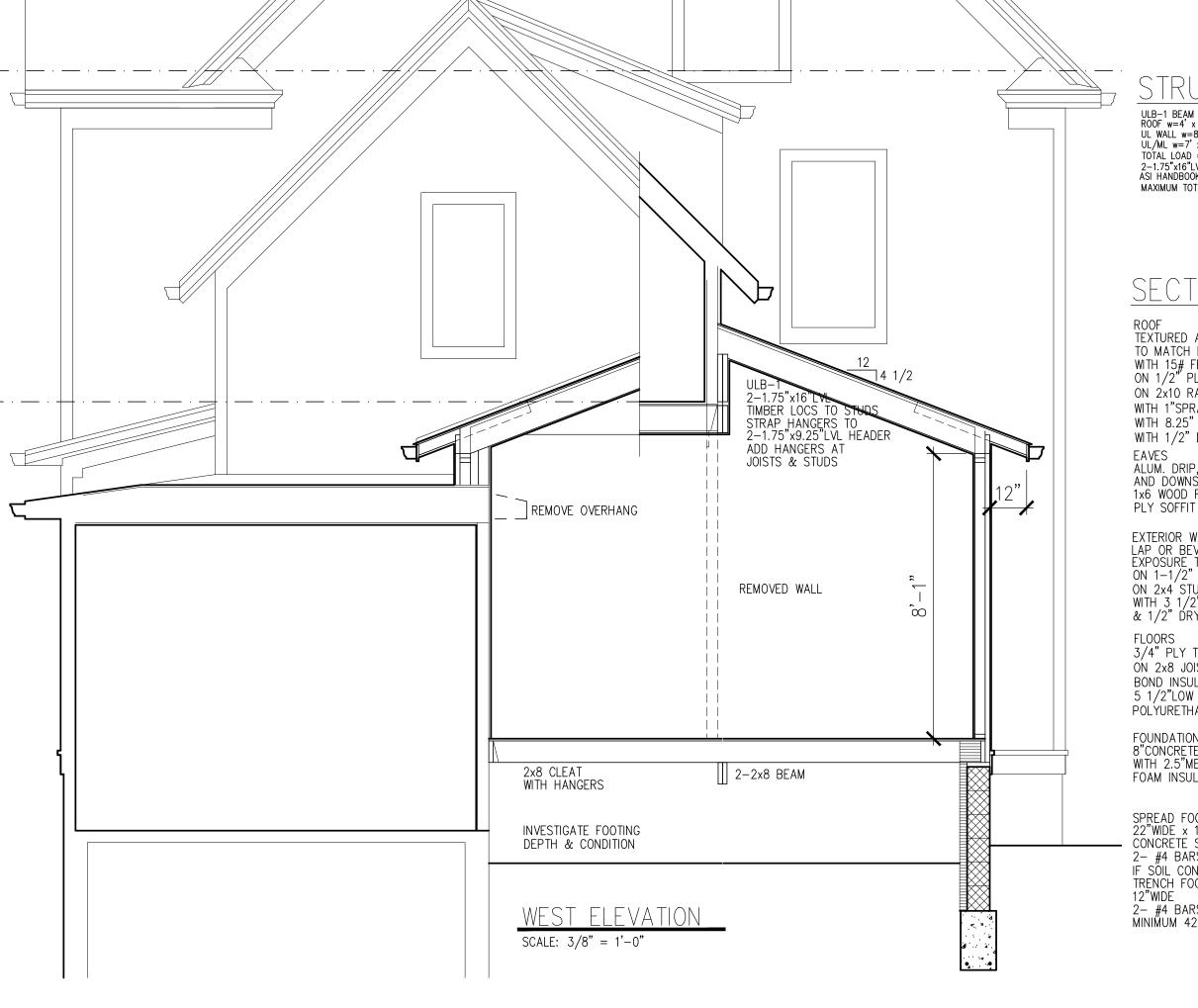
1414 Iroquois Place Ann Arbor, MI

48104-3632

734.649.2787 Cell

hscottdiels@att.net

REMOVED WALL



STRUCTURAL NOTES

ULB-1 BEAM ABOVE KITCHEN

ROOF w=4' x (15 LB/DL + 30 LB/LL)=180 LB/FT

UL WALL w=8' x (10 LB/DL)=80 LB/FT

UL/ML w=7' x (15 LB/DL + 30 LB/LL)=315 LB/FT

TOTAL LOAD = 575 LB/FT
2-1.75"x16"LVL SPAN 17'-6"
ASI HANDBOOK

MAXIMUM TOTAL LOAD @ 18' SPAN=783 LB/FT

SECTION NOTES

ROOF
TEXTURED ASPHALT SHINGLES
TO MATCH EXISTING
WITH 15# FELT & SNOW & ICE SHEILD
ON 1/2" PLY SHEATHING
ON 2x10 RAFTERS @ 16"O.C.
WITH 1"SPRAY FOAM INSULATION
WITH 8.25" DENSE PACK CELLULOSE INSULATION
WITH 1/2" DRYWALL PAINTED
EAVES
ALUM. DRIP, GUTTERS
AND DOWNSPOUTS
1x6 WOOD FASCIA

EXTERIOR WALLS
LAP OR BEVELLED WOOD SIDING
EXPOSURE TO MATCH EXISTING
ON 1-1/2" INSULATED ZIP SHEATHING
ON 2x4 STUDS @ 16"O.C.
WITH 3 1/2" DENSE PACK CELLULOSE INSULATION
& 1/2" DRYWALL PAINTED

FLOORS
3/4" PLY T&G DECKING
ON 2x8 JOISTS @ 16" O.C.
BOND INSULATION
5 1/2"LOW DENSITY
POLYURETHANE FOAM

FOUNDATION WALLS: 8"CONCRETE BLOCK WALL WITH 2.5"MEDIUM DENSITY SPRAY FOAM INSULATION 24"BELOW FINIH GRADE

SPREAD FOOTING
22"WIDE x 10"DEEP
CONCRETE SPREAD FOOTING
2- #4 BARS CONTINUOUS
IF SOIL CONDITIONS ALLOW
TRENCH FOOTING
12"WIDE
2- #4 BARS CONTINUOUS
MINIMUM 42" BELOW FINSH GRADE

POLENBERG RAMSAY RESIDENCE

524 FIRST STREET ANN ARBOR, MICHIGAN 48103

REVISIONS ISSUED FOR:				
10/25/2021 1/14/2022 1/20/2022 2/10/2022	FEASIBILITY PLAN OWNER REVIEW FOR PRICING HDC			

SECTION

SCALE: 3/8" = 1'-0"



H. SCOTT DIELS ARCHITECT

1414 Iroquois Place Ann Arbor, MI 48104-3632

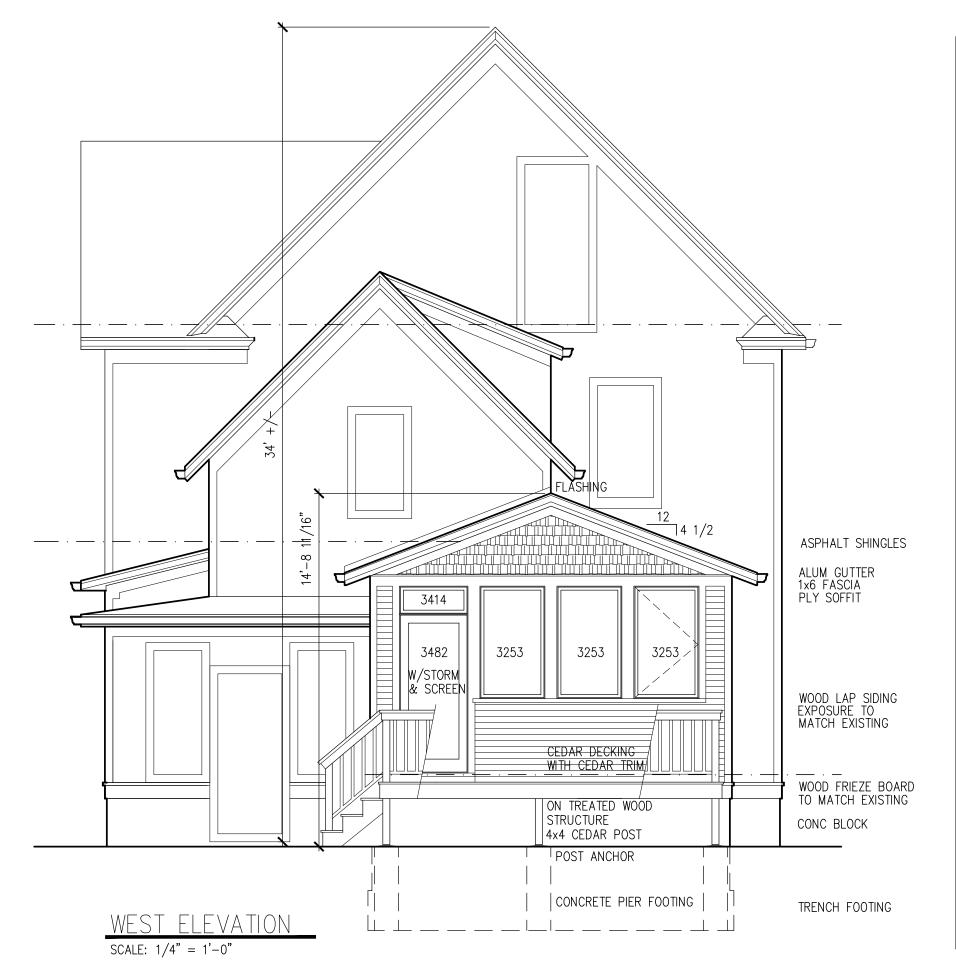
734.649.2787 Cell

hscottdiels@att.net

A3

ELEVATION NOTES

- 1. DIMENSIONS TO OUTSIDE FACE OF MASONRY OR FACE OF SHEATHING OR TOP OF PLATE OR TOP OF DECKING
- 2. PELLA RESERVED TRADITIONAL WINDOWS OPERATION & GRILL PATTERNS AS SHOWN WHITE FINISH WITH PRIMED INTERIOR
- 3. 1x6 FASCIA & PLY SOFFITS PAINTED ALUM DRIP & GUTTER
- 4. WOOD LAP SIDING EXPOSURE TO MATCH EXISTING 1x4 WOOD CORNERS, FREIZES & TRIMS BEVELLED 2x2 SILLS TO MATCH EXISTING
- 5. DECK STRUCTURE CEDAR DECKING WITH CEDAR TRIM ON TREATED WOOD STRUCTURE



POLENBERG RAMSAY RESIDENCE

524 FIRST STREET ANN ARBOR, MICHIGAN 48103

REVISIONS
ISSUED FOR:

10/25/2021 FEASIBILITY PLAN
1/14/2022 OWNER REVIEW
1/20/2022 FOR PRICING
2/10/2022 HDC

WEST ELEVATION

SCALE: 1/4" = 1'-0"



734.649.2787 Cell

hscottdiels@att.net

A4

